LOAD CELLS



Junctionboxes SAUTER CJ P · CJ X











CJ X467

CJ X468

CI P6

CI P4PG

CJ P

Junctionbox for connecting several measuring cells to one evaluation unit



- · Prepared for 4-wire and 6-wire load cells
- Models available for 2, 4, 6 or 8 load cells
- Robust aluminium die-cast housing
- Protection against dust and spray IP65



Junctionbox for connecting several measuring cells to one evaluation unit

STANDARD				
	666	666		
	IP 67	IP 68	1 DAY	
	CJ X467	CJ X468		

- · Prepared for 4-wire and 6-wire load cells
- Models available for 4 load cells

CJ X467:

 Robust stainless steel housing with protection against dust and water splashes IP67

CJ X468:

 Robust aluminium die-cast housing with protection against dust and water splashes IP68

Model

SAUTER CJ P2

CJ P4

CJ P4PG

CJ P6 *

CJ P8 *

Number of connection options

2

4

4

6

8

Number of connection options

SAUTER		
CJ X467	4	
CJ X468	4	

* ONLY WHILE STOCKS LAST!

Tip

Further details and technical data sheet as well as extensive accessories see internet

MEASURING TECHNOLOGY & TEST SERVICE 2023

SAUTER PICTOGRAMS

required



Adjusting program (CAL): For quick setting of the instrument's accuracy. External adjusting weight



Calibration block: Standard for adjusting or correcting the measuring device



Peak hold function: Capturing a peak value within a measuring process

Scan mode: _∕\/~

Continuous capture and display SCAN of measurements



Push and Pull: The measuring device can capture

tension and compression forces



Length measurement:

Captures the geometric dimensions of a test object or the movement during a test process



Focus function:

Increases the measuring accuracy of a device within a defined measuring range



Internal memory:

To save measurements in the device memory



Data interface RS-232:

Bidirectional, for connection of printer and PC



Profibus:

For transmitting data, e.g. between scales, measuring cells, controllers and peripheral devices over long distances. Suitable for safe, fast, fault-tolerant data transmission. Less susceptible to magnetic interference.



Profinet:

Enables efficient data exchange between decentralised peripheral devices (balances, measuring cells, measuring instruments etc.) and a control unit (controller). Especially advantageous when exchanging complex measured values, device, diagnostic and process information. Savings potential through shorter commissioning times and device integration possible



Data interface USB:

To connect the measuring instrument to a printer, PC or other peripheral devices



Bluetooth* data interface:

To transfer data from the balance/ measuring instrument to a printer, PC or other peripherals

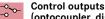


WLAN data interface:

To transfer data from the balance/ measuring instrument to a printer, PC or other peripherals





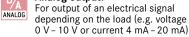


(optocoupler, digital I/O): SWITCH To connect relays, signal lamps, valves, etc.



Analogue interface: To connect a suitable peripheral device for analogue processing of the measurements

Analog output:



Statistics: how

Using the saved values, the device STATISTIC calculates statistical data, such as average value, standard deviation etc.



PC Software: To transfer the measurement data from the device to a PC

Printer: 님

A printer can be connected to the device to print out the measurement data



Network interface: For connecting the scale/measuring LAN instrument to an Ethernet network



KERN Communication Protocol (KCP): It is a standardized interface command

set for KERN balances and other instruments, which allows retrieving and controlling all relevant parameters and functions of the device. KERN devices featuring KCP are thus easily integrated with computers, industrial controllers and other digital systems



GLP/ISO record keeping:

Of measurement data with date, time and serial number. Only with SAUTER printers



Measuring units:

Weighing units can be switched to e.g. UNIT non-metric. Please refer to website for more details



Measuring with tolerance range (limit-setting function): Upper and lower limiting can be programmed individually. The process

is supported by an audible or visual signal, see the relevant model



*The Bluetooth® word mark and logos are registered trademarks owned by Bluetooth SIG, Inc. and any use of such marks by KERN & SOHN GmbH is under license. Othear trademarks and trade names are those of their respective owners.

Protection against dust and water splashes IPxx:

The type of protection is shown in the pictogram cf. DIN EN 60529:2000-09, IEC 60529:1989+A1:1999+A2:2013

SAUTER GmbH · c/o KERN & SOHN GmbH · Ziegelei 1 · 72336 Balingen · Germany · Tel. +49 7433 9933 - 0 · www.kern-sohn.com · info@kern-sohn.com

ZERO Battery operation: Ready for battery operation. The battery type is specified for each device BATT Rechargeable battery pack: Rechargeable set ACCU

ZERO:

Resets the display to "0"

→0+



_

Plug-in power supply:

230V/50Hz in standard version for EU. On request GB, AUS or USA version available



230 V More standards e.g. GB, AUS or USA on request



Motorised drive: The mechanical movement is carried

out by a electric motor



Motorised drive: The mechanical movement is carried

Fast-Move:

2 The total length of travel can be covered by a single lever movement

out by a synchronous motor (stepper)



Verification possible:

Models with type approval for construction of verifiable systems



DAkkS calibration possible:

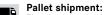
The time required for DAkkS calibration is shown in days in the pictogram

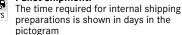


Factory calibration:

The time required for factory calibration is specified in the pictogram

The time required for internal shipping preparations is shown in days in the pictogram





Package shipment: 1 DAY