



the sensor people





Part no.: 68602042 MLC520-S-24-420 Safety sensor set









Figure can vary

# **Contents**

- Technical data
- Dimensioned drawings
- Electrical connection
- · Part number code
- Accessories



### **Technical data**

Basic data			
Series	MLC 520S		
Device type	Set (transmitter and receiver)		
Contains	4x BT-MLC-S-C mounting brackets 4x BT-MLC-S-O mounting brackets		
Application	Hand protection		
Functions			
Functions	Automatic start/restart Contactor monitoring (EDM) Start/restart interlock (RES)		
Obougotoriotic movementore			
Characteristic parameters	4 , IEC/EN 61496		
Type SIL	3 , IEC 61508		
SILCL	3 , IEC/EN 62061		
Performance Level (PL)	e , EN ISO 13849-1		
PFH <sub>D</sub>	2,64E-09 per hour		
Mission time TM			
	20 years , EN ISO 13849-1		
Category	4 , EN ISO 13849		
Protective field data			
Resolution	24 mm		
Protective field height	420 mm		
Operating range	0.2 6 m		
Out and date			
Optical data  Number of beams	22 Piece(s)		
Synchronization	Optical between transmitter and receiver		
Light source	LED , Infrared		
LED light wavelength	850 nm		
Transmitted-signal shape	Pulsed		
LED group	Exempt group in acc. with EN 62471:2008		
EED Group	Exempt group in acc. With Liv 0247 1.2000		
Electrical data			
Protective circuit	Overvoltage protection Short circuit protected		
Performance data			
Supply voltage U <sub>B</sub>	24 V , DC , -20 20 %		



Outputs				
Number of safety-related switching outputs (OSSDs)	2 Piece(s)			
Safety-related switching outputs				
Туре	Safety-related switching output OSSD			
Switching voltage high, min.	18 V			
Switching voltage low, max.	2.5 V			
Switching voltage, typ.	22.5 V			
Voltage type	DC			
Load inductivity	2,000 μΗ			
Load capacity	1 μF			
Residual current, max.	200 mA			
Residual current, typ.	2 mA			
Safety-related switching output 1				
Assignment	Receiver device connection, pin 2			
Switching element	Transistor , PNP			
Safety-related switching output 2				
Assignment	Receiver device connection, pin 4			
Switching element	Transistor , PNP			
ming				
esponse time	9 ms			
_ •				
onnection				
umber of connections	2 Piece(s)			
Connection 1	211000(0)			
Type of connection	Cable with connector			
Function	Transmitter device connection			
Cable length	160 mm			
Sheathing material	PUR			
Thread size				
Material Material	M12			
No. of pins	Plastic 5 -pin			
Connection 2	3 -piii			
Type of connection	Cable with connector			
Function	Cable with connector			
Cable length	Receiver device connection  160 mm			
Sheathing material	PUR			
Thread size				
	M12			
Material	Plastic			
No. of pins	5 -pin			
echanical data				
mension (W x H x L)	15.4 mm x 420 mm x 32.6 mm			
ousing material	Metal , Aluminum			
ens cover material	Plastic / PMMA			
aterial of end caps	Plastic			
	2,150 g			
et weight	2,150 g			



Type of fastening	C-shaped mounting bracket L-shaped mounting bracket O-shaped mounting bracket	
-------------------	---	--

Environmental data	
Ambient temperature, operation	-10 55 °C
Ambient temperature, storage	-30 70 °C
Relative humidity (non-condensing)	15 95 %

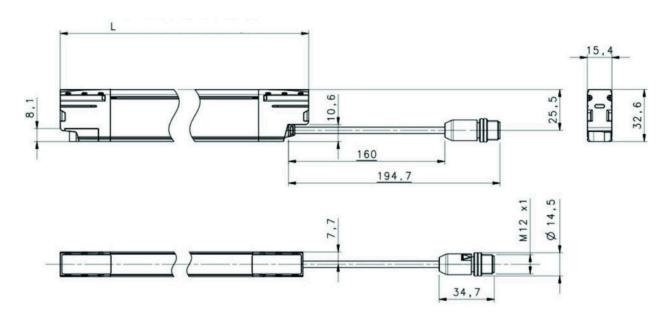
Certifications	
Degree of protection	IP 65
Protection class	III
Certifications	TÜV Süd
Vibration resistance	50 m/s²
Shock resistance	98.1 m/s²
US patents	US 6,418,546 B

Classification	
Customs tariff number	85365019
eCl@ss 8.0	27272704
eCl@ss 9.0	27272704
ETIM 5.0	EC002549
ETIM 6.0	EC002549

### **Dimensioned drawings**

All dimensions in millimeters

#### Dimensions of transmitter and receiver



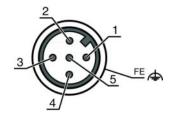
L Length/protective field height



#### **Electrical connection**

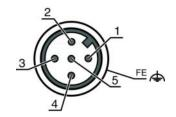
Connection 1	Transmitter	
Type of connection	Cable with connector	
Function	Transmitter device connection	
Cable length	160 mm	
Sheathing material	PUR	
Cable color	Black	
Wire cross section		
Thread size	M12	
Туре	Male	
Material	Plastic	
No. of pins	5 -pin	
Encoding	A-coded	
Connector housing	FE/SHIELD	

Pin	Pin assignment	Conductor color
1	+24 V DC	Brown
2	RESTART SELECTION	White
3	0 V	Blue
4	n.c.	Black
5	RESTART SELECTION	Gray



Connection 2	Receiver		
Type of connection	Cable with connector		
Function	Receiver device connection		
Cable length	160 mm		
Sheathing material	PUR		
Cable color	Black		
Wire cross section			
Thread size	M12		
Туре	Male		
Material	Plastic		
No. of pins	5 -pin		
Encoding	A-coded A-coded		
Connector housing	FE/SHIELD		

Pin	Pin assignment	Conductor color
1	EDM	Brown
2	OSSD1	White
3	0 V	Blue
4	OSSD2	Black
5	EDM FBK/SELECTION	Gray



#### Part number code

Part designation: MLCxxx-ooo-aa-hhhh



MLC	Safety light curtain
xxx	Series: 520: MLC 520S
aa	Resolution: 14: 14 mm 24: 24 mm
hhhh	Protective field height: 150 1200: from 150 mm to 1200 mm
000	Option: S: Slimline version

#### Note

A list with all available device types can be found on the Leuze electronic website at www.leuze.com.

#### **Accessories**

# Connection technology - Connection cables

Part no.	Designation	Article	Description
50133841	KD U-M12-5A- P1-050	Connection cable	Connection 1: Connector, M12, Axial, Female, A-coded, 5 -pin Connection 2: Open end Shielded: No Cable length: 5,000 mm Sheathing material: PUR

# Services

Part no.	Designation	Article	Description
S981050	CS40-I-140	Safety inspection "Safety light barriers"	Details: Checking of a safety light barrier application in accordance with current standards and guidelines. Inclusion of the device and machine data in a database, production of a test log per application.  Conditions: It must be possible to stop the machine, support provided by customer's employees and access to the machine for Leuze employees must be ensured.  Restrictions: Travel costs and accommodation expenses charged separately and according to expenditure.
S981046	CS40-S-140	Start-up support	Details: For safety devices including stopping time measurement and initial inspection. Conditions: Devices and connection cables are already mounted, price not including travel costs and, if applicable, accommodation expenses. Restrictions: Max. 2 h., no mechanical (mounting) and electrical (wiring) work performed, no changes (attachments, wiring, programming) to third-party components in the nearby environment.

#### Note

A list with all available accessories can be found on the Leuze electronic website in the Download tab of the article detailed page.