



Product: RSHS 8Y-RKTS 8Y-922

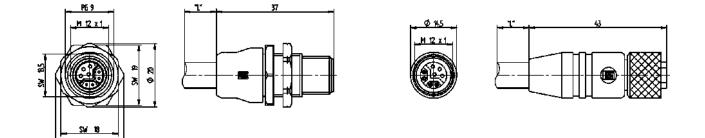
Fast Ethernet Cat5e Data Double-Ended Cordset: Male straight Y-coded black M12 Hybrid Receptacle to female straight Y-coded black M12 Hybrid, shielded, 50 V AC/ DC, Power: 6 A; Data: 0.5 A; PUR black cable, 8-wires, Data: 4x0.15 mm² + Power: 4x0.75 mm²

Product Description

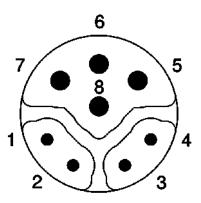
Fast Ethernet Cat5e Data Double-Ended Cordset: Male straight Y-coded black M12 Hybrid Receptacle to female straight Y-coded black M12 Hybrid, shielded, 50 V AC/ DC, Power: 6 A; Data: 0.5 A; PUR black cable, 8-wires, Data: 4x0.15 mm² + Power: 4x0.75 mm²

Technical Drawing

Ø 215



Male



Technical Specifications

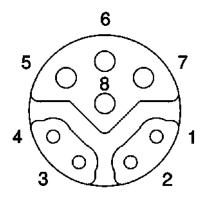
Face View Side 1

| Pin 1 | Pin 2 | Pin 3 | Pin 4 | Pin 5 | Pin 6 | Pin 7 | Pin 8 |
|--------------|--------|-------------|-------|-------|-------|-------|-------|
| white-orange | orange | white-green | green | blue | white | brown | black |

Face View Side 2

| Pin 1 | Pin 2 | Pin 3 | Pin 4 | Pin 5 | Pin 6 | Pin 7 | Pin 8 |
|-------|-------|-------|-------|-------|-------|-------|-------|
| | | | | | | | |

Female



Product Description

| Product Family: | Data Connectors |
|-------------------------|-------------------------|
| Brand: | Lumberg Automation |
| Connector Type: | Cordset, double ended |
| Shielding: | Shielded |
| Rated Voltage: | 50 V |
| Rated Voltage (UL): | 50 V AC/DC |
| Rated Impulse Voltage: | 0.8 kV |
| Operating Voltage: | 50 V AC/ DC |
| Rated Current*: | Power: 6 A; Data: 0.5 A |
| Rated Current (UL)*: | Power: 6 A; Data: 0.5 A |
| Data Transmission: | Fast Ethernet Cat5e |
| Data Transmission Rate: | 100 Mbit/s |

Technical Data Side 1

| Product Sub Family: | M12 Hybrid Receptacle |
|--------------------------------------|--|
| Type of Contact / Gender: | Male |
| Connector Design: | Straight |
| Attachment Type: | Coupling Screw |
| Number of Pins: | 8 |
| Coding: | Y |
| Contact Resistance: | ≤ 10 mOhm |
| Insulation Resistance: | > 10^9 Ohm |
| Mating Cycles: | ≤ 100 |
| Ambient Temperature (Operation)*: | - 40 °C - + 90 °C |
| Operating Temperature (UL): | max. + 80 °C |
| Protection Degree / IP Rating**: | IP65, IP67, IP69K |
| Design Standard: | IEC 61076-2-113 |
| Pollution Degree: | 3 acc. to DIN EN 60664-1 (VDE 0110-1) |
| Overvoltage Category: | III acc. to DIN EN 60664-1 (VDE 0110-1) |
| Contact Base Material: | CuZn |
| Contact Plating: | Cu/Au |
| Contact Bearer Material: | PBT-GF |
| Contact Bearer Color: | Black |
| Flammability Class (Contact Bearer): | Data: UL 94 V-2 + Power: UL 94 V-0 |
| Molded Body Material: | TPU |
| Molded Body Color: | Black |
| Flammability Class (Molded Body): | UL 94 HB |
| Housing Material: | CuZn, Nickel-plated |
| Attachment Material: | CuZn |
| Attachment Plating: | Nickel-plated |
| Shielding Material: | Housing: CuZn, tin-plated |
| Shielding Material: | Sleeve: GD-Zn, nickel-plated |
| Note: | Do not connect or disconnect under load. |
| | |

Cable Data

| Cable Number: | 922 |
|---|--|
| Conductor Size: | Data: 4x0.15 mm ² + Power: 4x0.75 mm ² |
| Number of Wires: | 8 |
| Minimal Bending Radius (Fixed Inst): | > 6 x D |
| Minimal Bending Radius (Flexible Inst): | > 10 x D |
| Cycles (Bending): | > 1-2 M |
| Conductor material: | Cu |
| Cable Jacket Material: | PUR |
| Cable Jacket Color: | black matt similarly RAL 9005 |

| Cable Diameter D: | ø 8.00 ± 0.3 mm |
|---|---|
| Wire Insulation Material: | PP |
| Insulated Wire Diameter: | Data: ø 1.15 ± 0.03 mm + Power: ø 1.70 ± 0.05 mm |
| Overall Shield (Cable): | Cu-ETP1 tinned |
| Element Shield: | Shielding Foil |
| Ambient Temperature (Fixed Installation): | - 40 °C - + 90 °C (UL: + 80 °C) |
| Ambient Temperature (Flex Installation): | - 30 °C - + 70 °C |
| UL Cable Type: | AWM: 20233 |
| Cable Characteristics: | Exclusion of dangerous materials; Exclusion of PVC and Silicone |
| Core Colors: | Data: green, orange, white-green, white-orange + Power: brown, black, white, blue |

Technical Data Side 2

| Product Sub Family, Side 2: | M12 Hybrid |
|--|---|
| Type of Contact / Gender, Side 2: | Female |
| Connector Design, Side 2: | Straight |
| Attachment Type, Side 2: | Coupling Nut |
| Number of Pins, Side 2: | 8 |
| Coding, Side 2: | Y |
| Contact Resistance, Side 2: | ≤ 10 mOhm |
| Insulation Resistance, Side 2: | > 10^9 Ohm |
| Mating Cycles, Side 2: | ≤ 100 |
| Ambient Temperature (Operation), Side 2*: | - 40 °C - + 90 °C |
| Operating Temperature (UL), Side 2: | max. + 80 °C |
| Protection Degree / IP Rating, Side 2**: | IP65, IP67, IP69K |
| Design Standard, Side 2: | IEC 61076-2-113 |
| Pollution Degree, Side 2: | 3 acc. to DIN EN 60664-1 (VDE 0110-1) |
| Overvoltage Category, Side 2: | III acc. to DIN EN 60664-1 (VDE 0110-1) |
| Contact Base Material, Side 2: | CuZn |
| Contact Plating, Side 2: | Cu/Au |
| Contact Bearer Material, Side 2: | PBT-GF |
| Contact Bearer Color, Side 2: | Black |
| Flammability Class (Contact Bearer), Side 2: | Data: UL 94 V-2 + Power: UL 94 V-0 |
| Molded Body Material, Side 2: | TPU |
| Molded Body Color, Side 2: | Black |
| Flammability Class (Molded Body), Side 2: | UL 94 HB |
| Attachment Material, Side 2: | CuZn |
| Attachment Plating, Side 2: | Nickel-plated |
| Shielding Material, Side 2: | GD-Zn, nickel-plated |
| Fastening Torque (Attachment), Side 2: | M 12x1: (50-60) Ncm, hand-tight |

Approvals

| UL-File: | E315587 |
|----------|----------------|
| UL: | UL 2238; cULus |

Safety & Environmental Compliance

| _ | | |
|----|---------------|-----|
| Ro | HS Compliant: | yes |
| | • | |

Resistances

| Halogenfree: | EN 50267-2-1, IEC 60754-1 max. 0,5% HCI |
|-----------------|--|
| Oil Resistance: | IEC 60811-2-1, ASTM 1 standard oil requirement |

Notes

| Note Derating: | Notice derating | |
|-------------------------------------|--|--|
| Protection Degree / IP Rating Note: | ** only if mounted and locked in combination with Hirschmann / Lumberg Automation connector. | |

Variants

| ltem # | Item Description | Cable Length |
|-----------|---------------------------|--------------|
| 934966501 | RSHS 8Y-RKTS 8Y-922/0,3 M | 0.3 m |

| 934966502 | RSHS 8Y-RKTS 8Y-922/0,6 M | 0.6 m |
|-----------|---------------------------|-------|
| 934966503 | RSHS 8Y-RKTS 8Y-922/1 M | 1 m |
| 934966504 | RSHS 8Y-RKTS 8Y-922/2 M | 2 m |
| 934966505 | RSHS 8Y-RKTS 8Y-922/3 M | 3 m |
| 934966506 | RSHS 8Y-RKTS 8Y-922/5 M | 5 m |
| 934966507 | RSHS 8Y-RKTS 8Y-922/10 M | 10 m |
| 934966508 | RSHS 8Y-RKTS 8Y-922/15 M | 15 m |

© 2020 Belden, Inc

All Rights Reserved.

Although Belden makes every reasonable effort to ensure their accuracy at the time of this publication, information and specifications described here in are subject to error or omission and to change without notice, and the listing of such information and specifications does not ensure product availability.

Belden provides the information and specifications herein on an "ASIS" basis, with no representations or warranties, whether express, statutory or implied. In no event will Belden be liable for any damages (including consequential, indirect, incidental, special, punitive, or exemplary damages) whatsoever, even if Belden has been advised of the possibility of such damages, whether in an action under contract, negligence or any other theory, arising out of or in connection with the use, or inability to use, the information or specifications described herein.

All sales of Belden products are subject to Belden's standard terms and conditions of sale.

Belden believes this product to be in compliance with all applicable environmental programs as listed in the data sheet. The information provided is correct to the best of Belden's knowledge, information and belief at the date of its publication. This information is designed only as a general guide for the safe handling, storage, and any other operation of the product itself or the one that it becomes a part of. The Product Disclosure is not to be considered a warranty or quality specification. Regulatory information is for guidance purposes only. Product users are responsible for determining the applicability of legislation and regulations based on their individual usage of the product.