

Cree® Screen Master® 5-mm Oval LED

C5SMF-RJF/GJF/BJF C5SMF-RJE/GJE/BJE C5SME-RJF/RJE



PRODUCT DESCRIPTION

The oval LED is specifically designed for variable-message signs and passenger-information signs. The oval-shaped radiation pattern and high luminous intensity ensure that these devices are excellent for wide-field-of-view outdoor applications where a wide viewing angle and readability in sunlight are essential.

These lamps are made with an advanced optical-grade epoxy that offers superior high-temperature and high-moisture-resistance performance in outdoor signal and sign applications. The encapsulation resin contains anti-UV material in order to reduce the effects of long-term exposure to direct sunlight.

FEATURES

- Size (mm): 5
- Color and Typical Dominant Wavelength: Red (621nm) Green(527nm) Blue(470nm)
- Luminous Intensity (mcd)
 C5SMF-RJF/RJE: (1100-4180)
 C5SMF-GJF/GJE: (2130-8200)
 C5SMF-BJF/BJE: (550-2130)
 C5SME-RJF/RJE: (770-2130)
- Lead Free
- RoHS Compliant

APPLICATIONS

- Electronic Signs & Signals (ESS)
- Full Color video screen
- Motorway Signs
- Variable Message Sign (VMS)
- Advertising signs
- Petrol Signs



ABSOLUTE MAXIMUM RATINGS $(T_A = 25^{\circ}C)$

Items	Symbol	Absolute Max	kimum Rating	Unit		
		Red	Blue and Green			
Forward Current	$I_{_{\sf F}}$	50 Note1	35	mA		
Peak Forward Current Note2	$I_{\sf FP}$	200	100	mA		
Reverse Voltage	V_R	5	5	V		
Power Dissipation	$P_{_{D}}$	130	140	mW		
Operation Temperature	T_{opr}	-40 ^	+95	°C		
Storage Temperature	T_{stg}	-40 ~	+100	°C		
Lead Soldering Temperature	T_{sol}	Max. 260°C for 3 sec. max. (3 mm from the base of the epoxy bulb)				
Electrostatic Discharge Classification (MIL-STD-883E)	ESD	Class 2				

Note:

- 1. For long term performance the drive currents between 10mA and 30mA are recommended. Please contact CREE sales representative for more information on recommended drive conditions.
- 2. Pulse width ≤ 0.1 msec, duty $\leq 1/10$.

TYPICAL ELECTRICAL & OPTICAL CHARACTERISTICS $(T_A = 25^{\circ}C)$

Characteristics	Color	Symbol	Condition	Unit	Minimum	Typical	Maximum
Famurand Valha as	Red	$V_{_{\rm F}}$	$I_F = 20 \text{ mA}$	V		2.1	2.6
Forward Voltage	Blue/Green	V_{F}	$I_F = 20 \text{ mA}$	V		3.4	4.0
Davis Comment	Red	I_R	$V_R = 5 V$	μΑ			100
Reverse Current	Blue/Green	I_R	$V_R = 5 V$	μΑ			100
	Red	$\lambda_{_{D}}$	$I_F = 20 \text{ mA}$	nm	619	621	624
Dominant Wavelength	Green	$\lambda_{_{D}}$	$I_F = 20 \text{ mA}$	nm	520	527	535
	Blue	$\lambda_{_{D}}$	$I_F = 20 \text{ mA}$	nm	460	470	475
	C5SMF - Red	I_{V}	$I_F = 20 \text{ mA}$	mcd	1100	2200	
Louis to a construction	C5SME - Red	I_{V}	$I_F = 20 \text{ mA}$	mcd	770	1100	
Luminous Intensity	Green	I_{V}	$I_F = 20 \text{ mA}$	mcd	2130	4400	
	Blue	I_{V}	$I_F = 20 \text{ mA}$	mcd	550	1100	



INTENSITY BIN LIMIT ($I_F = 20 \text{ mA}$)

Red: C5SMF

Bin Code	Sub- bin	Min. (mcd)	Max. (mcd)
	T1	1100	1205
TO	T2	1205	1310
10	T3	1310	1415
	T4	1415	1520
	U1	1520	1672
U0	U2	1672	1824
00	U3	1824	1976
	U4	1976	2130
	V1	2130	2347
VO	V2	2347	2564
VU	V3	2564	2781
	V4	2781	3000
	W1	3000	3295
WO	W2	3295	3590
VVO	W3	3590	3885
	W4	3885	4180

Green: C5SMF

Bin Code	Sub- bin	Min. (mcd)	Max. (mcd)
	V1	2130	2347
VO	V2	2347	2564
VU	V3	2564	2781
	V4	2781	3000
	W1	3000	3295
WO	W2	3295	3590
VVO	W3	3590	3885
	W4	3885	4180
	X1	4180	4600
X0	X2	4600	5020
Λυ	Х3	5020	5440
	X4	5440	5860
	Y1	5860	6445
YO	Y2	6445	7030
10	Y3	7030	7615
	Y4	7615	8200

Blue: C5SMF

Bin Code	Sub- bin	Min. (mcd)	Max. (mcd)
	R1	550	605
R0	R2	605	660
KU	R3	660	715
	R4	715	770
	S1	770	852
S0	S2	852	934
30	S3	934	1017
	S4	1017	1100
	T1	1100	1205
то	T2	1205	1310
10	T3	1310	1415
	T4	1415	1520
	U1	1520	1672
UO	U2	1672	1824
00	U3	1824	1976
	U4	1976	2130

Red: C5SME

Bin Code	Sub- bin	Min. (mcd)	Max. (mcd)
	S1	770	852
S0	S2	852	934
50	S3	934	1017
	S4	1017	1100
	T1	1100	1205
то	T2	1205	1310
10	T3	1310	1415
	T4	1415	1520
	U1	1520	1672
U0	U2	1672	1824
00	U3	1824	1976
	U4	1976	2130

• Tolerance of measurement of luminous intensity is ±15%

COLOR BIN LIMIT ($I_F = 20 \text{ mA}$)

Red

Bin Code	Min.(nm)	Max.(nm)
RB	619	624

Green

Bin Code	Min.(nm)	Max.(nm)
G7	520	525
G8	525	530
G9	530	535

Blue

Bin Code	Min.(nm)	Max.(nm)
В3	460	465
B4	465	470
B5	470	475

ullet Tolerance of measurement of dominant wavelength is $\pm 1~\text{nm}$



C5SMF

Color	Kit Number	Luminous Inte	ensity (mcd)		Dominant Wavelength				Chandett
Color	Kit Number	Min.	Max.	Color Bin	Min. (nm)	Color Bin	Max. (nm)	Package	Standoff
Red	C5SMF-RJF-CT0W0BB1	1100	4180	RB	619	RB	624	Bulk	Yes
Red	C5SMF-RJF-CT14QBB1	Any 4 consecutive (1100) - U		RB	619	RB	624	Bulk	Yes
Red	C5SMF-RJF-CT34QBB1	Any 4 consecutive (1310) - U		RB	619	RB	624	Bulk	Yes
Red	C5SMF-RJF-CU14QBB1	Any 4 consecutiv (1520) - V		RB	619	RB	624	Bulk	Yes
Red	C5SMF-RJE-CT0W0BB1	1100	4180	RB	619	RB	624	Bulk	No
Red	C5SMF-RJE-CT14QBB1	Any 4 consecutive (1100) - U		RB	619	RB	624	Bulk	No
Red	C5SMF-RJE-CT34QBB1	Any 4 consecutive (1310) - U		RB	619	RB	624	Bulk	No
Red	C5SMF-RJE-CU14QBB1	Any 4 consecutiv (1520) - V		RB	619	RB	624	Bulk	No
Red	C5SMF-RJF-CT0W0BB2	1100	4180	RB	619	RB	624	Ammo	Yes
Red	C5SMF-RJF-CT14QBB2	Any 4 consecutive (1100) - U		RB	619	RB	624	Ammo	Yes
Red	C5SMF-RJF-CT34QBB2	Any 4 consecutive (1310) - U		RB	619	RB	624	Ammo	Yes
Red	C5SMF-RJF-CU14QBB2	Any 4 consecutiv (1520) - V		RB	619	RB	624	Ammo	Yes
Red	C5SMF-RJE-CT0W0BB2	1100	4180	RB	619	RB	624	Ammo	No
Red	C5SMF-RJE-CT14QBB2	Any 4 consecutiv (1100) - U		RB	619	RB	624	Ammo	No
Red	C5SMF-RJE-CT34QBB2	Any 4 consecutive (1310) - U		RB	619	RB	624	Ammo	No
Red	C5SMF-RJE-CU14QBB2	Any 4 consecutiv (1520) - V		RB	619	RB	624	Ammo	No



C5SMF

		Luminous Intensity (mcd) Dominant Wavelength							
Color	Kit Number	Min.	Max.	Color Bin	Min. (nm)	Color Bin	Max. (nm)	Package	Standoff
Green	C5SMF-GJF-CV0Y0791	2130	8200	G7	520	G9	535	Bulk	Yes
Green	C5SMF-GJF-CW34Q7T1	Any 4 consecutiv (3590) - X		Any 1 color	bin from G7	(520 nm) to 0	G8 (530 nm)	Bulk	Yes
Green	C5SMF-GJF-CX14Q7T1	Any 4 consecutiv (4180) - Y		Any 1 color	bin from G7	(520 nm) to (G8 (530 nm)	Bulk	Yes
Green	C5SMF-GJE-CV0Y0791	2130	8200	G7	520	G9	535	Bulk	No
Green	C5SMF-GJE-CW34Q7T1	Any 4 consecutiv (3590) - X		Any 1 color	bin from G7	(520 nm) to (G8 (530 nm)	Bulk	No
Green	C5SMF-GJE-CX14Q7T1	Any 4 consecutiv (4180) - Y		Any 1 color	bin from G7	(520 nm) to (G8 (530 nm)	Bulk	No
Green	C5SMF-GJF-CV0Y0792	2130	8200	G7	520	G9	535	Ammo	Yes
Green	C5SMF-GJF-CW34Q7T2	Any 4 consecutiv (3590) - X		Any 1 color	bin from G7	(520 nm) to (G8 (530 nm)	Ammo	Yes
Green	C5SMF-GJF-CX14Q7T2	Any 4 consecutive (4180) - Y		Any 1 color	bin from G7	(520 nm) to 0	G8 (530 nm)	Ammo	Yes
Green	C5SMF-GJE-CV0Y0792	2130	8200	G7	520	G9	535	Ammo	No
Green	C5SMF-GJE-CW34Q7T2	Any 4 consecutiv (3590) - X		Any 1 color	bin from G7	(520 nm) to (G8 (530 nm)	Ammo	No
Green	C5SMF-GJE-CX14Q7T2	Any 4 consecutive (4180) - Y		Any 1 color	bin from G7	(520 nm) to 0	G8 (530 nm)	Ammo	No



C5SMF

Color	Kit Number	Luminous In	tensity (mcd)		Dominant V	Vavelength		Dackage	Standoff
Color	Kit Number	Min.	Max.	Color Bin	Min.(nm)	Color Bin	Max. (nm)	Package	Standoff
Blue	C5SMF-BJF-CR0U0351	550	2130	В3	460	B5	475	Bulk	Yes
Blue	C5SMF-BJF-CR0U0451	550	2130	B4	465	B5	475	Bulk	Yes
Blue	C5SMF-BJF-CT14Q3T1		utive sub-bins: - U2 (1824)	Any 1 color	bin from B3 (460 nm) to E	34 (470 nm)	Bulk	Yes
Blue	C5SMF-BJF-CT14Q4T1		utive sub-bins: - U2 (1824)	Any 1 color	bin from B4 (465 nm) to E	35 (475 nm)	Bulk	Yes
Blue	C5SMF-BJF-CT34Q3T1		utive sub-bins: - U4 (2130)	Any 1 color	bin from B3 (460 nm) to E	34 (470 nm)	Bulk	Yes
Blue	C5SMF-BJF-CT34Q4T1		utive sub-bins: - U4 (2130)	Any 1 color	bin from B4 (465 nm) to E	35 (475 nm)	Bulk	Yes
Blue	C5SMF-BJE-CR0U0351	550	2130	В3	460	B5	475	Bulk	No
Blue	C5SMF-BJE-CR0U0451	550	2130	B4	465	B5	475	Bulk	No
Blue	C5SMF-BJE-CT14Q3T1		utive sub-bins: - U2 (1824)	Any 1 color	bin from B3 (460 nm) to E	34 (470 nm)	Bulk	No
Blue	C5SMF-BJE-CT14Q4T1		utive sub-bins: - U2 (1824)	Any 1 color	bin from B4 (465 nm) to E	35 (475 nm)	Bulk	No
Blue	C5SMF-BJE-CT34Q3T1		utive sub-bins: - U4 (2130)	Any 1 color	bin from B3 (460 nm) to E	34 (470 nm)	Bulk	No
Blue	C5SMF-BJE-CT34Q4T1		utive sub-bins: - U4 (2130)	Any 1 color	bin from B4 (465 nm) to E	35 (475 nm)	Bulk	No
Blue	C5SMF-BJF-CR0U0352	550	2130	В3	460	В5	475	Ammo	Yes
Blue	C5SMF-BJF-CR0U0452	550	2130	B4	465	B5	475	Ammo	Yes
Blue	C5SMF-BJF-CT14Q3T2		utive sub-bins: - U2 (1824)	Any 1 color	olor bin from B3 (460 nm) to B4 (470 nm)			Ammo	Yes
Blue	C5SMF-BJF-CT14Q4T2		utive sub-bins: - U2 (1824)	Any 1 color	bin from B4 (465 nm) to E	35 (475 nm)	Ammo	Yes
Blue	C5SMF-BJF-CT34Q3T2		utive sub-bins: - U4 (2130)	Any 1 color	bin from B3 (460 nm) to E	34 (470 nm)	Ammo	Yes
Blue	C5SMF-BJF-CT34Q4T2		utive sub-bins: - U4 (2130)	Any 1 color	bin from B4 (465 nm) to E	35 (475 nm)	Ammo	Yes
Blue	C5SMF-BJE-CR0U0352	550	2130	В3	460	B5	475	Ammo	No
Blue	C5SMF-BJE-CR0U0452	550	2130	B4	465	B5	475	Ammo	No
Blue	C5SMF-BJE-CT14Q3T2		utive sub-bins: - U2 (1824)	Any 1 color bin from B3 (460 nm) to B4 (470 nm)			Ammo	No	
Blue	C5SMF-BJE-CT14Q4T2		utive sub-bins: - U2 (1824)	Any 1 color bin from B4 (465 nm) to B5 (475 nm)				Ammo	No
Blue	C5SMF-BJE-CT34Q3T2		utive sub-bins: - U4 (2130)	Any 1 color	bin from B3 (460 nm) to E	34 (470 nm)	Ammo	No
Blue	C5SMF-BJE-CT34Q4T2		utive sub-bins: - U4 (2130)	Any 1 color	bin from B4 (465 nm) to E	35 (475 nm)	Ammo	No



C5SME

Color	Kit Number	Luminous Intensity (mcd)		Dominant Wavelength				Backago	Standoff
		Min.	Max.	Color Bin	Min.(nm)	Color Bin	Max.(nm)	Package	Standon
Red	C5SME-RJF-CS0U0BB1	770	2130	RB	619	RB	624	Bulk	Yes
Red	C5SME-RJF-CS34QBB1	Any 4 consecutive sub-bins: S3 (934) - T4 (1520)		RB	619	RB	624	Bulk	Yes
Red	C5SME-RJF-CT14QBB1	Any 4 consecutive sub-bins: T1 (1100) - U2 (1824)		RB	619	RB	624	Bulk	Yes
Red	C5SME-RJE-CS0U0BB1	770	2130	RB	619	RB	624	Bulk	No
Red	C5SME-RJE-CS34QBB1	Any 4 consecutive sub-bins: S3 (934) - T4 (1520)		RB	619	RB	624	Bulk	No
Red	C5SME-RJE-CT14QBB1	Any 4 consecutive sub-bins: T1 (1100) - U2 (1824)		RB	619	RB	624	Bulk	No
Red	C5SME-RJF-CS0U0BB2	770	2130	RB	619	RB	624	Ammo	Yes
Red	C5SME-RJF-CS34QBB2	Any 4 consecutive sub-bins: S3 (934) - T4 (1520)		RB	619	RB	624	Ammo	Yes
Red	C5SME-RJF-CT14QBB2	Any 4 consecutive sub-bins: T1 (1100) - U2 (1824)		RB	619	RB	624	Ammo	Yes
Red	C5SME-RJE-CS0U0BB2	770	2130	RB	619	RB	624	Ammo	No
Red	C5SME-RJE-CS34QBB2	Any 4 consecutive sub-bins: S3 (934) - T4 (1520)		RB	619	RB	624	Ammo	No
Red	C5SME-RJE-CT14QBB2	Any 4 consecutive sub-bins: T1 (1100) - U2 (1824)		RB	619	RB	624	Ammo	No

Notes:

- 1. The above kit numbers represent order codes that include multiple intensity-bin and color-bin codes. Only one intensity-sub-bin code and one color-bin code will be shipped on each reel. Selected single intensity-bin, single color-bin codes will be orderable in certain quantities. For example, any four consecutive sub-bins from V1 to W2 mean only one intensity bin with four sub-bins of the following brightness ranges (V1-V4, V2-W1, V3-W2) will be shipped by Cree. For example, any one-color bin from G7 to G9 means only one color bin (G7 or G8 or G9) will be shipped by Cree.
- 2. Please refer to the "Cree LED Lamp Reliability Test Standards" document for reliability test conditions.
- 3. Please refer to the "Cree LED Lamp Soldering & Handling" document for information about how to use this LED product safely.



GRAPHS

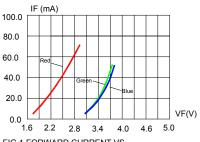


FIG.1 FORWARD CURRENT VS. FORWARD VOLTAGE.

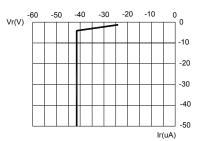


FIG.3a RED REVERSE CURRENT VS. REVERSE VOLTAGE.

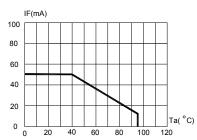


FIG.4a RED MAXIMUM FORWARD DC CURRENT VS AMBIENT TEMPERATURE (Tjmax=105 °C)

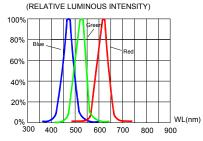


FIG.5 RELATIVE LUMINOUS INTENSITY VS. WAVELENGTH.

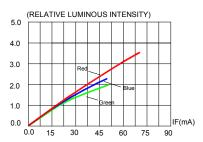
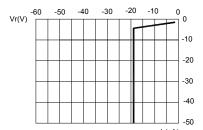
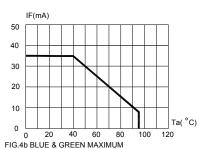


FIG.2 RELATIVE LUMINOUS INTENSITY VS. FORWARD CURRENT



Ir(uA)
FIG.3b BLUE & GREEN REVERSE CURRENT VS.
REVERSE VOLTAGE.



FORWARD DC CURRENT VS
AMBIENT TEMPERATURE (Tjmax=105 °C)

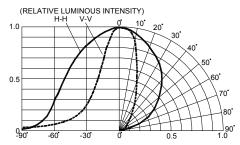


FIG.6 RED & BLUE&GREEN FAR FIELD PATTERN

The above data are collected from statistical figures that do not necessarily correspond to the actual parameters of each single LED. Hence, these data will be changed without further notice.



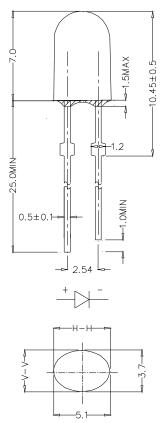
MECHANICAL DIMENSIONS

All dimensions are in mm. Tolerance is ± 0.25 mm unless otherwise noted.

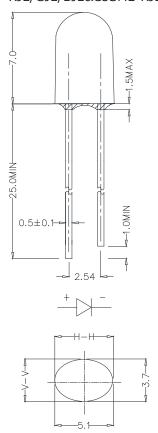
An epoxy meniscus may extend about 1.5 mm down the leads.

Burr around bottom of epoxy may be 0.5 mm max.

C5SMF-RJF/GJF/BJF&C5SME-RJF:



C5SMF-RJE/GJE/BJE&C5SME-RJE:



NOTES

Lead Frame Materials

Ag-plated and Lead-free Solder-plated iron.

RoHS Compliance

The levels of environmentally sensitive, persistent biologically toxic (PBT), persistent organic pollutants (POP), or otherwise restricted materials in this product are below the maximum concentration values (also referred to as the threshold limits) permitted for such substances, or are used in an exempted application, in accordance with EU Directive 2002/95/EC on the restriction of the use of certain hazardous substances in electrical and electronic equipment (RoHS), as amended through April 21, 2006.

Vision Advisory Claim

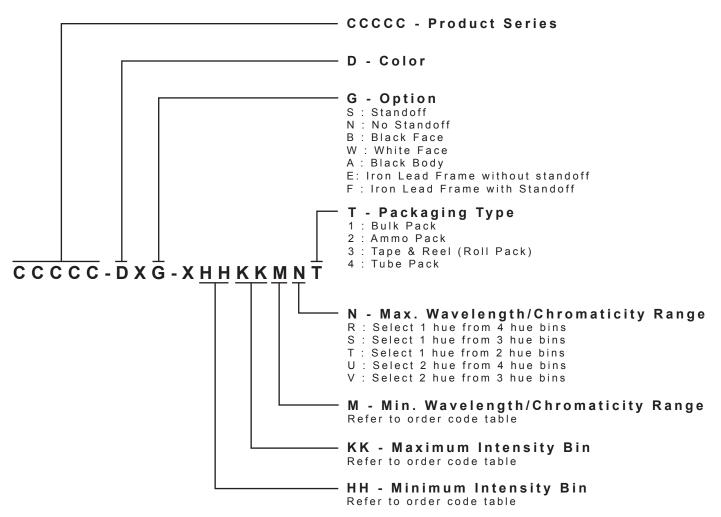
Users should be cautioned not to stare at the light of this LED product. The bright light can damage the eye.



KIT NUMBER SYSTEM

All dimensions in mm.Cree LED lamps are tested and sorted into performance bins. A bin is specified by ranges of color, forward voltage, and brightness. Sorted LEDs are packaged for shipping in various convenient options. Please refer to the "Cree LED Lamp Packaging Standard" document for more information about shipping and packaging options.

Cree LEDs are sold by order codes in combinations of bins called kits. Order codes are configured in the following manner:



 $^{^{\}star}$ Please contact our sales representative for ordering information.



PACKAGING

Features:

- The LEDs are packed in cardboard boxes after packaging in normal or anti-electrostatic bags.
- Cardboard boxes will be used to protect the LEDs from mechanical shock during transportation.
- The boxes are not water resistant, and they must be kept away from water and moisture.
- The Bulk Pack types of packaging.
- Max 500 pcs per bulk and Max 2500 pcs per ammo.

Bulk Pack Packaging Type:

Ammo Pack Packaging Type:

