## **SIEMENS**

## Data sheet

## 3NP1153-1BC22



FUSE-SWITCH-DISCONNECTOR 3-POLE, NH2, 400A 60MM BUSBAR SYSTEM COVER LEVEL 32/70 MM BOX TERMINAL FUSE MONITORING ELECTRONIC, EFM 10

Model				
product brand name		SENTRON		
Product designation		Fuse switch disconnector		
Design of the product	_	3-pole		
Busbar design	_	busbar thickness 5 or 10 mm		
Design of the safety monitoring		electronic EFM 10		
Design of the operating mechanism		handle unit		
Design of the load switch / Strip form		No		
Type of the driving mechanism / motor drive	No			
General technical data				
Number of poles		3		
Type of device		snap on mount on busbar system Siemens 8US 6		
		mm		
Size of disconnecting link		2 and 1		
Size of fuse link		NH1. NH2		
Continuous current / at 35 °C / Rated value	А	400		
Let-through current / with closed switch / maximum permissible	kA	40		
cut-off value I**2t,max. / 500 V	A².s	2 150 000		
l2t value / with closed switch / maximum permissible	kA2.s	2 150		
Power factor				
• at AC-22 B		0.65		
• at AC-23 B		0.35		
<ul> <li>with capacitive load</li> </ul>		-0.25		

circuit-breaker / Design

3NP11

Mechanical service life (switching cycles) / typical	-	1 000
Fuse system	_	LV HRC fuse
Voltage		
Insulation voltage / Rated value	V	690
Power factor / at AC-21 B		0.95
Surge voltage resistance / Rated value	kV	8
Protection class	_	
Protection class IP		IP40
<ul> <li>with closed switch / with cover or cable lug cover</li> </ul>		
<ul> <li>with closed switch / without cover or cable lug cover</li> </ul>		IP30
• on the front		IP40
• open		IP20
Dissipation		
Active power loss		
• maximum	W	34
Electricity		
Continuous current		
Rated value	А	400
● at 40 °C / Rated value	А	400
<ul> <li>at 45 °C / Rated value</li> </ul>	А	392
• at 50 °C / Rated value	А	372
• at 55 °C / Rated value	А	356
Let-through current / with high-speed activation / maximum permissible	kA	40
Let-through current / Ic / maximum permissible	-	
• 400 V	А	40 000
• 500V	А	40 000
cut-off value I**2t,max. / 400 V	A²·s	2 150 000
Main circuit		
Operating voltage		
<ul> <li>with AC / Rated value / minimum</li> </ul>	V	230
<ul> <li>with AC / Rated value / maximum</li> </ul>	V	690
Operating current		
• at AC-21 B / at 400 V / Rated value	А	400
• at AC-21 B / at 500 V / Rated value	А	400
• at AC-21 B / at 690 V / Rated value	А	400
• at AC-22 B / at 400 V / Rated value	А	400
• at AC-22 B / at 500 V / Rated value	А	400
• at AC-22 B / at 690 V / Rated value	А	400

• at AC-23 B / at 400 V / Rated value	A	400
<ul> <li>at AC-23 B / at 500 V / Rated value</li> </ul>	А	315
• at AC-23 B / at 690 V / Rated value	А	125
<ul> <li>with capacitive load / at 400 V / maximum</li> </ul>	А	72
• with capacitive load / at 500 V / maximum	А	55
Auxiliary circuit		
Number of CO contacts / for auxiliary contacts		0
Number of NC contacts / for auxiliary contacts		0
Number of NO contacts / for auxiliary contacts		0
Suitability		
Suitability for use		
Main switch		No
<ul> <li>switch disconnector</li> </ul>		Yes
<ul> <li>EMERGENCY OFF switch</li> </ul>		No
<ul> <li>safety switch</li> </ul>		Yes
<ul> <li>maintenance/repair switch</li> </ul>		Yes
Product details		
Product feature / interlock		Yes
Product component		
Trip indicator		Yes
<ul> <li>Phase failure monitoring</li> </ul>		No
<ul> <li>undervoltage release</li> </ul>		No
<ul> <li>undervoltage release with leading contact</li> </ul>		No
Product property / sealable		Yes
Product expansion		
Auxiliary switch		Yes
optional		
— locking capability		Yes
— motor drive		No
— Phase failure monitoring		Yes
— Voltage trigger		No
- Overvoltage protection monitoring		Yes
Product function		
Product function		
• fuse monitoring		Yes
<ul> <li>Overvoltage protection monitoring</li> </ul>		No
Short circuit		
Conditional short-circuit current (Iq)		
Rated value	kA	80

<ul> <li>with AC / at 500 V / with high-speed activation / Rated value</li> </ul>	kA	80
<ul> <li>with AC / at 690 V / with high-speed activation / Rated value</li> </ul>	kA	50
<ul> <li>with closed switch / with AC / at 500 V / Rated value</li> </ul>	kA	100
<ul> <li>with closed switch / with AC / at 690 V / Rated value</li> </ul>	kA	100

Connections		
Arrangement of electrical connectors / for main		other
current circuit		
Connectable conductor cross-section / for main		
contacts		
<ul> <li>single or multi-stranded / minimum</li> </ul>	mm²	120
<ul> <li>single or multi-stranded / maximum</li> </ul>	mm²	300
<ul> <li>stranded / minimum</li> </ul>	mm²	120
• stranded / maximum	mm²	300
Tightening torque / with screw-type terminals		
• minimum	N∙m	10
• maximum	N∙m	25
Type of connectable conductor cross-section / of the		10 x 32 mm
laminated conductors / maximum		
Type of electrical connection / for main current circuit		box terminals

Mechanical Design		
Height	mm	306
Width	mm	209.4
Depth	mm	187.6
mounting position		horizontally or vertically
Mounting type		busbar mounting
Mounting type		
• floor mounting		No
<ul> <li>front mounting</li> </ul>		No
<ul> <li>front mounting with 4-hole attachment</li> </ul>		No
<ul> <li>front mounting with central attachment</li> </ul>		No
• rail mounting		Yes
Busbar center-to-center spacing	mm	60
Environmental conditions		
Ambient temperature		
<ul> <li>during operation / minimum</li> </ul>	°C	-25
<ul> <li>during operation / maximum</li> </ul>	°C	55
<ul> <li>during storage / minimum</li> </ul>	°C	-50
<ul> <li>during storage / maximum</li> </ul>	°C	80

Certificates					
Equipment marking					
<ul> <li>acc. to DIN EN</li> </ul>	N 61346-2		Q		
<ul> <li>acc. to DIN EN</li> </ul>	• acc. to DIN EN 81346-2				
General Produc	t Approval				Declaration of Conformity
	GOST	<b>GAU</b> ®		EHC	EG-Konf.
Test Certificates	Shipping App	roval			
Type Test Certificates/Test Report		GL	Lloyd's Register		

## Further information

Information- and Downloadcenter (Catalogs, Brochures,...) http://www.siemens.com/lowvoltage/catalogs

Industry Mall (Online ordering system)

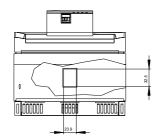
https://eb.automation.siemens.com/mall/en/WW/Catalog/Product/3NP11531BC22

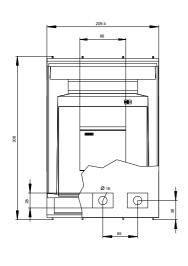
Service&Support (Manuals, Certificates, Characteristics, FAQs,...) http://support.automation.siemens.com/WW/view/en/3NP11531BC22/all

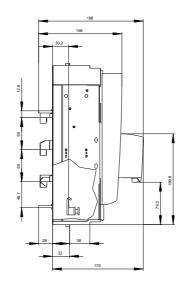
Image database (product images, 2D dimension drawings, 3D models, device circuit diagrams, ...) http://www.automation.siemens.com/bilddb/cax\_en.aspx?mlfb=3NP11531BC22

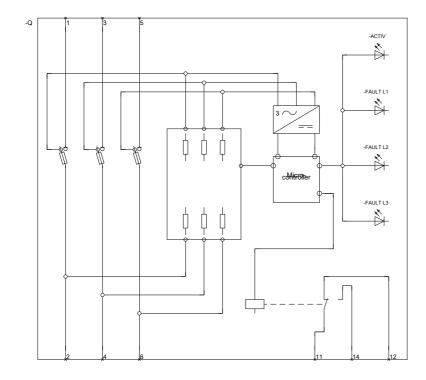
CAx-Online-Generator http://www.siemens.com/cax

Tender specifications http://ausschreibungstexte.siemens.com/tiplv









last modified:

11.03.2015