## Connecting clamps with base

for linear actuators, aluminium





## MATERIAL

Aluminium, epoxy resin coating, RAL 9005 black colour, matte finish. AISI 304 stainless steel screws and nuts.

Connector nut in natural steel.



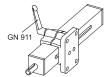
## FEATURES AND APPLICATIONS

GN 147.1 connecting clamps can normally be matched with square linear actuators GN 291.1 (see page 1376).

By clamping the guide hole s it is possible to adjust the actuator positioning and to lock the slider after having set up the final position.

The clamping screws d2 may be replaced by clamping kits GN 911 (see page 1372).















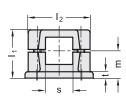


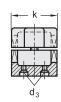


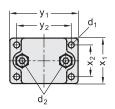












	Code	Description	d1	s Square hole	d2	d3	k	l1	12	m	t	x1	<b>x</b> 2	y1	y2	d2 Clamping kit	44
	GN.47506	GN 147.1-V30-2-SW	6.5	30	M8	M4	50	53	68	30	7	50	35	75	60	GN 911-M8-45	221
	GN.47516	GN 147.1-V40-2-SW	11	40	M10	M5	76	81.5	98	46.5	14	76	50	115	90	GN 911-M10-70	643
	GN.47526	GN 147.1-V50-2-SW	11	50	M10	M6	76	81.5	98	46.5	14	76	50	115	90	GN 911-M10-70	595



Connecting clamps