SIEMENS

Data sheet 3RW44 22-3BC44



SIRIUS SOFT STARTER, VALUES WITH 400 V, 40 DEG., STANDARD: 29A, 15KW, INSIDE-DELTA CIRCUIT 3: 50A, 22KW, 200-460 V AC, 230 V AC, CAGE CLAMP TERMINALS

General technical data:		
product brand name		SIRIUS
Product feature		
 integrated bypass contact system 		Yes
Thyristors		Yes
Product function		
 Intrinsic device protection 		Yes
 motor overload protection 		Yes
 Evaluation of thermistor motor protection 		Yes
External reset		Yes
 Adjustable current limitation 		Yes
• inside-delta circuit		Yes
Product component Motor brake output		Yes
Equipment marking acc. to DIN EN 61346-2		Q
Equipment marking acc. to DIN 40719 extended according to IEC 204-2 acc. to IEC 750		G

Power Electronics:		
Product designation		soft starters for high feature applications
Operating current		
• at 40 °C Rated value	Α	29
• at 50 °C Rated value	Α	26
• at 60 °C Rated value	Α	23
Operating current for three-phase motors at 3-phase root switching		
• at 40 °C Rated value	Α	50

● at 50 °C Rated value	Α	45
• at 60 °C Rated value	Α	40
Mechanical power output for three-phase motors		
● at 230 V		
 at standard circuit at 40 °C Rated value 	W	5 500
— at 3-phase root switching at 40 °C Rated	W	15 000
value		
● at 400 V		
 — at standard circuit at 40 °C Rated value 	W	15 000
 — at 3-phase root switching at 40 °C Rated value 	W	22 000
yielded mechanical performance [hp] for three-phase	metric	7.5
AC motor at 200/208 V at standard circuit at 50 °C Rated value	hp	
Operating frequency Rated value	Hz	50 60
Relative negative tolerance of the operating frequency	%	-10
Relative positive tolerance of the operating frequency	%	10
Operating voltage at standard circuit Rated value	V	200 460
Relative negative tolerance of the operating voltage at standard circuit	%	-15
Relative positive tolerance of the operating voltage at standard circuit	%	10
Operating voltage at 3-phase root switching Rated value	V	200 460
Relative negative tolerance of the operating voltage at 3-phase root switching	%	-15
Relative positive tolerance of the operating voltage at 3-phase root switching	%	10
Minimum load in % of I_M	%	8
Adjustable motor current for motor overload protection minimum rated value	Α	5
Continuous operating current in % of I_e at 40 °C	%	115
Active power loss at operating current at 40 °C during operation typical	W	8
Control electronics:		40
Type of voltage of the control supply voltage	11-	AC 50
Control supply voltage frequency 1 Rated value	Hz	50
Control supply voltage frequency 2 Rated value Relative negative tolerance of the control supply	Hz %	-10
voltage frequency		
Relative positive tolerance of the control supply voltage frequency	%	10
Control supply voltage 1 with AC		
• at 50 Hz Rated value	V	230

• at 60 Hz Rated value	V	230
Relative negative tolerance of the control supply voltage with AC at 60 Hz	%	-15
Relative positive tolerance of the control supply voltage with AC at 60 Hz	%	10
Display version for fault signal		Display

Mechanical data:		
Width	mm	170
Height	mm	192
Depth	mm	270
Mounting type		screw fixing
mounting position		bei senkrechter Montageebene +/-90° drehbar, bei senkrechter Montageebene +/- 22,5° nach vorne und hinten kippbar
Required spacing with side-by-side mounting		
● upwards	mm	100
• at the side	mm	5
downwards	mm	75
Installation altitude at height above sea level	m	5 000
Cable length maximum	m	500
Number of poles for main current circuit		3

Connections/ Terminals:	
Type of electrical connection	
• for main current circuit	box terminals
 for auxiliary and control current circuit 	spring-loaded terminals
Number of NC contacts for auxiliary contacts	0
Number of NO contacts for auxiliary contacts	3
Number of CO contacts for auxiliary contacts	1
Type of connectable conductor cross-section for main contacts for box terminal using the front clamping point	
• solid	2.5 16 mm²
 finely stranded with core end processing 	2.5 35 mm²
 finely stranded without core end processing 	4 50 mm²
• stranded	4 70 mm²
Type of connectable conductor cross-section for main contacts for box terminal using the back clamping point	
• solid	2,5 16 mm²
 finely stranded with core end processing 	2.5 50 mm²
• finely stranded without core end processing	10 50 mm²
• stranded	10 70 mm²

Type of connectable conductor cross-section for	
main contacts for box terminal using both clamping	
points	
• solid	2x (2.5 16 mm²)
 finely stranded with core end processing 	2x (2.5 35 mm²)
 finely stranded without core end processing 	2x (4 35 mm²)
• stranded	2x (4 50 mm²)
Type of connectable conductor cross-section for	
AWG conductors for main contacts for box terminal	
using the back clamping point	10 2/0
 using the front clamping point 	10 2/0
using both clamping points	2x (10 1/0)
Type of connectable conductor cross-section for	
auxiliary contacts	
• solid	2x (0.25 1.5 mm²)
 finely stranded with core end processing 	2x (0.25 1.5 mm²)
Type of connectable conductor cross-section for	
AWG conductors	
• for auxiliary contacts	2x (24 16)

Ambient conditions:		
Ambient temperature		
 during operation 	°C	60
during storage	°C	-25 +80
Derating temperature	°C	40
Protection class IP		IP00

Certificates/ approvals:

General Product Approval



Declaration of Conformity













Test Certificates

Shipping Approval

Special Test Certificate

Type Test Certificates/Test Report









Shipping Approval

other





Environmental Confirmations

UL/CSA ratings:		
yielded mechanical performance [hp] for three-phase		
AC motor		
● at 200/208 V		
 at 3-phase root switching at 50 °C Rated 	metric	10
value	hp	
● at 220/230 V		
— at standard circuit at 50 °C Rated value	metric	7.5
	hp	
 at 3-phase root switching at 50 °C Rated 	metric	15
value	hp	
● at 460/480 V		
 — at standard circuit at 50 °C Rated value 	metric	15
	hp	
 — at 3-phase root switching at 50 °C Rated 	metric	30
value	hp	
Contact rating of the auxiliary contacts acc. to UL		B300 / R300

Further information

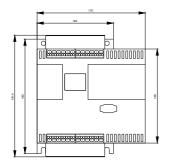
Information- and Downloadcenter (Catalogs, Brochures,...) http://www.siemens.com/industrial-controls/catalogs

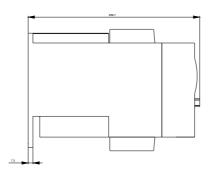
Industry Mall (Online ordering system)

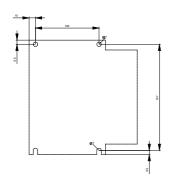
http://www.siemens.com/industrymall

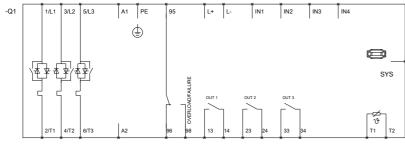
Cax online generator http://support.automation.siemens.com/WW/CAXorder/default.aspx?lang=en&mlfb=3RW44223BC44

Image database (product images, 2D dimension drawings, 3D models, device circuit diagrams, EPLAN macros, ...) http://www.automation.siemens.com/bilddb/index.aspx?attID9=3RW44223BC44&lang=en









15.01.2015 last modified: