



the sensor people





Figure can vary

Part no.: 50128997 CSL710-T05-1760.A-M12 Light curtain transmitter





# **Contents**

- Technical data
- Dimensioned drawings
- Electrical connection
- · Operation and display
- Suitable receivers
- · Part number code
- Notes
- Accessories



### **Technical data**

Basic data		
Series	710	
Operating principle	Throughbeam principle	
Device type	Transmitter	
Contains	2x BT-NC sliding block	
Application	Precise object detection	
Optical data		
Operating range	Guaranteed operating range	
Operating range	0.1 3.5 m	
Operating range limit	Typical operating range	
Operating range limit	0.1 4.5 m	
Measurement field length	1,760 mm	
Number of beams	352 Piece(s)	
Beam spacing	5 mm	
Light source	LED , Infrared	
LED light wavelength	940 nm	
Measurement data		
Minimum object diameter	10 mm	
Electrical data		
Protective circuit	Polarity reversal protection	
1 10 to data of the table of the table of the table of ta	Short circuit protected Transient protection	
Performance data		
Supply voltage U <sub>B</sub>	18 30 V , DC	
Residual ripple	0 15 % , From U <sub>B</sub>	
Open-circuit current	$0\\ 350\ \text{mA}$ , The specified values refer to the entire package consisting of transmitter and receiver.	
Timing		
Readiness delay	400 ms	
Cycle time	10.96 ms	
Connection		
Number of connections	1 Piece(s)	
Plug outlet	Axial	
Connection 1	rvaiui	
Type of connection	Connector	
Function Connection to receiver Sync-input Voltage supply		
Thread size	M12	
Type	Male	
Material	Metal	
No. of pins		
Encoding A-coded		



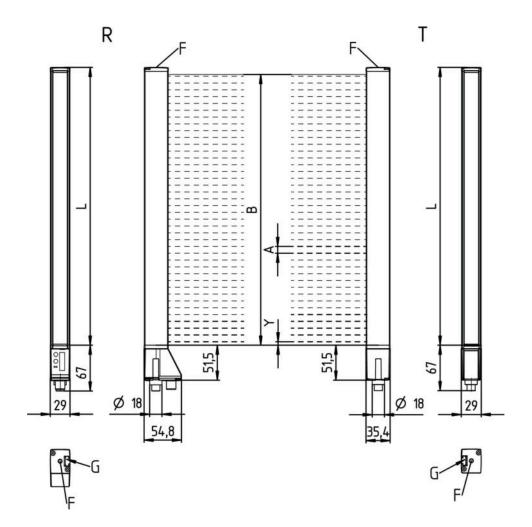
Mechanical data	
Design	Cubic
Dimension (W x H x L)	29 mm x 35.4 mm x 1,833 mm
Housing material	Metal , Aluminum
Lens cover material	Plastic / PMMA
Net weight	1,850 g
Housing color	Red
Type of fastening	Groove mounting Via optional mounting device
Operation and display	
Type of display	LED
Number of LEDs	1 Piece(s)
Environmental data	
Ambient temperature, operation	-30 60 °C
Ambient temperature, storage	-40 70 °C
Certifications	
Degree of protection	IP 65
Protection class	III
Certifications	c CSA US
Standards applied	IEC 60947-5-2
Classification	
Customs tariff number	90314990
aCI@aa 9.0	27270040

Classification	
Customs tariff number	90314990
eCl@ss 8.0	27270910
eCl@ss 9.0	27270910
ETIM 5.0	EC002549
ETIM 6.0	EC002549

### **Dimensioned drawings**

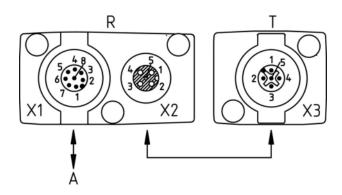
All dimensions in millimeters





- A Beam spacing 5 mm
- B Measurement field length 1760 mm
- F M6 thread
- G Fastening groove
- L Profile length 1768 mm
- T Transmitter
- R Receiver





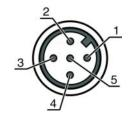
APWR / SW IN/OUT



#### **Electrical connection**

Connection 1	
Type of connection	Connector
Function	Connection to receiver Sync-input Voltage supply
Thread size	M12
Туре	Male
Material	Metal
No. of pins	5 -pin
Encoding	A-coded

Pin	Pin assignment
1	FE/SHIELD
2	V+
3	GND
4	RS 485 Tx+
5	RS 485 Tx-



### **Operation and display**

#### **LEDs**

	LED	Display	Meaning
	1	Green, continuous light	Continuous mode
1		Off	No communication with the receiver / waiting for trigger
		green, flashing in sync with the measurement	Measurement frequency display

#### Suitable receivers

Part no.	Designation	Article	Description
50128909	CSL710-R05-1760.A/ L-M12	Light curtain receiver	Application: Precise object detection Operating range: 0.1 3.5 m Selectable inputs/outputs: 4 Piece(s) Service interface: IO-Link Connection: Connector, M12, 8 -pin

#### Part number code

Part designation: CSL710-XYY-ZZZZ.A/B-CCC

CSL710	Operating principle: CSL: switching light curtain of the 710 series
X	Function classes: T: transmitter R: receiver



YY	Beam spacing: 05: 5 mm 10: 10 mm 20: 20 mm 40: 40 mm
ZZZZ	Measurement field length [mm], dependent on beam spacing: Value, see technical data
A	Equipment: A: connector outlet, axial
В	Interface: L: IO-Link
CCC	Electrical connection: M12: M12 connector

#### Note

A list with all available device types can be found on the Leuze electronic website at www.leuze.com.

#### **Notes**

#### Observe intended use!

- · This product is not a safety sensor and is not intended as personnel protection.
- The product may only be put into operation by competent persons.
- Only use the product in accordance with its intended use.

#### For UL applications:

- For UL applications, use is only permitted in Class 2 circuits in accordance with the NEC (National Electric Code).
- These proximity switches shall be used with UL Listed Cable assemblies rated 30V, 0.5A min, in the field installation, or equivalent (categories: CYJV/CYJV7 or PVVA/PVVA7)

#### **Accessories**

### Connection technology - Interconnection cables

Part no.	Designation	Article	Description
50129781	KDS DN-M12-5A- M12-5A-P3-050	Interconnection cable	Suitable for interface: IO-Link, DeviceNet, CANopen Connection 1: Connector, M12, Axial, Female, A-coded, 5 -pin Connection 2: Connector, M12, Axial, Male, A-coded, 5 -pin Shielded: Yes Cable length: 5,000 mm Sheathing material: PUR

# Mounting technology - Swivel mounts

	Part no.	Designation	Article	Description
EE.	429046	BT-2R1	Mounting bracket set	Contains: 2x BT-R swivel mount, 1 cylinder for mounting on the light curtain Fastening, at system: Through-hole mounting Mounting bracket, at device: Clampable Type of mounting device: Turning, 360° Material: Metal, Plastic

Leuze electronic GmbH + Co. KG, In der Braike 1, 73277 Owen Phone: +49 7021 573-0, Fax: +49 7021 573-199



N	nto.
1.4	ote

A list with all available accessories can be found on the Leuze electronic website in the Download tab of the article detailed page.