
ELEV8² TOUCH SIT-STAND DESKING

DESK TOP shapes



SPECIFICATION



BS EN527-2:2016+A1:2019, EN1729-2:2012+A1:2015

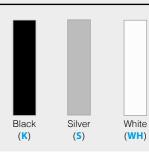


The ability to sit and stand during the average working day has huge health benefits to the user, helping to burn calories, boost energy levels, improve posture and promote mental well-being.

In addition to the numerous health benefits provided by periodic standing, studies show that **Elev8**² **height adjustable desks** promote creativity, team interaction, collaboration, and the willingness to share ideas.



DESK FRAME colours








ELEV8² TOUCH SINGLE DESKS & ACCESSORIES

Single Height Adjustable Desks

Return Height Adjustable Desk	CODEWDHRRPEVT-12001200800650-1250£1281EVT-14001400800650-1250£1306EVT-16001600800650-1250£1334• Single straight desks800mm deep with adjustability from 650mm-1250mm• Powerful twin motors raise and lower the desktop at a 39db noise levelSingle Height Adjustable Desks with Returns
CODE W D H RRP D H RRP D H RRP D H RRP D R	CODE W D H w d RRP EVTR-1400 1400 800 650-1250 600 1600 £2239 EVTR-1600 1600 800 650-1250 600 1600 £2236
 Sits on either side of the sit-stand straight desks to increase the working area The two base columns of the straight and return desk stay perfectly synched Vibe Screens for 	Rectangular desks 800mm deep complete with 800mm return desk Return can be fitted to either side of desk to extend the sit-stand working area or Single Desks
CODE W D H Band A Band B Band C Band D Band E EV1000 1000 25 600 £227 £244 £274 £295 £319 EV1200 1200 25 600 £260 £274 £300 £324 £350 EV1400 1400 25 600 £287 £300 £331 £357 £385 EV1600 1600 25 600 £319 £331 £361 £389 £421 • Made to order designer office screens supplied with fitting brackets 25mm thick screens which are 600mm high specifically for Elev8 ² single desks	
Black (K) Silver (S) White (WH) Beech (B) Grey Oak (C) Please add frame finish followed by desktop finish when or	GO) Oak (O) Walnut (W) White (WH) White/Oak (WO) dering eg. EVT-1600 with Black frame in Oak = EVT-1600-K-O

4

ELEV8² TOUCH ACK-TO-BACK DESKS & ACCESSORIE



· Powerful twin motors raise and lower the back-to-back desks independently




Made to order designer office screens 600mm high

CODE

· 25mm thick screens specifically designed for Elev82 Touch back-to-back desks

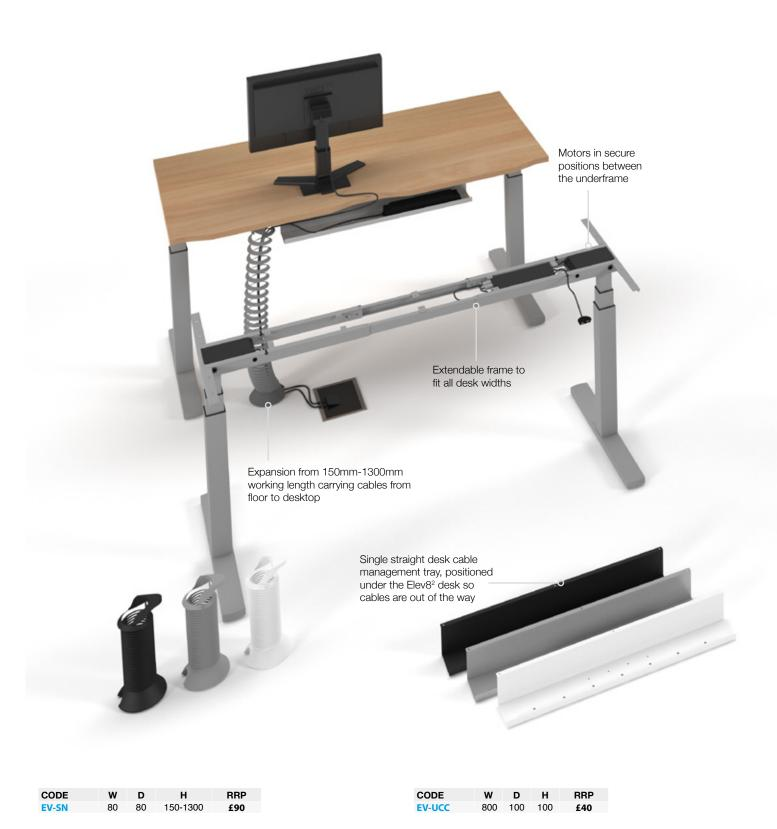
Vibe Curved Screens for Back-to-Back Desks





Create a healthier work environment

Many employers are now providing workers with height adjustable desks, allowing workers to alternate between sitting and standing throughout the day. Sit-stand desks have a height adjustable feature so that you can stand or sit comfortably and work proficiently. They come in all shapes and sizes, just like people, and are suitable for any employee and work environment – in the office or at home – with a design based on exhaustive ergonomic research to provide an optimal workstation.







CODE	W	D	Н	RRP
EV-CHAIN-K	52	25	1000	£104

CODE	W	D	Н	RRP
EV-LCC-854	1028	250	100	£137
EV-LCC-1054	1228	250	100	£175
EV-LCC-1254	1428	250	100	£217

ELEV8² MONO SIT-STAND DESKING



DESK TOP shapes



Straight

SPECIFICATION



BS EN527-1:2011, EN1729-2:2012+A1:2015



Elev8² Mono sit-stand desks allow the individual user to electronically adjust the desk height from a sitting to a standing position with the touch of a button.

Having the option to stand, as well as sit during the work day has been proven not only to benefit the health of the user but also of the business, dramatically improving health, well-being and energy levels of employees.



DESK FRAME colours



WOOD finishes



Single Height Adjustable Desks

ELEV8² MONO



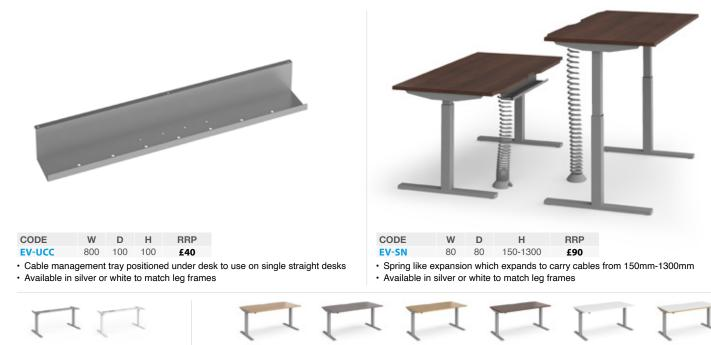
Single straight desks 800mm deep with adjustability from 700mm-1200mm
 The single motor adjusts the desktop height at a 44db noise level



Vibe Screen for Single Desk



Vertical Cable Spiral



White/Oak (WO)

White (WH)

Please add frame finish followed by desktop finish when ordering eg. EVM-1600 with Silver frame in Walnut = EVM-1600-S-W

Oak (O)

Walnut (W)

Grey Oak (GO)

Silver (S)

White (WH)

CODE

EV1000

EV1200

EV1400

EV1600

W

1000

1200

1400

1600

D

25

25

25

25

Н

600

600

600

600

· Made to order designer office screens supplied with fitting brackets

Band A Band B

£244

£274

£300

£331

£274

£300

£331

£361

Beech (B)

£227

£260

£287

£319

25mm thick screens which are 600mm high specifically for Elev8² single desks
 Upper Cable Channel

Band C Band D Band E

£295

£324

£357

£389

£319

£350

£385

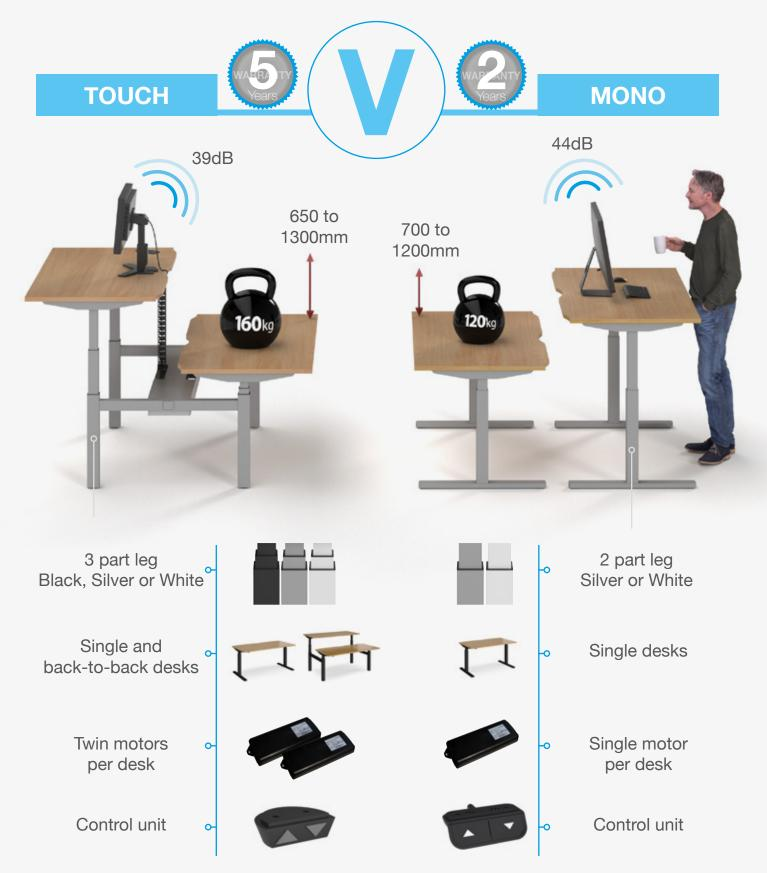
£421

ELEV8² TOUCH V MONO

Why opt for a sit-stand solution?

Are you sitting comfortably?

You might not be by the time you finish reading this, because spending too much time perched on your posterior could be seriously damaging your health. Put simply, a healthier workforce is a happier, more motivated and more productive workforce.



Studies also show that Elev8 sit-stand desks promote creativity, team interaction, collaboration, and the willingness to share ideas. So, when it comes to the Elev8 range, a desk is much more than a place to work - it's a working culture that benefits both the employee and the company.