SIEMENS

Data sheet 3RM1102-1AA14



MOTOR STARTER SIRIUS 3RM1 DIRECT STARTER SAFETY 500 V; 0,4-2,0 A; 110-230 V AC SCREW-TYPE CONNECTION SYSTEM

Figure similar

General technical data:		
product brand name		SIRIUS
Product designation		Motor starter
Design of the product		with electronic overload protection and safety-related
		shutdown
Trip class		CLASS 10A
Protection class IP		IP20
Suitability for operation Device connector 3ZY12		No
Product function Intrinsic device protection		Yes
Type of the motor protection		solid-state
Product function Adjustable current limitation		Yes
Installation altitude at height above sea level	m	2 000
maximum		
Ambient temperature		
during operation	°C	-25 + 60
during transport	°C	-40 + 70
during storage	°C	-40 + 70
Shock resistance		6g / 11 ms
Vibration resistance		1 6 Hz, 15 mm; 20 m/s², 500 Hz
Surge voltage resistance Rated value	kV	6
Insulation voltage Rated value	V	500
Mechanical service life (switching cycles) typical		30 000 000
Conducted interference due to conductor-conductor		2 kV
surge acc. to IEC 61000-4-5		
Conducted interference due to burst acc. to IEC		3 kV / 5 kHz
61000-4-4		

Conducted interference due to high-frequency radiation acc. to IEC 61000-4-6		10 V
Electrostatic discharge acc. to IEC 61000-4-2		6 kV contact discharge / 8 kV air discharge
Field-bound HF-interference emission acc. to CISPR11		Class B for domestic, business and commercial environments; Class A for industrial environments at 110 V DC
Conducted HF-interference emissions acc. to CISPR11		Class B for domestic, business and commercial environments; Class A for industrial environments at 110 V DC
maximum permissible voltage for safe isolation		
 between main and auxiliary circuit 	V	500
 between control and auxiliary circuit 	V	250
Equipment marking acc. to DIN 40719 extended		Q
according to IEC 204-2 acc. to IEC 750		
Equipment marking acc. to DIN EN 61346-2		Q
Safety related data:		
Safety Integrity Level (SIL) acc. to IEC 61508		SIL3
Performance level (PL) acc. to EN ISO 13849-1		е
Category acc. to EN ISO 13849-1		4
T1 value for proof test interval or service life acc. to IEC 61508	У	20
PFHD with high demand rate acc. to EN 62061	1/h	0.00000002
Protection against electrical shock		finger-safe
Safety device type acc. to IEC 61508-2		Type B
OFF-delay time with safety-related request when switched off via control inputs maximum	ms	65
OFF-delay time with safety-related request when switched off via supply voltage maximum	ms	120
Main circuit:		
Number of poles for main current circuit		3
Operating voltage Rated value maximum	V	500
Operating frequency		
• 1 Rated value	Hz	50
• 2 Rated value	Hz	60
Operating current with AC at 400 V Rated value	Α	2
Minimum load in % of I_M	%	20
Active power loss typical	W	0.3
Adjustable response value current of the current-dependent overload release	Α	0.4 2
Operating power for three-phase motors at 400 V at 50 Hz	kW	0.09 0.75
Operating frequency maximum	1/s	1
Control circuit/ Control:		
Type of voltage of the control supply voltage		AC/DC
At the second of		

Control supply voltage 1		
• for DC Rated value	V	110
• with AC		
— at 50 Hz	V	110 230
— at 60 Hz	V	110 230
Operating range factor control supply voltage rated		
value		
• for DC		0.85 1.1
• with AC		
— at 50 Hz		0.85 1.1
— at 60 Hz		1.1 0.85
Control current		
• with AC		
— at 230 V		
— in standby mode	mA	6
during operation	mA	14
— when switching on	mA	25
— at 110 V		
— in standby mode	mA	8
during operation	mA	25
— when switching on	mA	40
• for DC		
— in standby mode	mA	4
during operation	mA	30
— when switching on	mA	13
Input voltage at digital input		
• for signal <1>		
— for DC	V	79 121
— with AC	V	93 253
• with signal <0>		
— with AC	V	0 40
— for DC	V	0 40
Input current at digital input		
• for signal <1>		
— with AC at 230 V	mA	2.3
— with AC at 110 V	mA	1.1
— for DC	mA	1.5
• with signal <0>		
— with AC at 230 V	mA	0.4
— with AC at 110 V	mA	0.2
— for DC	mA	0.25
Switch-on delay time	ms	90 120

OFF-delay time	me	60 90
Of 1 -delay unite	ms	00 90
Auxiliary circuit:		
Number of CO contacts for auxiliary contacts		1
Design of the switching contact as NO contact for signaling function		Electronic
Operating current of the auxiliary contacts		
• at AC-15 maximum	Α	3
• at DC-13 maximum	Α	1
Installation/ mounting/ dimensions:		
mounting position		vertical, horizontal, standing
Mounting type		screw and snap-on mounting onto 35 mm standard mounting rail
Width	mm	22.5
Height	mm	100
Depth	mm	141.6
Connections/ Terminals:		
Type of electrical connection		
• for main current circuit		screw-type terminals
 for auxiliary and control current circuit 		screw-type terminals
Type of connectable conductor cross-section for main contacts		
• solid		1x (0,5 4 mm²), 2x (0,5 2,5 mm²)
 finely stranded 		
 — with core end processing 		1x (0,5 2,5 mm²), 2x (0,5 1,5 mm²)
Type of connectable conductor cross-section for		1x (20 12), 2x (20 14)
AWG conductors for main contacts		
Type of connectable conductor cross-section for auxiliary contacts		
• solid		1x (0,5 2,5 mm²), 2x (1,0 1,5 mm²)
• finely stranded		
— with core end processing		1x (0.5 2.5 mm²), 2x (0.5 1 mm²)
Type of connectable conductor cross-section for AWG conductors for auxiliary contacts		1x (20 14), 2x (18 16)
UL ratings:		
Full-load current (FLA) for three-phase AC motor at 480 V Rated value	A	2
yielded mechanical performance [hp]		
• for single-phase AC motor		
— at 230 V Rated value	metric hp	0.125
• for three-phase AC motor		

 — at 200/208 V Rated value
 metric hp
 0.333

 — at 220/230 V Rated value
 metric hp
 0.333

 — at 460/480 V Rated value
 metric hp
 0.75

 hp
 0.75

Certificates/	
('Artiticatae)	annrovale:
Oci illicates/	appiovais.

General Product Approval	For use in	Functional	Declaration of
	hazardous	Safety/Safety	Conformity
	locations	of Machinery	









Type Examination



Test	: Cer	tifica	ates

other

Type Test
Certificates/Test
Report

Special Test Certificate Confirmation

Environmental Confirmations

Further information

Information- and Downloadcenter (Catalogs, Brochures,...)

http://www.siemens.com/industrial-controls/catalogs

Industry Mall (Online ordering system)

http://www.siemens.com/industrymall

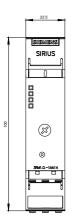
Cax online generator

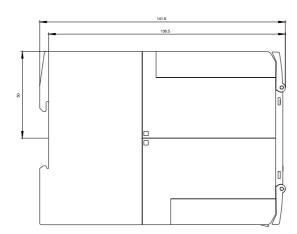
http://support.automation.siemens.com/WW/CAXorder/default.aspx?lang=en&mlfb=3RM11021AA14

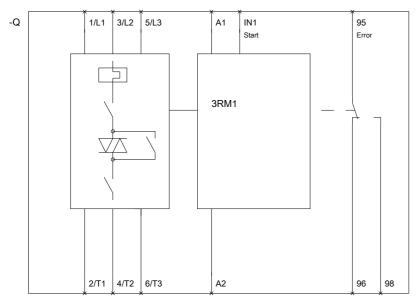
Service&Support (Manuals, Certificates, Characteristics, FAQs,...)

http://support.automation.siemens.com/WW/view/en/3RM11021AA14/all

Image database (product images, 2D dimension drawings, 3D models, device circuit diagrams, EPLAN macros, ...) http://www.automation.siemens.com/bilddb/index.aspx?attlD9=3RM11021AA14&lang=en







last modified: 15.01.2015