

2.8X0.8mm RIGHT ANGLE SMD CHIP LED LAMP

Part Number: KA-2810ASURSK

Hyper Red

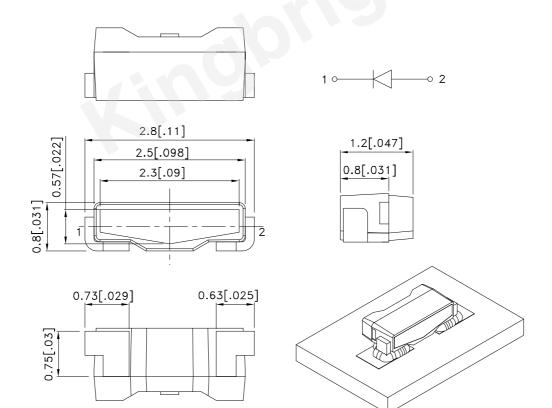
Features

- 2.8mmX0.8mm right angle SMT LED, 1.2mm thickness.
- Low power consumption.
- Ideal for backlight and indicator.
- Various colors and lens types available.
- Package : 2000pcs / reel.
- Moisture sensitivity level : level 3.
- RoHS compliant.

Description

The Hyper Red source color devices are made with Al-GaInP on GaAs substrate Light Emitting Diode.

Package Dimensions



- 1. All dimensions are in millimeters (inches).
- 2. Tolerance is ±0.1(0.0039") unless otherwise noted.
- 3. The specifications, characteristics and technical data described in the datasheet are subject to change without prior notice.

 4. The device has a single mounting surface. The device must be mounted according to the specifications.

SPEC NO: DSAK2457 **REV NO: V.4A** DATE: MAR/21/2013 PAGE: 1 OF 6 APPROVED: WYNEC **CHECKED: Allen Liu** ERP: 1201005912 DRAWN: Y.Liu

Handling Precautions

Compare to epoxy encapsulant that is hard and brittle, silicone is softer and flexible. Although its characteristic significantly reduces thermal stress, it is more susceptible to damage by external mechanical force.

As a result, special handling precautions need to be observed during assembly using silicone encapsulated LED products. Failure to comply might lead to damage and premature failure of the LED.

1. Do not directly touch or handle the silicone lens surface. It may damage the internal circuitry.



2. As silicone encapsulation is permeable to gases, some corrosive substances such as H_2S might corrode silver plating of leadframe. Special care should be taken if an LED with silicone encapsulation is to be used near such substances.

Detailed application notes are listed on our website. http://www.kingbright.com/application_notes

SPEC NO: DSAK2457 REV NO: V.4A DATE: MAR/21/2013 PAGE: 2 OF 6
APPROVED: WYNEC CHECKED: Allen Liu DRAWN: Y.Liu ERP: 1201005912

Selection Guide

Part No.	Dice	Lens Type	lv (mcd) [2] @ 20mA		Viewing Angle [1]
		, , , , , , , , , , , , , , , , , , ,	Min.	Тур.	201/2
IVA 2040A CLIDCIV	Hyper Red (AlGaInP)	Water Clear	150	300	110°
KA-2810ASURSK			*40	*100	

Notes:

- 1. θ1/2 is the angle from optical centerline where the luminous intensity is 1/2 of the optical peak value. 2. Luminous intensity/ luminous Flux: +/-15%.

Electrical / Optical Characteristics at TA=25°C

Symbol	Parameter	Device	Тур.	Max.	Units	Test Conditions				
λpeak	Peak Wavelength	Hyper Red	645		nm	IF=20mA				
λD [1]	Dominant Wavelength	Hyper Red	630		nm	IF=20mA				
Δλ1/2	Spectral Line Half-width	Hyper Red	28		nm	IF=20mA				
С	Capacitance	Hyper Red	35		pF	VF=0V;f=1MHz				
VF [2]	Forward Voltage	Hyper Red	1.95	2.5	V	IF=20mA				
lr	Reverse Current	Hyper Red		10	uA	V _R =5V				

- NWavelength: +/-1nm.
 Forward Voltage: +/-0.1V.
 Wavelength value is traceable to the CIE127-2007 compliant national standards.

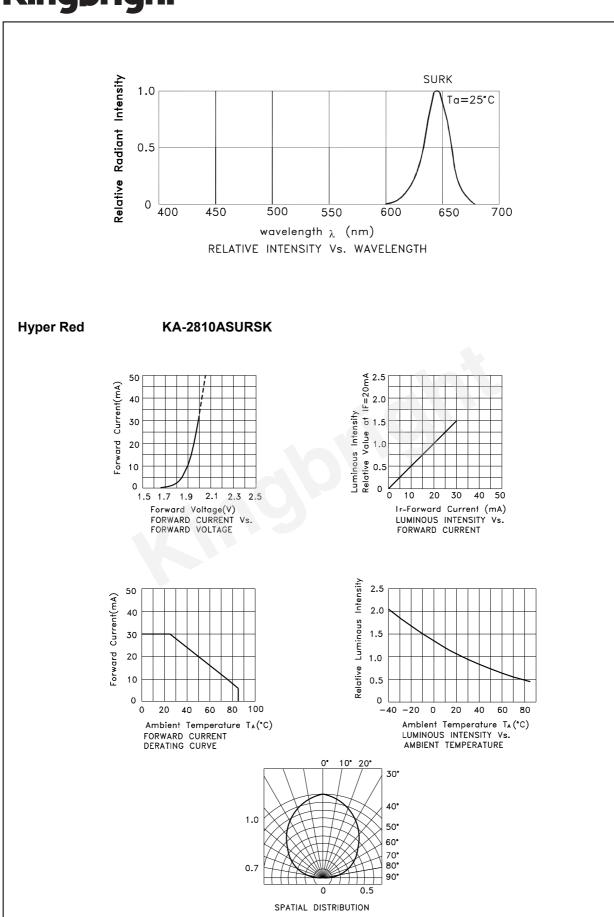
Absolute Maximum Ratings at TA=25°C

Parameter	Hyper Red	Units		
Power dissipation	75	mW		
DC Forward Current	30	mA		
Peak Forward Current [1]	185	mA		
Reverse Voltage	5	V		
Operating Temperature	-40°C To +85°C			
Storage Temperature	-40°C To +85°C			

1. 1/10 Duty Cycle, 0.1ms Pulse Width.

REV NO: V.4A SPEC NO: DSAK2457 **DATE: MAR/21/2013** PAGE: 3 OF 6 APPROVED: WYNEC **CHECKED: Allen Liu** DRAWN: Y.Liu ERP: 1201005912

^{*}Luminous intensity value is traceable to the CIE127-2007 compliant national standards.



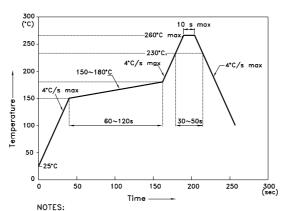
 SPEC NO: DSAK2457
 REV NO: V.4A
 DATE: MAR/21/2013
 PAGE: 4 OF 6

 APPROVED: WYNEC
 CHECKED: Allen Liu
 DRAWN: Y.Liu
 ERP: 1201005912

KA-2810ASURSK

Reflow soldering is recommended and the soldering profile is shown below. Other soldering methods are not recommended as they might cause damage to the product.

Reflow Soldering Profile For Lead-free SMT Process.



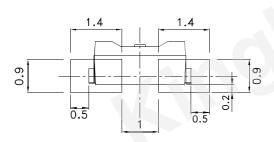
- NOTES:

 1.We recommend the reflow temperature 245°C(+/-5°C). The maximum soldering temperature should be limited to 260°C.

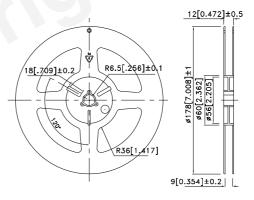
 2.Don't cause stress to the epoxy resin while it is exposed to high temperature.

 3.Number of reflow process shall be 2 times or less.

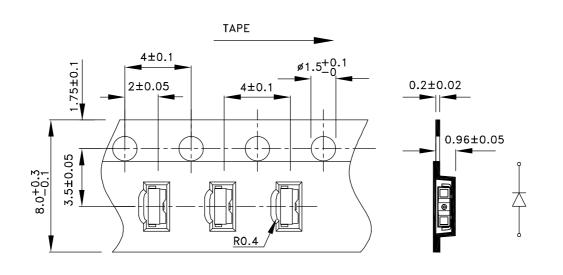
Recommended Soldering Pattern (Units: mm; Tolerance: ± 0.1)



Reel Dimension

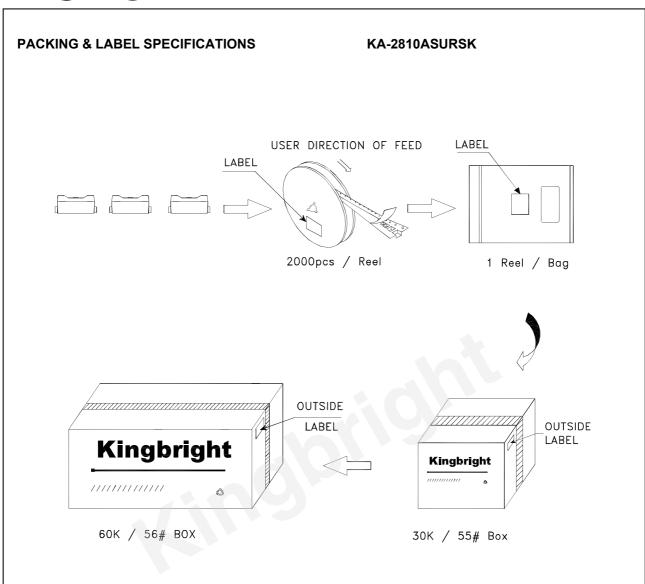


Tape Dimensions (Units: mm)



SPEC NO: DSAK2457 APPROVED: WYNEC **REV NO: V.4A CHECKED: Allen Liu** **DATE: MAR/21/2013** DRAWN: Y.Liu

PAGE: 5 OF 6 ERP: 1201005912





SPEC NO: DSAK2457 APPROVED: WYNEC REV NO: V.4A CHECKED: Allen Liu DATE: MAR/21/2013 DRAWN: Y.Liu PAGE: 6 OF 6 ERP: 1201005912