SIEMENS

Data sheet 3RH1921-1DA11



AUX. SWITCH BLOCK, 1 NO+1 NC, DIN EN50012, LATERALLY, 10 MM, SCREW CONNECTION, SIZE S0...S12, FOR MOTOR CONTACTORS,

Figure similar

General technical data:		
product brand name		SIRIUS
Suitability for use		Contactor relay and power contactor
Protection class IP on the front		IP20
Ambient temperature		
 during storage 	°C	-55 +80
during operation	°C	-25 +60
Mechanical service life (switching cycles) typical		10 000 000
Electrical endurance (switching cycles) at AC-15 at 230 V typical		200 000
Contact reliability		one incorrect switching operation of 100 million switching operations (17 V, 5 mA)
Contact reliability of the auxiliary contacts		1 faulty switching per 100 million (17 V, 1 mA)
Insulation voltage with degree of pollution 3 Rated value	V	500
Surge voltage resistance Rated value	kV	6

Auxiliary circuit:		
Number of NC contacts for auxiliary contacts		
• instantaneous contact		1
Number of NO contacts for auxiliary contacts		
• instantaneous contact		1
Operating current of the auxiliary contacts at AC-12		
● at 24 V	Α	10
● at 230 V	Α	10
• maximum	Α	10

Operating current			
of the auxiliary contacts			
— at AC-14			
— at 125 V	Α	6	
— at 250 V	Α	6	
— at AC-15			
— at 24 V	Α	6	
— at 230 V	Α	6	
— at 400 V	Α	3	
• at AC-15 at 690 V Rated value	Α	1	
Operating current			
• with 2 current paths in series at DC-12			
— at 24 V Rated value	Α	10	
— at 60 V Rated value	Α	10	
— at 110 V Rated value	Α	4	
— at 220 V Rated value	Α	2	
— at 440 V Rated value	Α	1.3	
— at 600 V Rated value	Α	0.65	
• with 3 current paths in series at DC-12			
— at 24 V Rated value	Α	10	
— at 60 V Rated value	Α	10	
— at 110 V Rated value	Α	10	
— at 220 V Rated value	Α	3.6	
— at 440 V Rated value	Α	2.5	
— at 600 V Rated value	Α	1.8	
Operating current			
 of the auxiliary contacts at DC-13 			
— at 24 V	Α	6	
— at 60 V	Α	2	
— at 110 V	Α	1	
— at 220 V	Α	0.3	
• with 2 current paths in series at DC-13			
— at 24 V Rated value	Α	10	
— at 60 V Rated value	Α	3.5	
— at 110 V Rated value	Α	1.3	
— at 220 V Rated value	Α	0.9	
— at 440 V Rated value	Α	0.2	
— at 600 V Rated value	Α	0.1	
• with 3 current paths in series at DC-13			
— at 24 V Rated value	Α	10	
— at 60 V Rated value	Α	4.7	

— at 110 V Rated value	Α	3
— at 220 V Rated value	Α	1.2
— at 440 V Rated value	Α	0.5
— at 600 V Rated value	Α	0.26

Installation/ mounting/ dimensions:			
Mounting type		snap-on mounting	
Width	mm	10	
Height	mm	80	
Depth	mm	71	

Connections/ Terminals:	
Type of electrical connection for auxiliary and control	screw-type terminals
current circuit	
Type of connectable conductor cross-section	
• for auxiliary contacts	
— finely stranded	
 with core end processing 	2x (0.5 1.5 mm²), 2x (0.75 2.5 mm²)
 for AWG conductors for auxiliary contacts 	2x (20 16), 2x (18 14)

Safety related data:	
Product function Mirror contact acc. to IEC 60947-4-1	Yes
● Note	with 3RT1
Product function positively driven operation acc. to	No
IEC 60947-5-1	

Certificates/ approvals:

General Product Approval	Functional	Declaration of
	Safety/Safety	Conformity
	of Machinery	









Type Examination



Test Certificates	Shipping Ap	proval		other	
Special Test Certificate	ABS	GL®	RMRS	Environmental Confirmations	

Further information

Information- and Downloadcenter (Catalogs, Brochures,...) http://www.siemens.com/industrial-controls/catalogs

Industry Mall (Online ordering system)

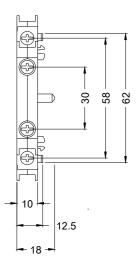
http://www.siemens.com/industrymall

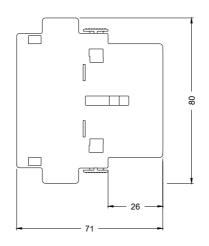
Cax online generator

http://support.automation.siemens.com/WW/CAXorder/default.aspx?lang=en&mlfb=3RH19211DA11

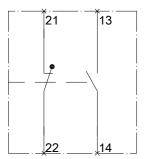
Service&Support (Manuals, Certificates, Characteristics, FAQs,...) http://support.automation.siemens.com/WW/view/en/3RH19211DA11/all

Image database (product images, 2D dimension drawings, 3D models, device circuit diagrams, EPLAN macros, ...) http://www.automation.siemens.com/bilddb/index.aspx?attID9=3RH19211DA11&lang=en





Links



Rechts

