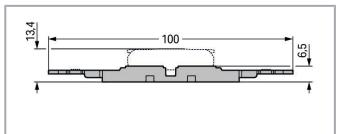
Mounting carrier with strain relief; 4-way; for inline splicing connector with lever; for screw mounting; gray




www.wago.com/221-2504





 $\label{lem:condition} \textbf{Subject to changes. Please also observe the further product documentation!}$





Data

Physical data

| Width | 38.8 mm / 1.528 inch |
|-------------------------|----------------------|
| Height from the surface | 6.5 mm / 0.256 inch |
| Depth | 100 mm / 3.937 inch |

Material data

| Note on material data | Information on material data can be found here | |
|-----------------------|--|--|
| Color | gray | |
| Weight | 7.8 g | |

Commercial data

| PU (SPU) | 25 (5) Pieces |
|-----------------------|---------------|
| Packaging type | box |
| Country of origin | CN |
| GTIN | 4055144066647 |
| Customs tariff number | 39269097900 |

 $\label{thm:condition} \textbf{Subject to changes. Please also observe the further product documentation!}$

WAGO Private Limited
NH No. 8, Block No. 94 Vadsala,
Block No. 1187 Varnama, Village Varnama / Vadsala
Ta. & Distt. Vadodara, Vadodara, Gujarat-391243
Phone: +91-265-6812100 | Email: info.india@wago.com

Do you have any questions about our products? We are always happy to take your call at +49 (571) 887-44222.

www.wago.com/221-2504



Optional accessories

| Marking | accesso | ries |
|---------|---------|------|
| | | |

Marking strip



Item no.: 210-334

Marking strips; as a DIN A4 sheet; Strip width 5 mm; Strip length 182 mm; plain; Self-adhesive; white

www.wago.com/210-334

Mounting

Mounting accessories



Item no.: 209-119

Fixing screw; for 209-120 mounting carrier

www.wago.com/209-119

PAR

Item no.: 209-123

Mounting foot with screw; can be screwed on terminal blocks with fixing flange; 6.4 mm wide; gray

www.wago.com/209-123

Item no.: 209-120

 $Mounting \ foot; can be \ snapped \ on \ terminal \ blocks \ with \ snap-in \ mounting \ foot; for \ mounting \ on \ relay-$

www.wago.com/209-120

modules; 6.4 mm wide; gray

Downloads

Documentation

Additional Information

Technical Section

pdf

Download

Technical explanations

2.2 MB

CAD/CAE-Data

CAD data

2D/3D Models 221-2504

URL

Download

CAE data

ZUKEN Portal 221-2504

URL

Download

Environmental Product Compliance

Compliance Search

Environmental Product Compliance 221-2504

URL

Download

Subject to changes. Please also observe the further product documentation!

WAGO Private Limited

NH No. 8, Block No. 94 Vadsala,

Block No. 1187 Varnama, Village Varnama / Vadsala

Ta. & Distt. Vadodara, Vadodara, Gujarat-391243

Phone: +91-265-6812100 | Email: info.india@wago.com

Do you have any questions about our products? We are always happy to take your call at +49 (571) 887-44222.

23.12.2021 Page 3/5

www.wago.com/221-2504



Mounting carrier with strain relief; 4-way; for inline splicing connector with lever; for screw mounting; gray

Installation Notes

Installation



Place the inline splicing connector on the carrier in front of the mounting position.



Push the connector to the center position until it snaps into place.



Mounting carrier without strain relief – snapped onto DIN-rail




Various combinations of 1- to 5-connector mounting carriers are possible via side-by-side latching mechanism.

Strain relief

 $\label{thm:continuity} \textbf{Subject to changes. Please also observe the further product documentation!}$

www.wago.com/221-2504





3-pole mounting carrier with strain relief

 $\label{lem:condition} \textbf{Subject to changes. Please also observe the further product documentation!}$