EAO – Your Expert Partner for **Human Machine Interfaces**

51-141.025D2 - Keylock switch 2 positions

51-141.025D2 - Keylock switch 2 positions



Attention: The preview is based on a sample product. This can differ from your current configuration.

Mounting

 $\begin{array}{ll} \mbox{Mounting cut-out} & \mbox{\varnothing 16 mm} \\ \mbox{Design} & \mbox{raised} \end{array}$

Front

Front dimension Ø 18 mm Front shape round

Other Attributes

Weight 0,016 kg

Operating-/Indication part

Switching angle

IP-Rating

Front protection IP65

Connection Method

Terminal Solder

Actuator

Switching action Rest(a) - Momentary

Switching element

Rotary positions 2

Switching system Snap-action switching element

Switching current 5 A

Contacts 1 NC + 1 NO

Contact material

Switching voltage 250 V AC

Function

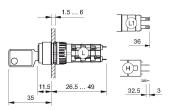
Keylock switch

e a o

EAO – Your Expert Partner for **Human Machine Interfaces**

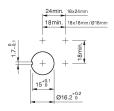
51-141.025D2 - Keylock switch 2 positions

Dimensions

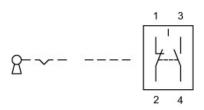


H = Universal terminal 2.0 x 0.5 mm

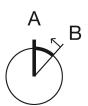
Mounting cut-outs



Wiring diagram



Switching positions



Additional information

Standard lock: DOM 311 Two keys are supplied with each key lock switch Optional lock numbers on request

Legend

Contacts: NC = Normally closed, NO = Normally open Switching action: A = Rest, B = Momentary