


Features

1) High joint reliability for temperature changing with long side terminations.

- 2)Contribute to space saving with high rated power.
- 3)Anti-surge Characteristic is largely improved with the design that electric current don't concentrate
- 4)ROHM resistors have obtained ISO9001 / IATF16949 certification.
- 5)Corresponds to AEC-Q200.

Products list



Datasheet

Part No.	Si	ze	Rated power	Rated ambient temperature	Rated terminal temperature	Limiting element voltage	Resistance tolerance	Resistance tolerance	Resist	ance range	Operating temperature range	Automotive grade available				
	(mm)	[inch]	(W)	(°C)	(°C)	(V)		(ppm/°C)		(Ω)	(°C)	available				
							D(±0.5%)	±100	10≦R<1k	(E24/96 series)						
			New/1	70	125		F(±1%)	±100	1≦R <1k	(E24/96 series)						
LTR10	1220	0508				150	J(±5%)	±200	1≦R<1k	(E24 series)	-55 \sim +155	Yes				
LIKIU	1220	0508				150	D(±0.5%)	±100	1k≦R≦1M	(E24/96 series)	-55 ** +155	165				
			0.25	70	95		F(±1%)	±100	1k≦R≦1M	(E24/96 series)						
									J(±5%)	±200	1k≦R≦1M	(E24 series)				
		1632 0612 0.	Ne	Mour		low				D(±0.5%)	±100	10≦R<1k	(E24/96 series)			
				1.5	70	95		F(±1%)	±100	1≦R<1k	(E24/96 series)					
LTR18	1632		2							200	J(±5%)	±200	1≦R<1k	(E24 series)	-55 \sim +155	Yes
LINIO						200	D(±0.5%)	±100	1k≦R≦1M	(E24/96 series)	00 1100	res				
				0.75	0.75	70	125		F(±1%)	±100	1k≦R≦1M	(E24/96 series)]			
						J(±5%)	±200	1k≦R≦1M	(E24 series)							
							D(±0.5%)	±100	10≦R≦1M	(E24/96 series)						
LTR50	2550	1020	1	70	-	200	F(±1%)	±100	1≦R≦1M	(E24/96 series)	-55 \sim +155	Yes				
							J(±5%)	±200	1≦R≦1M	(E24 series)						
							D(±0.5%)	±100	10≦R≦1M	(E24/96 series)						
LTR100	3264	1005	1005	1005	1225	New/3	70	115	200	F(±1%)	+150	10≦R≦1M	(E24/96 series)	-55 \sim +155	Yes	
LIKIOU	3204	1225	3	<u>₩</u> 3 70	115	200	F(±1%)	±100	1≦R≦1M	(E24 series)	-55 ~~ +155	res				
							J(±5%)	±200	1≦R≦1M	(E24 series)						

Design and specifications are subject to change without notice. Carefully check the specification sheet supplied with the product before using or ordering it. E24: Standard products, E96: Build to order.

EZP

Part Number Description

LTR

18

Part No. LTR High power chip resistors wide terminal type / antisurge

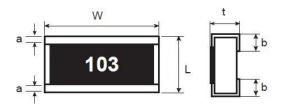
(mm)	[inch]
(1220)	[0508]
(1632)	[0612]
(2550)	[1020]
(3264)	[1225]
	(1220) (1632) (2550)

Packaging specifications code						
Part No.	Code	Packaging specifications	Quantity / Reel(pcs)			
LTR10	EZP	Paper tape (4mmPitch)	5,000			
LTR18	EZP	Paper tape (4mmPitch)	5,000			
LTR50	UZP	Embossed tape (4mmPitch)	5,000			
LTR100	JZP	Embossed tape (4mmPitch)	4,000			

<u> </u>					<u> </u>	
Resistance tolerance		Nominal resistance				
D(±0.5%)	Re	esistar	nce co	ode, 3 d	or 4 digits.	
F (±1%)		Resi	stand	ce	Resistance	
J (±5%)		toler	ance		code	
			D,F	:	4 digits	
			J	:	3 digits	
	E	X)				
		1Ω	=	1R00	(±1%)	
				1R0	(±5%)	
		9.1Ω	=	9R10	(±1%)	
				9R1	(±5%)	
		10Ω	=	10R0	(±0.5%,±1%)	
				100	(±5%)	
		1MΩ	=	1004	(±0.5%,±1%)	
				105	(±5%)	
	_					

105

•Chip resistor dimensions and markings

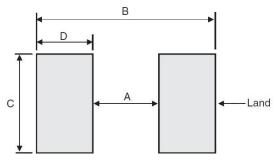


<Marking method>

There are three or four digits used for the calculation Number. "R" is used for the decimal point.

							(Unit : mm)
Part No.	(mm)	L	W	t	а	b	Marking existence
LTR10	1220	1.2±0.10	2.0±0.10	0.55±0.10	0.25±0.10	0.35±0.20	Yes
LTR18	1632	1.6±0.15	3.2±0.15	0.55±0.10	0.30±0.20	0.50±0.20	Yes
LTR50	2550	2.5±0.15	5.0±0.15	0.55±0.10	0.38±0.20	0.90±0.20	Yes
LTR100	3264	3.2±0.15	6.4±0.15	0.55±0.15	0.40±0.25	1.13±0.25	No

•Land pattern example



(Unit:mm)

Dimensions Part No.	А	В	С	D
LTR10	0.50	2.70	2.00	1.10
LTR18	0.60	2.90	3.20	1.15
LTR50	0.75	3.35	5.00	1.30
LTR100	0.83	3.69	6.40	1.43



Derating curve

LTR10

When the ambient temperature exceeds 70°C, power dissipation must be adjusted according to the derating curve below Fig.1. Or when the terminal temperature^{*1} exceeds rated terminal temperature, power dissipation must be adjusted according to the derating curve below Fig.2.

LTR18

When the ambient temperature exceeds 70°C, power dissipation must be adjusted according to the derating curve below Fig.1. Or when the terminal temperature^{*1} exceeds rated terminal temperature, power dissipation must be adjusted according to the derating curve below Fig.3.

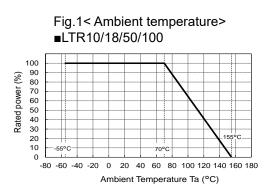
LTR50

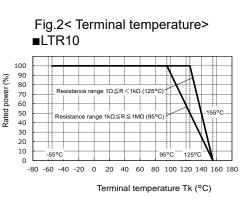
When the ambient temperature exceeds 70°C, power dissipation must be adjusted according to the derating curve below Fig.1.

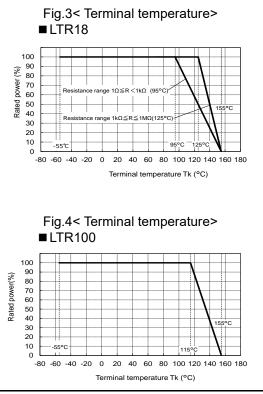
■ LTR100

When the ambient temperature exceeds 70°C, power dissipation must be adjusted according to the derating curve below Fig.1. Or when the terminal temperature^{*1} exceeds rated terminal temperature, power dissipation must be adjusted according to the derating curve below Fig.4.

*1 : The measurement part of terminal temperature is fillet's surface with load.











Characteristics

Test items	Guaranteed value	Test conditions
Resistance	See P.1	20°C
Variation of resistance	See P.1	Measurement : +25/-55, +25/+125°C
with temperature		
Overload	$\pm (2.0\% + 0.1\Omega)$	Test condition : See table 1
Solderability	A new uniform coating of minimum	Rosin-ethanol solution(25% mass)
	of 95% of the surface being	Soldering condition: 245±5°C
	immersed and no soldering damage.	Duration of immersion : 2.0±0.5s
Resistance to soldering heat	$\pm (1.0\% + 0.05\Omega)$	Soldering condition: 260±5°C
	No remarkable abnormality on the appearance.	Duration of immersion : 10±1s
Rapid change of	$\pm (1.0\% + 0.05\Omega)$	Test temp : -55°C~+125°C 1,000cycles
temperature		
Temperature humidity	$\pm (3.0\% + 0.1\Omega)$	85°C, 85%(Relative humidity)
storage		Test time: 1,000h
Endurance at 70°C	$\pm (3.0\% + 0.1\Omega)$	Test condition : See table 2
Endurance	±(3.0%+0.1Ω)	155°C
		Test time: 1,000h
Resistance to solvent	$\pm (1.0\% + 0.05\Omega)$	23±5℃ Immersion cleaning,
		Solvent: 2-propanol
Bend strength of	$\pm (1.0\% + 0.05\Omega)$	Endurance with 90mm width
the end face plating	Without mechanical damage such as breaks.	Deflection : 3mm
Static electric characteristics	$\pm (5.0\% + 0.05\Omega)$	EIAJ ED-4701/300 Test method 304
		Voltage: 3kV
		C: 100pF
		R: 1.5kΩ
		Apply cycle : Once

Compliance Standards : IEC 60115-1 / IEC 60115-8 JIS C 5201-1 / JIS C 5201-8

Table1.Test condition of overload

Part No.	Resistance range (Ω)	Test condition	
LTR10	1≦R <1k	Rated voltage (Current)×2.0 Test time : 5s	
LIKIU	1k≤R≤1M	Test voltage is the smaller one of ① or ② ①Rated voltage(current)×2.5 ②Maximum overload voltage ^{*2} Test time : 5s	
LTR18	1≦R<1k	Rated voltage (Current)×2.0 Test time : 5s	
LIKIO	1k≤R≤1M	Test voltage is the smaller one of ① or ② ①Rated voltage(current)×2.5 ②Maximum overload voltage ^{*2} Test time : 5s	
LTR50	1≤R≤1M	Test voltage is the smaller one of ① or ② ①Rated voltage(current)×2.5 ②Maximum overload voltage ^{*2} Test time : 2s	
LTR100	i≥k≥1M	Test voltage is the smaller one of ① or ② ①Rated voltage(current)×2.0 ②Maximum overload voltage ^{*2} Test time : 5s	

Table2.Test condition of endurance at 70°C

Part No.	Resistance range (Ω)	Test condition
LTR10	1≦R<1k	Ambient temperature : 70°C Terminal temperature : 125°C Rated power : 1.5h ON, 0.5h OFF Test time : 1,000h
LIKIU	1k≤R≤1M	Ambient temperature : 70°C Terminal temperature : 95°C Rated power : 1.5h ON, 0.5h OFF Test time : 1,000h
LTR18	1≦R<1k	Ambient temperature : 70°C Terminal temperature : 95°C Rated power : 1.5h ON, 0.5h OFF Test time : 1,000h
LIKIO	1k≤R≤1M	Ambient temperature : 70°C Terminal temperature : 125°C Rated power : 1.5h ON, 0.5h OFF Test time : 1,000h
LTR50	1≤R≤1M	Ambient temperature : 70°C Rated power : 1.5hON, 0.5hOFF Test time : 1,000h
LTR100	100m≤R≤1M	Ambient temperature : 70°C Terminal temperature : 115°C Rated power : 1.5h ON, 0.5h OFF Test time : 1,000h

*2 : Maximum overload voltage (Test voltage)

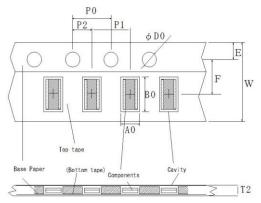
LTR10	LTR18	LTR50	LTR100
300V	400V	400V	400V



(Unit : mm)

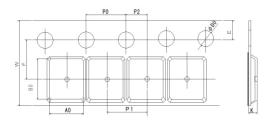
•Tape dimensions

■Paper tape



				(-	·····,
Part No	w	F	E	A0	B0
LTR10	8.0±0.3	3.5±0.05	1.75±0.1	1.45±0.1	2.3±0.1
LTR18	8.0±0.3	3.5±0.05	1.75±0.1	1.95+0.1 -0.05	3.5+0.15 -0.05
-	-				
Part No	D0	P0	P1	P2	T2
LTR10	Φ1.5+0.1 0	4.0±0.1	4.0±0.1	2.0±0.05	MAX1.1
LTR18	Φ1.5+0.1	4.0±0.1	4.0±0.1	2.0±0.05	MAX1.1

Embossed tape

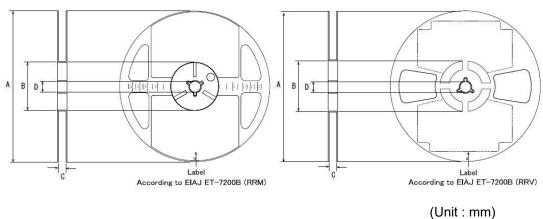


Part No	W	F	E	A0	В0
LTR50	12.0±0.3	5.5±0.05	1.75±0.1	3.4±0.2	5.6±0.2
LTR100	12.0±0.3	5.5±0.05	1.75±0.1	3.5±0.2	6.7±0.2

Part No	D0	P0	P1	P2	к
LTR50	Φ1.5+0.1 0	4.0±0.1	4.0±0.1	2.0±0.05	MAX1.1
LTR100	Φ1.5+0.1 0	4.0±0.1	4.0±0.1	2.0±0.05	MAX1.1

•Reel dimensions

Using two kinds of reels for taping.



Part No.	А	В	С	D
LTR10	Φ180 0 -1.5	Ф60 +1.0 0	9 +1.0 0	Ф13±0.2
LTR18				
LTR50			13 +1.0 0	
LTR100				



2023. 5- Rev. 013

Notice

Precaution on using ROHM Products

 If you intend to use our Products in devices requiring extremely high reliability (such as medical equipment (Note 1), aircraft/spacecraft, nuclear power controllers, etc.) and whose malfunction or failure may cause loss of human life, bodily injury or serious damage to property ("Specific Applications"), please consult with the ROHM sales representative in advance. Unless otherwise agreed in writing by ROHM in advance, ROHM shall not be in any way responsible or liable for any damages, expenses or losses incurred by you or third parties arising from the use of any ROHM's Products for Specific Applications.

JAPAN	USA	EU	CHINA	
CLASSII	CLASSⅢ	CLASS II b	CLASSⅢ	
CLASSⅣ	CLASSI	CLASSII		

2. ROHM designs and manufactures its Products subject to strict quality control system. However, semiconductor products can fail or malfunction at a certain rate. Please be sure to implement, at your own responsibilities, adequate safety measures including but not limited to fail-safe design against the physical injury, damage to any property, which a failure or malfunction of our Products may cause. The following are examples of safety measures:

[a] Installation of protection circuits or other protective devices to improve system safety

[b] Installation of redundant circuits to reduce the impact of single or multiple circuit failure

- 3. Our Products are not designed under any special or extraordinary environments or conditions, as exemplified below. Accordingly, ROHM shall not be in any way responsible or liable for any damages, expenses or losses arising from the use of any ROHM's Products under any special or extraordinary environments or conditions. If you intend to use our Products under any special or extraordinary environments or conditions (as exemplified below), your independent verification and confirmation of product performance, reliability, etc, prior to use, must be necessary:
 - [a] Use of our Products in any types of liquid, including water, oils, chemicals, and organic solvents
 - [b] Use of our Products outdoors or in places where the Products are exposed to direct sunlight or dust
 - [c] Use of our Products in places where the Products are exposed to sea wind or corrosive gases, including Cl₂, H₂S, NH₃, SO₂, and NO₂
 - [d] Use of our Products in places where the Products are exposed to static electricity or electromagnetic waves
 - [e] Use of our Products in proximity to heat-producing components, plastic cords, or other flammable items
 - [f] Sealing or coating our Products with resin or other coating materials
 - [g] Use of our Products without cleaning residue of flux (Exclude cases where no-clean type fluxes is used. However, recommend sufficiently about the residue.); or Washing our Products by using water or water-soluble cleaning agents for cleaning residue after soldering
 - [h] Use of the Products in places subject to dew condensation
- 4. The Products are not subject to radiation-proof design.
- 5. Please verify and confirm characteristics of the final or mounted products in using the Products.
- 6. In particular, if a transient load (a large amount of load applied in a short period of time, such as pulse, is applied, confirmation of performance characteristics after on-board mounting is strongly recommended. Avoid applying power exceeding normal rated power; exceeding the power rating under steady-state loading condition may negatively affect product performance and reliability.
- 7. De-rate Power Dissipation depending on ambient temperature. When used in sealed area, confirm that it is the use in the range that does not exceed the maximum junction temperature.
- 8. Confirm that operation temperature is within the specified range described in the product specification.
- 9. ROHM shall not be in any way responsible or liable for failure induced under deviant condition from what is defined in this document.

Precaution for Mounting / Circuit board design

- 1. When a highly active halogenous (chlorine, bromine, etc.) flux is used, the residue of flux may negatively affect product performance and reliability.
- 2. In principle, the reflow soldering method must be used on a surface-mount products, the flow soldering method must be used on a through hole mount products. If the flow soldering method is preferred on a surface-mount products, please consult with the ROHM representative in advance.

For details, please refer to ROHM Mounting specification

Precautions Regarding Application Examples and External Circuits

- 1. If change is made to the constant of an external circuit, please allow a sufficient margin considering variations of the characteristics of the Products and external components, including transient characteristics, as well as static characteristics.
- 2. You agree that application notes, reference designs, and associated data and information contained in this document are presented only as guidance for Products use. Therefore, in case you use such information, you are solely responsible for it and you must exercise your own independent verification and judgment in the use of such information contained in this document. ROHM shall not be in any way responsible or liable for any damages, expenses or losses incurred by you or third parties arising from the use of such information.

Precaution for Electrostatic

This Product is electrostatic sensitive product, which may be damaged due to electrostatic discharge. Please take proper caution in your manufacturing process and storage so that voltage exceeding the Products maximum rating will not be applied to Products. Please take special care under dry condition (e.g. Grounding of human body / equipment / solder iron, isolation from charged objects, setting of lonizer, friction prevention and temperature / humidity control).

Precaution for Storage / Transportation

- 1. Product performance and soldered connections may deteriorate if the Products are stored in the places where:
 - [a] the Products are exposed to sea winds or corrosive gases, including Cl₂, H₂S, NH₃, SO₂, and NO₂
 - [b] the temperature or humidity exceeds those recommended by ROHM
 - [c] the Products are exposed to direct sunshine or condensation
 - [d] the Products are exposed to high Electrostatic
- 2. Even under ROHM recommended storage condition, solderability of products out of recommended storage time period may be degraded. It is strongly recommended to confirm solderability before using Products of which storage time is exceeding the recommended storage time period.
- 3. Store / transport cartons in the correct direction, which is indicated on a carton with a symbol. Otherwise bent leads may occur due to excessive stress applied when dropping of a carton.
- 4. Use Products within the specified time after opening a humidity barrier bag. Baking is required before using Products of which storage time is exceeding the recommended storage time period.

Precaution for Product Label

A two-dimensional barcode printed on ROHM Products label is for ROHM's internal use only.

Precaution for Disposition

When disposing Products please dispose them properly using an authorized industry waste company.

Precaution for Foreign Exchange and Foreign Trade act

Since concerned goods might be fallen under listed items of export control prescribed by Foreign exchange and Foreign trade act, please consult with ROHM in case of export.

Precaution Regarding Intellectual Property Rights

- 1. All information and data including but not limited to application example contained in this document is for reference only. ROHM does not warrant that foregoing information or data will not infringe any intellectual property rights or any other rights of any third party regarding such information or data.
- 2. ROHM shall not have any obligations where the claims, actions or demands arising from the combination of the Products with other articles such as components, circuits, systems or external equipment (including software).
- 3. No license, expressly or implied, is granted hereby under any intellectual property rights or other rights of ROHM or any third parties with respect to the Products or the information contained in this document. Provided, however, that ROHM will not assert its intellectual property rights or other rights against you or your customers to the extent necessary to manufacture or sell products containing the Products, subject to the terms and conditions herein.

Other Precaution

- 1. This document may not be reprinted or reproduced, in whole or in part, without prior written consent of ROHM.
- 2. The Products may not be disassembled, converted, modified, reproduced or otherwise changed without prior written consent of ROHM.
- 3. In no event shall you use in any way whatsoever the Products and the related technical information contained in the Products or this document for any military purposes, including but not limited to, the development of mass-destruction weapons.
- 4. The proper names of companies or products described in this document are trademarks or registered trademarks of ROHM, its affiliated companies or third parties.

General Precaution

- 1. Before you use our Products, you are requested to carefully read this document and fully understand its contents. ROHM shall not be in any way responsible or liable for failure, malfunction or accident arising from the use of any ROHM's Products against warning, caution or note contained in this document.
- 2. All information contained in this document is current as of the issuing date and subject to change without any prior notice. Before purchasing or using ROHM's Products, please confirm the latest information with a ROHM sales representative.
- 3. The information contained in this document is provided on an "as is" basis and ROHM does not warrant that all information contained in this document is accurate and/or error-free. ROHM shall not be in any way responsible or liable for any damages, expenses or losses incurred by you or third parties resulting from inaccuracy or errors of or concerning such information.