# Schottky Barrier Diode multicomp PRO





#### Features:

- Low Forward Drop Voltage
- Fast Switching
- Ultra-Small Surface Mount Package
- Available In Lead Free Version





SOD-323

### **Applications:**

Schottky barrier detector and switching diodes

### Max. Rating @ TA = 25°C unless otherwise specified

Parameter	Symbol	Limits	Unit
Peak repetitive peak reverse voltage Working peak DC reverse voltage	Vrrm Vrms Vr	30	V
RMS reverse voltage	Vr(rms)	21	V
Forward continuous current	Іғм	200	mA
Repetitive peak forward current @ t < 1s	IFRМ	500	mA
Peak Forward Surge Current @ <10ms	lғsм	4	А
Power dissipation	Po	200	mW
Thermal resistance, junction to ambient	Røja	625	°C/W
Junction temperature	Тj	125	°C
Storage temperature range	Тѕтс	-55 to +125	°C

### Electrical Characteristics @ TA = 25°C unless otherwise specified

Param	eter	Symbol	Conditions	Min.	Max.	Unit
Reverse breakdown	voltage	V(BR)R	IR = 100μA	30	-	V
Forward voltage All types BAT42W BAT42W BAT43W BAT43W	VF	IF = 200mA	-	1	V	
	VF	IF = 10mA	-	0.4	V	
	VF	IF = 50mA	-	0.65	V	
	VF	IF = 2mA	-	0.33	V	
	VF	IF = 15mA	-	0.45	V	
Reverse current		lr	V <sub>R</sub> = 25V	-	0.5	μA
Reverse recovery tin	ne	trr	I <sub>F</sub> = 10mA, I <sub>R</sub> = 10mA R <sub>L</sub> = 100Ω	-	5	ns
Capacitance betwee	n terminals	Ст	V <sub>R</sub> = 1V, f = 1MHz	-	10	pF

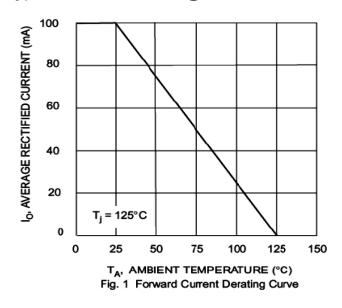
Newark.com/multicomp-pro Farnell.com/multicomp-pro Element14.com/multicomp-pro

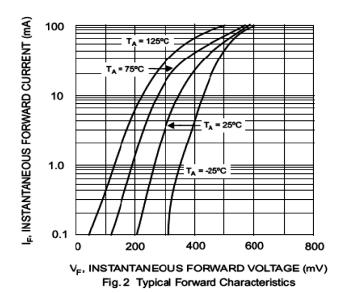


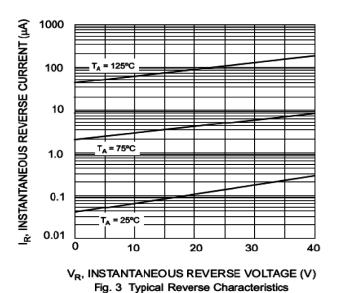
# Schottky Barrier Diode multicomp PRO

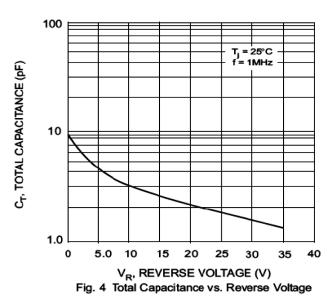


#### Typical Characteristics @ TA = 25°C unless otherwise specified





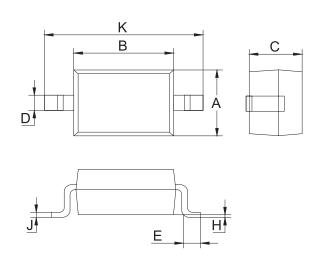




## Schottky Barrier Diode multicomp PRO

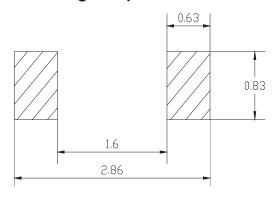


#### Plastic surface mounted package



SOD-323		
Dim	Min	Max
A	1.275	1.325
В	1.675	1.725
С	0.9 Typical	
D	0.25	0.35
Е	0.27	0.37
Н	0.02	0.1
J	0.1 Typical	
K	2.6	2.7
All Dimensions in mm		

#### **Soldering Footprint**



Unit: mm

#### **Package Information**

Device	Package	Shipping
BAT43WS-7-F	SOD-323	3,000 / Tape & Reel

#### Part Number Table

Description	Part Number
Schottky Barrier Diode	BAT43WS-7-F

Important Notice: This data sheet and its contents (the "Information") belong to the members of the AVNET group of companies (the "Group") or are licensed to it. No licence is granted for the use of it other than for information purposes in connection with the products to which it relates. No licence of any intellectual property rights is granted. The Information is subject to change without notice and replaces all data sheets previously supplied. The Information supplied is believed to be accurate but the Group assumes no responsibility for its accuracy or completeness, any error in or omission from it or for any use made of it. Users of this data sheet should check for themselves the Information and the suitability of the products for their purpose and not make any assumptions based on information included or omitted. Liability for loss or damage resulting from any reliance on the Information or use of it (including liability resulting from negligence or where the Group was aware of the possibility of such loss or damage arising) is excluded. This will not operate to limit or restrict the Group's liability for death or personal injury resulting from its negligence. Multicomp Pro is the registered trademark of Premier Farnell Limited 2019.

Newark.com/multicomp-pro Farnell.com/multicomp-pro Element14.com/multicomp-pro

