SIEMENS

Data sheet

3VA1110-4GE42-0AA0



CIRCUIT BREAKER 3VA1 IEC FRAME 160 BREAKING CAPACITY CLASS S ICU=36KA @ 415 V 4-POLE, LINE PROTECTION TM220, ATFM, IN=100A OVERLOAD PROTECTION IR=70A ...100A SHORT CIRCUIT PROTECTION II=10 X IN NEUTRAL PROTECTION 100% BUSBAR CONNECTION

Figure similar

Model			
product brand name		SENTRON	
Product designation		Molded case circuit breaker	
Design of the product		Line protection	
Product variations		General Applications	
Ground fault monitoring version		Without	
Design of the auxiliary release		Without auxiliary release	
Design of the auxiliary switch		Without	
Design of the operating mechanism		toggle handle	
Type of the driving mechanism / motor drive		No	
Design of the overcurrent release		TM220	
General technical data			
Number of poles		4	
Trip class / of the L-trip / with I2t characteristic / initial value		1	
Trip class / of the L-trip / with I2t characteristic / Full- scale value		1	
Electrical endurance (switching cycles)			
• at AC-1 / at 380/415 V / at 50/60 Hz		8 000	
circuit-breaker / Design		3VA	
Mechanical service life (switching cycles) / typical		15 000	
Voltage			
Insulation voltage / Rated value	V	800	
Protection class			

Protection class IP	-	IP40
Protection class IP / on the front		IP40
Protective function of the overcurrent release		LI
	_	
Switching capacity	_	S
Switching capacity class of the circuit breaker		3
Dissipation		
Active power loss		
• maximum	W	25
Electricity		
Continuous current / Rated value / maximum	A	160
Continuous current / Rated value	А	100
Adjustable response value current		
 of the current-dependent overload release / Full-scale value 	A	1
 of the instantaneous short-circuit release / initial value 	A	10
Main circuit		
Operating voltage		
• with AC / at 50/60 Hz / Rated value	V	690
• for DC / Rated value	V	600
Operating current		
• at 40 °C / Rated value	А	100
• at 50 °C / Rated value	А	100
● at 55 °C / Rated value	А	98
● at 60 °C / Rated value	А	96
● at 65 °C / Rated value	А	94
• at 70 °C / Rated value	А	91
Auxiliary circuit		
Number of CO contacts / for auxiliary contacts		0
Suitability		
Suitability for use		system protection
Adjustable parameters		
Adjustable response value current		
• of I-trip / Full-scale value	А	10
 for N-conductor protection / initial value 	А	100
 for N-conductor protection / Full-scale value 	А	100
Adjustable response value current / of the current-	А	0.7
dependent overload release / initial value		
Product details		
Product component		

• Trin indicator		No
Trip indicator		No
• display		
Voltage trigger		No
undervoltage release		No
undervoltage release with leading contact		No
Product property		
 for neutral conductors / upgradeable/retrofittable / Short-circuit and overload proof 		No
Product expansion / optional / motor drive	-	Yes
Product function		
Product function		
 Intrinsic device protection 		Yes
 communication function 		No
 Phase failure detection 		No
 other measurement function 		No
Accessories		
Manufacturer article number / of the supplied basic switch		<u>3VA1110-4GE42-0AA0</u>
Short circuit		
Operational short-circuit current breaking capacity (Ics)		
• at 240 V / Rated value	kA	55
• at 415 V / Rated value	kA	36
• at 440 V / Rated value	kA	25
• at 500 V / Rated value	kA	15
• at 690 V / Rated value	kA	5
Maximum short-circuit current breaking capacity (Icu)		
• at 240 V / Rated value	kA	55
• at 415 V / Rated value	kA	36
• at 440 V / Rated value	kA	25
• at 500 V / Rated value	kA	16
• at 690 V / Rated value	kA	7
Short-circuit current making capacity (Icm)		
• at 240 V / Rated value	kA	121
• at 415 V / Rated value	kA	75.6
• at 690 V / Rated value	kA	7.5
Connections		
Arrangement of electrical connectors / for main		Front terminal
current circuit		

Type of connectable conductor cross-section

 for flat-bar terminal connection / minimum for flat-bar terminal connection / maximum 		12 x 0 17 x 6.5		
Type of electrical connection / for main current cir	rcuit	Lug termina		
		Lug termina	1	
lechanical Design				
Height	mm	130		
Width	mm	101.6		
Depth	mm	70		
Mounting type		fixed mount	ting	
nvironmental conditions				
Ambient temperature				
 during operation / minimum 	°C	-25		
 during operation / maximum 	°C	70		
 during storage / minimum 	°C	-40		
 during storage / maximum 	°C	80		
ertificates				
Equipment marking				
• acc. to DIN EN 61346-2		Q		
• acc. to DIN EN 81346-2		Q		
General Product Approval EMC	;	Declaration of Conformity	Shipping Ap	proval
	other		2 8	
			J A	GL
		EG-Konf.		GL
			Ditt	52
other				
other				

⁻ urther	Inform	ation
untinon		auon

Information- and Downloadcenter (Catalogs, Brochures,...) http://www.siemens.com/lowvoltage/catalogs

Industry Mall (Online ordering system)

https://eb.automation.siemens.com/mall/en/WW/Catalog/Product/3VA11104GE420AA0

Service&Support (Manuals, Certificates, Characteristics, FAQs,...) http://support.automation.siemens.com/WW/view/en/3VA11104GE420AA0/all

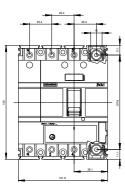
Image database (product images, 2D dimension drawings, 3D models, device circuit diagrams, ...) http://www.automation.siemens.com/bilddb/cax_en.aspx?mlfb=3VA11104GE420AA0

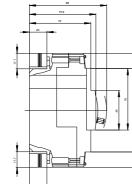
CAx-Online-Generator

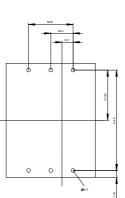
http://www.siemens.com/cax

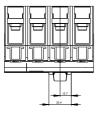
Tender specifications

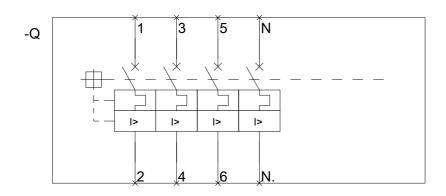
http://ausschreibungstexte.siemens.com/tiplv











last modified:

11.03.2015