

# RAFIX 22 FS<sup>+</sup>, illuminated pushbutton, protruding front ring, round collar, momentary contact function, frontring light gray, bezel red



## fields of application

- > Measurement-control-regulation
- > Electrical engineering
- > Mechanical and system engineering
- > Vehicle construction
- > Handheld terminals
- > Industrial robots

### special features

- Illuminated pushbutton, panel illumination with SMT LED
- Low installation depth 9.2 mm (PCB) or 27 mm (QC)
- > Special tactile feedback
- > Ideal for operation with gloves
- Connection types: printed circuit board connection (PCB) or plug-in connection (QC)
- PCB switching elements minimize assembly errors
- Switching elements with silver contacts (max. 250 V/4 A) or gold contacts (max. 35 V/100 mA)
- The tactile switch adapter allows MICON 5 tactile switches to be used as switching elements
- Design adaptation by different front ring variations
- > Degree of protection: IP 65 at the front
- > Two collar shapes: round and square



## description

RAFIX control devices are defined at RAFI as modular elements, consisting of an actuating element, if necessary a coupling and an individual contact or lighting unit.

Actuating elements (such as pushbuttons, emergency stop actuators, etc.) have the intended tactility, reset and function only when assembled with the appropriate switching elements.

Pushbutton with translucent bezel. In combination with a corresponding switching element, the bezel can be fully illuminated.

The information in this data sheet only contains general descriptions and / or performance features, which may not apply precisely as described to the respective application, and which my change due to further product enhancements. The technical data, illustrations and other information about our products are the mere results of individual technical testing. These descriptions and other product features are only binding if they expressly agreed upon at the time of the conclusion of a binding contract. In all other cases, we reserve the right to make technical changes as well as changes of availability. Pictures and other graphic illustrations are approximations only. All product names may be trademarks or brand names of the RAFI Group or any other sub-supplier of RAFI. The use of such by any third parties for their own purposes may infringe the rights of the respective entity holding those rights. **date**: Sep 25, 2023 **page**: 1/5

#### RAFI GmbH & Co. KG

# 1.30.270.401/2308

## technical data

## >

Fixing

Threaded ring torque, max.



| > | general   |                            |                 |
|---|---|----------------------------|-----------------|
|   | Disassembly possible  | no                         | direct links    |
|   | Bezel color   | red                        | > RAFI eCatalog |
|   | Property of bezel / mushroom                                | translucent                |                 |
|   | Front ring color  | light gray                 |                 |
|   | Collar shape  | round                      |                 |
|   | Operating temperature, min.                                 | -25 °C                     |                 |
|   | Operating temperature, max.                                 | 70 °C                      |                 |
|   | Storage temperature, min.                                   | -40 °C                     |                 |
|   | Storage temperature, max.                                   | 80 °C                      |                 |
|   | illuminated   | Yes                        |                 |
|   | Packaging   | Box                        |                 |
|   | Packaging unit  | 10 pcs.                    |                 |
|   | net weight  | 6.7 g                      |                 |
|   | Operating life  | 1,000,000 cycles           |                 |
|   | B10   | 1,300,000 cycles           |                 |
|   | Degree of protection, front side, according to DIN EN 60529 | IP65                       |                 |
|   | UL Enclosure Type Rating front                              | type 1                     |                 |
|   | side  | type 4X                    |                 |
|   | Environment resistance                                      | IEC 60068-2-14             |                 |
|   |   | IEC 60068-2-30             |                 |
|   |   | IEC 60068-2-33             |                 |
|   | Solt aprovi registance according to                         | IEC 60068-2-78             |                 |
|   | Salt-spray resistance according to standard                 | IEC 60068-2-11             |                 |
|   | MOQ order   | 100 pcs.                   |                 |
|   | RoHS compliant  | Yes                        |                 |
|   | REACH compliant   | Yes                        |                 |
| > | mounting diameters  |                            |                 |
|   | Outside dimension, length                                   | 29.8 mm                    |                 |
|   | Outside dimension, width                                    | 29.8 mm                    |                 |
|   | Outside dimension, height                                   | 21.5 mm                    |                 |
|   | Mounting hole   | 22.3 mm                    |                 |
|   | Mounting depth  | 9.2 mm                     |                 |
|   | Installation height   | 12.85 mm                   |                 |
|   | Grid, min.  | 30 x 30 mm                 |                 |
|   | Collar dimension  | ø 29,8 mm                  |                 |
| > | mechanical data   |                            |                 |
|   | Actuation function  | momentary contact function |                 |
|   | Operating force, max.                                       | 100 N                      |                 |
|   | Operating travel, max.                                      | 4 mm                       |                 |

The information in this data sheet only contains general descriptions and / or performance features, which may not apply precisely as described to the respective application, and which my change due to further product enhancements. The technical data, illustrations and other information about our products are the mere results of individual technical testing. These descriptions and other product features are only binding if they expressly agreed upon at the time of the conclusion of a binding contract. In all other cases, we reserve the right to make technical changes as well as changes of availability. Pictures and other graphic illustrations are approximations only. All product names may be trademarks or brand names of the RAFI Group or any other sub-supplier of RAFI. The use of such by any third parties for their own purposes may infringe the rights of the respective entity holding those rights. date: Sep 25, 2023 page: 2/5

Threaded ring

1.2 Nm

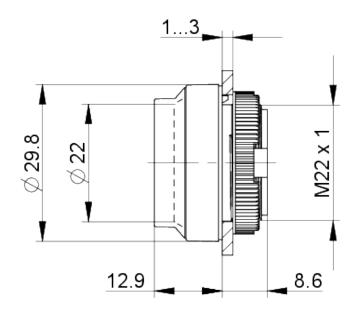
#### RAFI GmbH & Co. KG



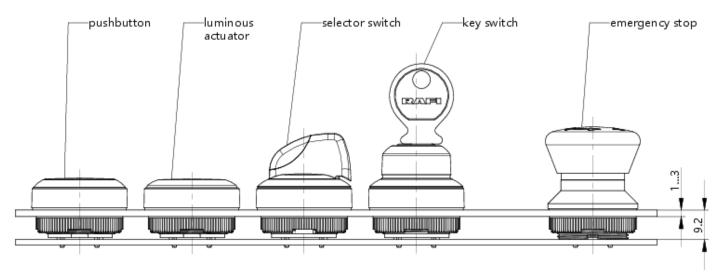


## drawings

## **Dimensioned drawing**



## System drawing



The information in this data sheet only contains general descriptions and / or performance features, which may not apply precisely as described to the respective application, and which my change due to further product enhancements. The technical data, illustrations and other information about our products are the mere results of individual technical testing. These descriptions and other product features are only binding if they expressly agreed upon at the time of the conclusion of a binding contract. In all other cases, we reserve the right to make technical changes as well as changes of availability. Pictures and other graphic illustrations are approximations only. All product names may be trademarks or brand names of the RAFI Group or any other sub-supplier of RAFI. The use of such by any third parties for their own purposes may infringe the rights of the respective entity holding those rights. **date**: Sep 25, 2023 **page**: 3/5

#### RAFI GmbH & Co. KG

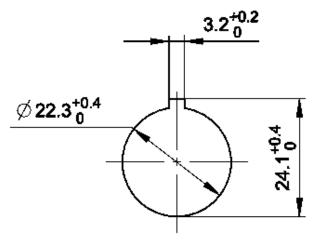
## 1.30.270.401/2308



## System drawing



## Mounting hole drawing



acc. to IEC 60947-5-1

The information in this data sheet only contains general descriptions and / or performance features, which may not apply precisely as described to the respective application, and which my change due to further product enhancements. The technical data, illustrations and other information about our products are the mere results of individual technical testing. These descriptions and other product features are only binding if they expressly agreed upon at the time of the conclusion of a binding contract. In all other cases, we reserve the right to make technical changes as well as changes of availability. Pictures and other graphic illustrations are approximations only. All product names may be trademarks or brand names of the RAFI Group or any other sub-supplier of RAFI. The use of such by any third parties for their own purposes may infringe the rights of the respective entity holding those rights. **date**: Sep 25, 2023 **page**: 4/5

#### RAFI GmbH & Co. KG





## front panel drawing



The information in this data sheet only contains general descriptions and / or performance features, which may not apply precisely as described to the respective application, and which my change due to further product enhancements. The technical data, illustrations and other information about our products are the mere results of individual technical testing. These descriptions and other product features are only binding if they expressly agreed upon at the time of the conclusion of a binding contract. In all other cases, we reserve the right to make technical changes as well as changes of availability. Pictures and other graphic illustrations are approximations only. All product names may be trademarks or brand names of the RAFI Group or any other sub-supplier of RAFI. The use of such by any third parties for their own purposes may infringe the rights of the respective entity holding those rights. **date**: Sep 25, 2023 **page**: 5/5

#### RAFI GmbH & Co. KG