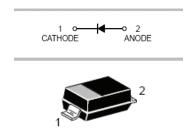
## Schottky Barrier Diode







**SOD-123** 

#### Features:

- Low Forward Voltage Drop
- · Guard Ring Construction For Transient Protection
- · High Conductance

### **Applications:**

• 0.5A surface mount schottky barrier rectifier

### **Maximum Ratings:**

TA = 25°C unless otherwise specified.

Characteristic	Symbol	Value	Unit
Peak repetitive reverse voltage Working peak reverse voltage DC reverse voltage	Vrrm Vrwm Vr	40	٧
RMS reverse voltage	VR(RMS)	28	V
Average rectified output current at T <sub>L</sub> = 100°C	lo	0.5	А
Non-Repetitive peak forward surge current 8.3Ms single half sine-wave superimposed on rated load	lғsм	5.5	А
Power dissipation	Po	410	mW
Thermal resistance junction to ambient	Reja	244	°C/W
Operating and storage temperature range	Тj, Tsтg	-65 to+125	°C
Voltage rate of change	dv/dt	1,000	V/µs

Newark.com/multicomp-pro Farnell.com/multicomp-pro Element14.com/multicomp-pro



# Schottky Barrier Diode multicomp PRO



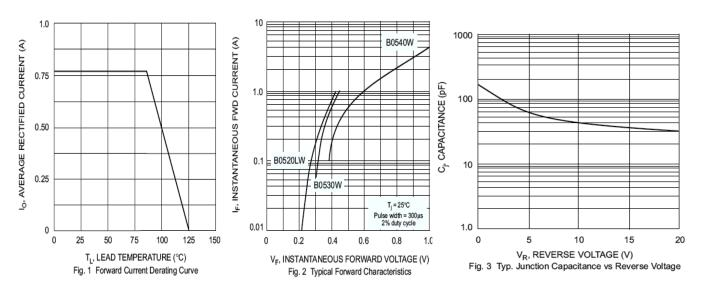
#### **Electrical Characteristics:**

T<sub>A</sub> = 25°C unless otherwise specified.

Characteristic	Symbol	B0540W-7-F	Unit	Test Conditions
Minimum reverse Breakdown voltage	V <sub>(BR)R</sub>	- - 40	V	IR= 250μA IR= 130μA IR= 20μA
Maximum forward voltage drop	Vғм	- 0.51 0.62 - 0.46 0.61	>	I <sub>F</sub> =0.1A, T <sub>j</sub> =25°C I <sub>F</sub> =0.5A, T <sub>j</sub> =25°C I <sub>F</sub> =1.0A, T <sub>j</sub> =25°C I <sub>F</sub> =0.1A, T <sub>j</sub> =100°C I <sub>F</sub> =0.5A, T <sub>j</sub> =100°C I <sub>F</sub> =1.0A, T <sub>j</sub> =100°C
Maximum leakage current	Irm	- - 10 - 20	μΑ	V <sub>R</sub> =10V, T <sub>j</sub> =25°C V <sub>R</sub> =15V, T <sub>j</sub> =25°C V <sub>R</sub> =20V, T <sub>j</sub> =25°C V <sub>R</sub> =30V, T <sub>j</sub> =25°C V <sub>R</sub> =40V, T <sub>j</sub> =25°C
		- 5.0 13	mA	V <sub>R</sub> =10V, T <sub>j</sub> =100°C V <sub>R</sub> =20V, T <sub>j</sub> =100°C V <sub>R</sub> =40V, T <sub>j</sub> =100°C
Junction capacitance	Сл	170	pF	f=1MHz, V <sub>R</sub> =0V DC

#### **Typical Characteristics:**

 $T_A = 25$ °C unless otherwise specified.



Newark.com/multicomp-pro Farnell.com/multicomp-pro Element14.com/multicomp-pro

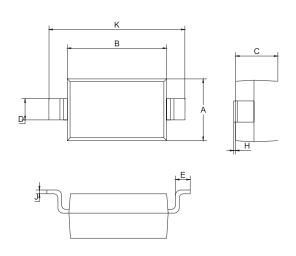


## Schottky Barrier Diode multicomp PRO



#### **Package Outline:**

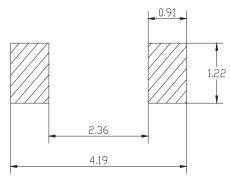
Plastic surface mounted package



SOD-123				
Dim.	Min.	Max.		
А	1.4	1.8		
В	2.55	2.85		
С	1.15 Typ.			
D	0.5	0.6		
E	0.3	0.4		
Н	0.02	0.1		
J	0.1 Typ.			
K	3.55	3.85		

Dimensions: Millimetres

#### **Soldering Footprint:**



Dimensions: Millimetres

## Package Information:

Device	Package	Shipping
B0540W-7-F	SOD-123	3,000 / Tape & Reel

#### **Part Number Table**

Description	Part Number
Schottky Barrier Diode	B0540W-7-F

Important Notice: This data sheet and its contents (the "Information") belong to the members of the AVNET group of companies (the "Group") or are licensed to it. No licence is granted for the use of it other than for information purposes in connection with the products to which it relates. No licence of any intellectual property rights is granted. The Information is subject to change without notice and replaces all data sheets previously supplied. The Information supplied is believed to be accurate but the Group assumes no responsibility for its accuracy or completeness, any error in or omission from it or for any use made of it. Users of this data sheet should check for themselves the Information and the suitability of the products for their purpose and not make any assumptions based on information included or omitted. Liability for loss or damage resulting from any reliance on the Information or use of it (including liability resulting from negligence or where the Group was aware of the possibility of such loss or damage arising) is excluded. This will not operate to limit or restrict the Group's liability for death or personal injury resulting from its negligence. Multicomp Pro is the registered trademark of Premier Farnell Limited 2019.

Newark.com/multicomp-pro Farnell.com/multicomp-pro Element14.com/multicomp-pro

