

www.vishay.com

Vishay Dale Thin Film

# **High Precision Thin Film Network, Surface Mount Leadless Resistor Arrays**

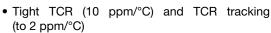


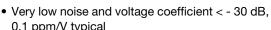
Product may not be to scale


PR arrays can be used in most applications requiring a matched pair (or set) of resistor elements. The networks provide 2 ppm/°C TCR tracking, a ratio tolerance as tight as 0.02 % and outstanding stability. They are available in 1 mm, 1.35 mm and 1.82 mm pitch.

## **FEATURES**

- · Gold terminations over nickel barrier
- · High stability passivated nichrome resistive layer







• Ratio tolerance to 0.02 %







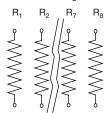
COMPLIANT HALOGEN

**FREE** 

### **SCHEMATIC**

Schematic A: Independent Resistors

Electrical Diagram

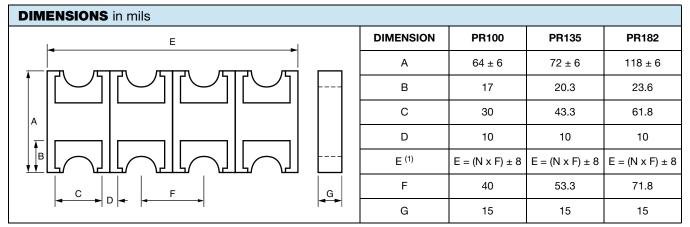


Number of Resistors: 2 to 8  $R_1 = R_2 = .... R_8$ 

| TEST                           | SPECIFICATIONS          | CONDITIONS          |  |
|--------------------------------|-------------------------|---------------------|--|
| Material                       | Passivated nichrome     | -                   |  |
| Pin/Lead Number                | -                       | -                   |  |
|                                | 100 Ω to 200 kΩ (PR100) |                     |  |
| Resistance Range               | 100 Ω to 300 kΩ (PR135) | -                   |  |
| · ·                            | 100 Ω to 1 MΩ (PR182)   |                     |  |
| CR: Absolute                   | ± 10 ppm/°C             | ` '                 |  |
| TCR: Tracking                  | ± 2 ppm/°C              | - 55 °C to + 125 °C |  |
| Tolerance: Absolute            | ± 0.1 % to ± 10 %       |                     |  |
| Гolerance: Ratio               | ± 0.02 % to ± 0.1 %     | =                   |  |
|                                | 100 mW (PR100)          |                     |  |
| Power Rating: Resistor         | 125 mW (PR135)          | At + 70 °C          |  |
|                                | 200 mW (PR182)          |                     |  |
| Power Rating: Package          | -                       | -                   |  |
| Stability: Absolute            | -                       | -                   |  |
| Stability: Ratio               | -                       | -                   |  |
| /oltage Coefficient            | ≤ 0.1 ppm/V             | -                   |  |
|                                | 35 V (PR100)            |                     |  |
| Working Voltage                | 75 V (PR135)            | -                   |  |
|                                | 100 V (PR182)           |                     |  |
| Operating Temperature Range    | - 55 °C to + 125 °C     | -                   |  |
| Storage Temperature Range      | - 55 °C to + 150 °C     | -                   |  |
| loise                          | ≤ - 30 dB               | -                   |  |
| Thermal EMF                    | -                       | -                   |  |
| Shelf Life Stability: Absolute | -                       | -                   |  |
| Shelf Life Stability: Ratio    | -                       | -                   |  |



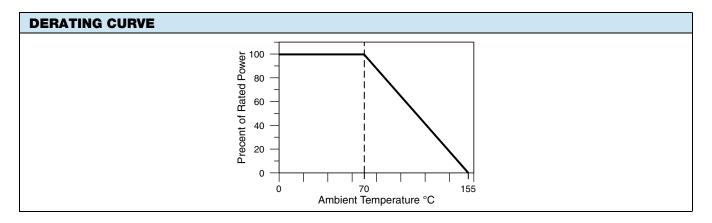
## Vishay Dale Thin Film



### **Notes**

- ± 2 mils unless specified
- (1) Where "N" = Number of resistors

| MECHANICAL SPECIFICATIONS |                                  |  |
|---------------------------|----------------------------------|--|
| Substrate                 | Alumina 99.6 %                   |  |
| Technology                | Thin Film                        |  |
| Film                      | Passivated nichrome              |  |
| Terminations              | Solderable gold (Au) over nickel |  |



## **PACKAGING**

Waffle-pack or tape and reel

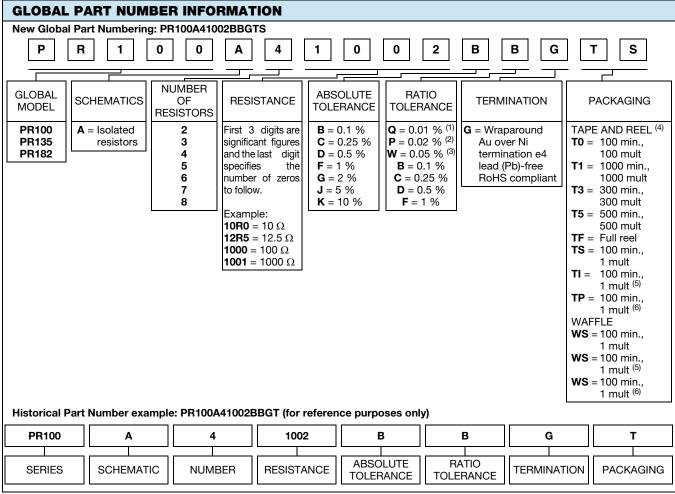
## **MARKING**

On the primary package, printed information includes Vishay trademark series and model, schematic number of resistors, ohmic value, absolute tolerance, ratio tolerance, type of termination



www.vishay.com

Vishay Dale Thin Film



### Notes

- (1) 10 k $\Omega$ , up to 4 resistors
- $^{(2)}$  > 1 k $\Omega$ , max. 4 resistors
- $^{(3)}~>$  100  $\Omega,$  up to 8 resistors
- (4) Please refer to below table for tape and reel availability
- (5) Item single lot date code
- (6) Package unit single lot date code

| TAPE AND REEL AVAILABILITY |           |           |           |  |
|----------------------------|-----------|-----------|-----------|--|
| NUMBER OF RESISTORS        | PR100     | PR135     | PR182     |  |
| 2                          | Available | Available | Available |  |
| 3                          | ••        | Available | ••        |  |
| 4                          | Available | Available | Available |  |
| 5                          | ••        | Available | Available |  |
| 6                          | Available | Available | ••        |  |
| 7                          | ••        | Available | ••        |  |
| 8                          | Available | ••        | ••        |  |

### Note

•• Not available, consult factory



## **Legal Disclaimer Notice**

Vishay

## **Disclaimer**

ALL PRODUCT, PRODUCT SPECIFICATIONS AND DATA ARE SUBJECT TO CHANGE WITHOUT NOTICE TO IMPROVE RELIABILITY, FUNCTION OR DESIGN OR OTHERWISE.

Vishay Intertechnology, Inc., its affiliates, agents, and employees, and all persons acting on its or their behalf (collectively, "Vishay"), disclaim any and all liability for any errors, inaccuracies or incompleteness contained in any datasheet or in any other disclosure relating to any product.

Vishay makes no warranty, representation or guarantee regarding the suitability of the products for any particular purpose or the continuing production of any product. To the maximum extent permitted by applicable law, Vishay disclaims (i) any and all liability arising out of the application or use of any product, (ii) any and all liability, including without limitation special, consequential or incidental damages, and (iii) any and all implied warranties, including warranties of fitness for particular purpose, non-infringement and merchantability.

Statements regarding the suitability of products for certain types of applications are based on Vishay's knowledge of typical requirements that are often placed on Vishay products in generic applications. Such statements are not binding statements about the suitability of products for a particular application. It is the customer's responsibility to validate that a particular product with the properties described in the product specification is suitable for use in a particular application. Parameters provided in datasheets and/or specifications may vary in different applications and performance may vary over time. All operating parameters, including typical parameters, must be validated for each customer application by the customer's technical experts. Product specifications do not expand or otherwise modify Vishay's terms and conditions of purchase, including but not limited to the warranty expressed therein.

Except as expressly indicated in writing, Vishay products are not designed for use in medical, life-saving, or life-sustaining applications or for any other application in which the failure of the Vishay product could result in personal injury or death. Customers using or selling Vishay products not expressly indicated for use in such applications do so at their own risk. Please contact authorized Vishay personnel to obtain written terms and conditions regarding products designed for such applications.

No license, express or implied, by estoppel or otherwise, to any intellectual property rights is granted by this document or by any conduct of Vishay. Product names and markings noted herein may be trademarks of their respective owners.

## **Material Category Policy**

Vishay Intertechnology, Inc. hereby certifies that all its products that are identified as RoHS-Compliant fulfill the definitions and restrictions defined under Directive 2011/65/EU of The European Parliament and of the Council of June 8, 2011 on the restriction of the use of certain hazardous substances in electrical and electronic equipment (EEE) - recast, unless otherwise specified as non-compliant.

Please note that some Vishay documentation may still make reference to RoHS Directive 2002/95/EC. We confirm that all the products identified as being compliant to Directive 2002/95/EC conform to Directive 2011/65/EU.

Vishay Intertechnology, Inc. hereby certifies that all its products that are identified as Halogen-Free follow Halogen-Free requirements as per JEDEC JS709A standards. Please note that some Vishay documentation may still make reference to the IEC 61249-2-21 definition. We confirm that all the products identified as being compliant to IEC 61249-2-21 conform to JEDEC JS709A standards.

Revision: 02-Oct-12 Document Number: 91000