Product data sheet

Power

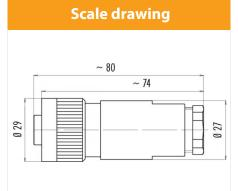


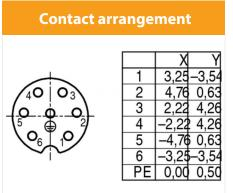
Product description Contacts: 6+PE, female cable connector with pinch ring, PG 13.5, with VDE, ETS, UL approval, screw

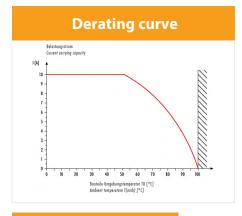
Area RD24 Power Series 692/693

Order number 99 4218 14 07

Illustration







You can find the component part drawing and assembly instructions on the next page.

Technical data

General values

Connector design Connector locking system Termination Wire gauge (mm) Wire gauge (AWG) Cable outlet Upper limit temperature Lower limit temperature female cable connector bolted screw clamp max. 1,5 mm² max. 16 10,0 - 12,0 mm 100 °C -40 °C

Cable data

Approval 1 Approval 2 Approval 3 UL ESTI+ VDE

Electrical values

Rated voltage
Rated impulse voltage
Pollution degree
Overvoltage category
Insulating material group
Rated current (40 °C)
Volume resistivity
EMC compliance
Degree of protection
Mechanical operation

III 10 A (8 A UL) ≤ 5 mΩ Shielding is not possible IP67 > 500 Mating cycles

250 V

4000 V

Ш

Material

Contact material Contact plating Contact body material CuSn (bronze) Ag (silver) PBT (UL 94 V-0)

Product data sheet

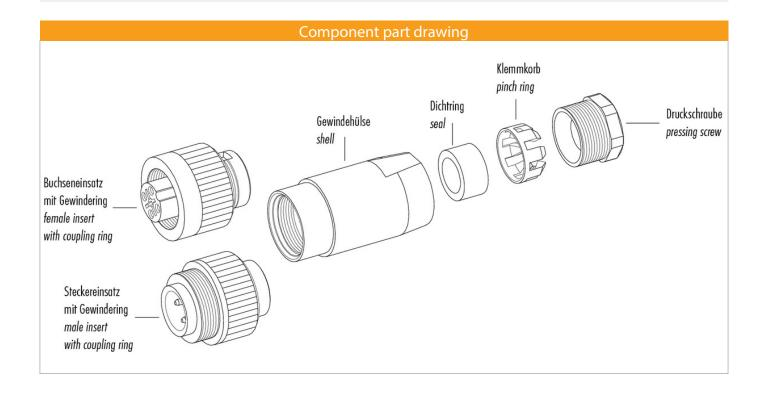
Power

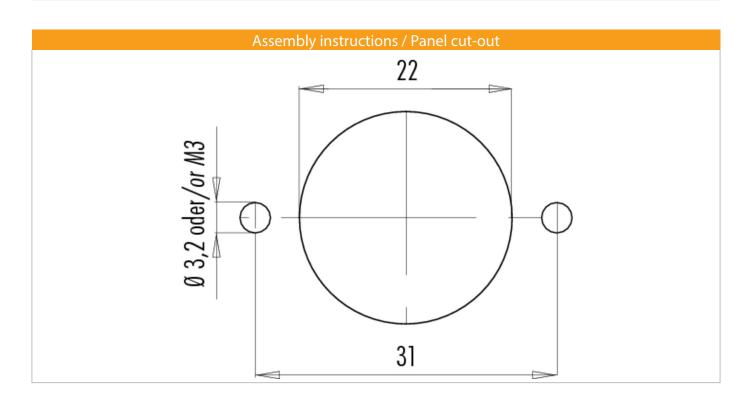


Product description Contacts: 6+PE, female cable connector with pinch ring, PG 13.5, with VDE, ETS, UL approval, screw

rea RD24 Power Series 692/693

Order number 99 4218 14 07







Product data sheet

Power



Product description Contacts: 6+PE, female cable connector with pinch ring, PG 13.5, with VDE, ETS, UL approval, screw

Area RD24 Power Series 692/693

Order number 99 4218 14 07

Sicherheitshinweise

The connector must not be connected or separated under load. Non-observance and incorrect use can result in personal injury.

The connectors are designed for use in plant, control system and electrical equipment. The end user is responsible for checking whether the connectors are suitable for use in other applications.

To prevent the connector being opened unintentionally when used in electrical circuits containing hazardous life parts, the thread between the housing and the connector head must be secured using a suitable cyanoacrylate adhesive. This does not apply to connectors used in SELV and PELV circuits according to IEC 61140 (EN 61140, VDE 0140-1)

Connectors used in electrical circuits containing hazardous life parts must only be assembled and used by or under the supervision of persons with the requisite electrotechnical training, taking the applicable regulations and standards into account.

Connectors with degree of protection IP 67 and IP 68 are not suitable for use under water. When used outdoors, the connectors must be separately protected against corrosion. For further information about IP degrees of protection refer to 'Technical support' in the Download Centre.

To lock the cable connector to the equipment connector, the threaded ring is tightened until it is 'finger-tight' (approx. 50 cNm).