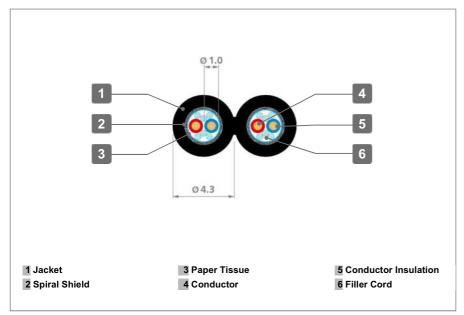

# Y-adapter audio cable 3.0mtr RYPC030

## YPK420 Microphone cable

Twin Microphone Cable, O.D. 4.3 mm, 0.22 mm<sup>2</sup> / AWG 24





## MECHANICAL SPECIFICATION

Composition of conductor	28 x 0.10 mm / 28 x AWG 38 bare annealed copper, OFC standard
Conductor insulation	LD-PE Ø 1.0 mm
Conductor color	Red & Blue
Composition of core	2 twisted cores 40 mm one turn, left hand
Spiral shield	56 x 0.10 mm bare annealed copper, OFC standard Coverage > 90 %
Overall jacket material	PVC with restricted Substance: Cadmium: <5 PPM ("Cadmium free") Lead: <50 PPM Mercury: <2 PPM Chromium: Not contained
Jacket colour	Black (other colours on request)
Overall diameter	Ø 4.3 mm tolerance: +/- 0.2 mm
Working temperature - Mobile - Fixed	-5 °C to +70 °C -20 °C to +70 °C
Cable Printing	- Standard cable print - Customer cable print on request

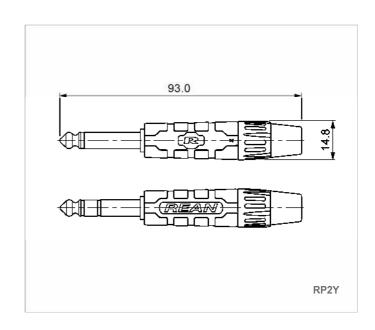
### **ELECTRICAL SPECIFICATION**

≤ 80 m∧/m - 20 °C
$\leq$ 40 m $_{\wedge}$ / m - 20 °C
> 1 $G_{\land}$ / km - 20 °C, 500 $V_{DC}$
$\leq$ 80 pF/m – 1 KHz
≤ 140 pF / m – 1 KHz
500 V eff – 50 Hz, 1 Minute
1.000 V eff – 50 Hz, 1 Minute

# 2 x 1/4" Phone Plugs, 2-pole

### **Y Series**





### FEATURES

- Slim and ergonomic design space saving and convenient to handle
- Rugged zinc diecast shell long lasting and reliable
- Chuck type strain relief best cable retention, easy to assemble
- Rubber boot kink protection guarantees best cable protection and offers long cable life

### CONNECTOR

Туре No.	Description
RP2Y	1/4" plug, 2-pole, nickel plated housing and nickel plated plugfinger



# TECHNICAL DATA

ELECTRICAL		lear state of the
Contact resistance		< 10 m∧
Dielectric strength		> 1 kV dc
Insulation resistance	- initial	> 1 G∧
	- after damp heat test	> 0.1 G∧

MECHANICAL	
Lifetime	> 1'000 mating cycles
Lateral load capacity	> 4 Nm
Strain relief force	> 70 N
Cable O.D. range	4.0 - 7.0 mm
Wiring type	Soldering
Max. wire size	1 mm²/ AWG 18

MATERIAL	
Shell (housing)	Zinc diecast
Shell plating	Nickel
Insert	Nylon
Contacts	Brass
Contact plating	Ni
Strain relief (chuck)	POM
Bushing	Nylon
Boot	PVC

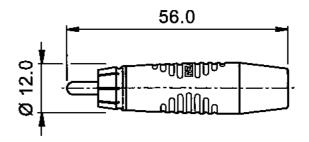
ENVIRONMENTAL	
Operating temperature	-20 °C to +70 °C
Solderability	Complies with IEC 68-2-20

Datasubject to change



# 2 x Phono "RCA / Cinch" Connector





### **FEATURES**

- Attractive and slim design with ergonomic finger groove space saving and convenient to handle
- Rugged zinc diecast shell long lasting and reliable
- Chuck type strain relief best cable retention, easy to assemble
- Gold plated contacts for best conductivity and durability
- Rubber boot kink protection guarantees best cable protection and offers long cable life

#### CONNECTOR

Type No.	Description
RF2C-AU-0	RCA plug, nickel shell, gold plated contacts, black boot
RF2C-AU-2	RCA plug, nickel shell, gold plated contacts, red boot



# TECHNICAL DATA

# ELECTRICAL

Rated current	depends on mating connector
Contact resistance	depends on mating connector
Insulation resistance	≥ 1 G∧
Dielectric strength	1 kV dc

# MECHANICAL

Lifetime	> 1'000 mating cycles
Insertion / withdrawal force	≤ <b>20</b> N / ≥ <b>10</b> N
Cable O.D.	4.0–6.0 mm

### MATERIAL

Contacts	Brass (CuZn39Pb3)
Contact plating	AU
Insert	PA 6 30% GR
Shell (housing)	ZnAI4Cu1
Shell (plating)	Ni
Strain relief	PA 6

## ENVIRONMENTAL

Operating temperature	-20°C to +70°C
Solderability	complies with IEC68-2-20

Data subject to change withou

