

Double Motor

Sit-stand table height adjustment is made through a twin motor for fast, fluid and natural movement of the 25mm table tops with a maximum weight loading of 160kg



Three Part Frame

The three tiered leg column offers adjustability from 675mm to 1300mm with a low noise level of 39db to provide all the health benefits of periodic standing




Table Tops

Featuring durable 25mm melamine table tops available in 5 finish options, which can be extended with additional tables in the same size and colour for a table to fit any boardroom size



Integrated Technology

Using the latest technology, Elev8² height adjustable boardroom tables can be transformed into interactive and inspiring workspaces using integrated power and data modules



Finish Options

Table tops available in Beech, Maple, Oak, Walnut and White. Frames available in Black, Silver and White

Tops



Frames



Elev8² Touch - Boardroom tables

Rectangular Boardroom Table



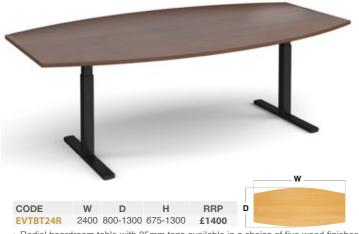
- Powerful twin motors raise and lower the table top at a 39db noise level

Rectangular Boardroom Table



- Rectangular table 2000mm long with adjustability from 675mm-1300mm
- · Powerful twin motors raise and lower the table top at a 39db noise level

Radial Boardroom Table



- Radial boardroom table with 25mm tops available in a choice of five wood finishes
- · Powerful twin motors raise and lower the table top at a 39db noise level

Add-on Unit



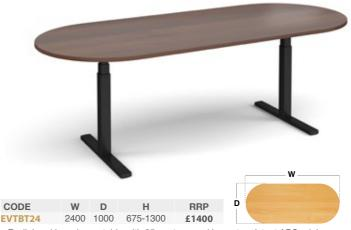
- Extend into a modular boardroom table system with single add-on unit and brackets
- The three base columns of the straight and add-on table stay perfectly synched

Add-on Unit



- Extend into a modular boardroom table system with single add-on unit and brackets
- The three base columns of the straight and add-on table stay perfectly synched

Radial End Boardroom Table



- Radial end boardroom table with 25mm tops and impact resistant ABS edging
- Powerful twin motors raise and lower the table top with a max weight loading of 160kg





