
Product datasheet Characteristics

XPEB311

single foot switch - IP66 - with cover - plastic - blue - 2 NC + 2 NO



Main

Main		ă
Range of product	Harmony XPE	s tor s
Product or component type	Foot switch	duct
Material	Plastic	se pro
Foot switch type	Single foot switch	of thes
Device short name	XPEB	ollty o
Provided equipment	Cover	rellab
Trigger mechanism	Without trigger mechanism	iy or
Contacts operation	1 step	ııtabılıt
Contacts type and composition	2 NC + NO	ng sr
Colour	Blue	Ē

Complementary

Positive opening	With conforming to EN/IEC 60947-5-1 appendix K
Connections - terminals	Screw clamp terminal : <= 1 x 2.5 mm² with or without cable end Screw clamp terminal : <= 2 x 1.5 mm² with or without cable end
Mechanical durability	10000000 cycles
[le] rated operational current	3 A, 240 V, AC-15, A300 0.27 A, 250 V, DC-13, Q300 conforming to EN/IEC 60947-5-1 appendix A
[Ui] rated insulation voltage	300 V conforming to CSA C22.2 No 14 500 V, degree of pollution: 3 conforming to EN/IEC 60947-1 500 V, degree of pollution: 3 conforming to NF C 20-040 group C 500 V, degree of pollution: 3 conforming to VDE 0110 group C 300 V conforming to UL 508
[Uimp] rated impulse withstand voltage	6 kV conforming to EN/IEC 60947-1
Resistance across terminals	<= 25 MOhm conforming to IEC 60255-7 category 3 <= 25 MOhm conforming to NF C 93-050 method A
Short circuit protection	10 A by cartridge fuse type gG conforming to EN/IEC 60947-5-1 10 A by cartridge fuse type gG conforming to VDE 0660-200
Rated operational power in W	10 W DC-13, operating rate: 60 cyc/mn, 5000000 cycles, 24 V, load factor: 0.5 conforming to EN/IEC 60947-5-1 appendix C

4 W DC-13, operating rate: 60 cyc/mn, 5000000 cycles, 120 V, load factor: 0.5 conforming to EN/IEC 60947-5-1 appendix C 7 W DC-13, operating rate: 60 cyc/mn, 5000000 cycles, 48 V, load factor: 0.5 conforming to EN/IEC 60947-5-1 appendix C

Product weight	0.69 kg

Environment

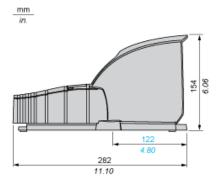
Standards	NF E 09-031
Product certifications	CSA
	UL
Protective treatment	TH
Ambient air temperature for operation	-2570 °C
Ambient air temperature for storage	-4070 °C
Vibration resistance	5 gn (f = 10500 Hz) conforming to IEC 60068-2-6
Shock resistance	30 gn conforming to IEC 60068-2-27
Overvoltage category	Class II conforming to EN/IEC 61140
	Class II conforming to NF C 20-030
IP degree of protection	IP66 conforming to IEC 60529

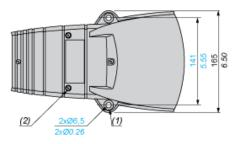
Contractual warranty

Warranty period	18 months

Plastic Foot Switch with Protective Cover

Dimensions






- (1) Ø 16 x 4 counterbored hole.
- (2) 4 cover fixing screws: stainless steel. Tightening torque: 1 N.m.

Electrical Durability of Contacts

AC-15 Utilization Category

Operating rate: 3600 operating cycles/hour. Load factor: 0.5.

Inductive circuit:



X Current in A

Y Millions of operating cycles

DC-13 Utilization Category

Refer to the product characteristic "Operational power in W".