
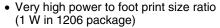
Vishay Dale




Power Metal Strip[®] Resistors, Very High Power (1 W) Low Value (down to 0.001 Ω), Surface Mount



FEATURES









• Proprietary processing technique produces extremely low resistance values (down to $0.001~\Omega$)

COMPLIANT

GREEN
(5-2008)**

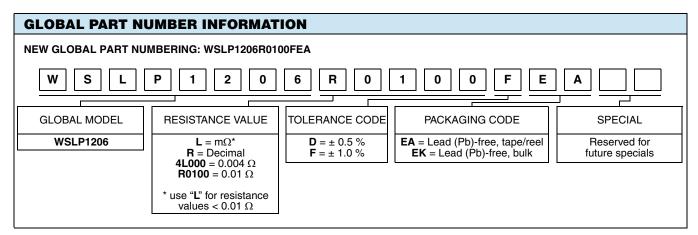
- · All welded construction
- Solid metal Nickel-Chrome or Manganese-Copper alloy resistive element with low TCR (< 20 ppm/°C)
- Very low inductance 0.5 nH to 5 nH
- Excellent frequency response to 50 MHz
- Low thermal EMF (< 3 μV/°C)
- Compliant to RoHS directive 2002/95/EC

STANDARD ELECTRICAL SPECIFICATIONS				
GLOBAL MODEL	POWER RATING P _{70 °C} W	RESISTANCE RANGE Ω		WEIGHT (typical)
		± 0.5 %	± 1.0 %	g/1000 pieces
WSLP1206	1.0	0.01 to 0.05	0.001 to 0.05	16.2

TECHNICAL SPECIFICATIONS			
PARAMETER	UNIT	WSLP 1206	
Temperature Coefficient	ppm/°C	\pm 275 for 1 m Ω to 2.9 m Ω , \pm 150 for 3 m Ω to 4.9 m Ω \pm 110 for 5 m Ω to 6.9 m Ω , \pm 75 for 7 m Ω to 50 m Ω	
Operating Temperature Range	°C	- 65 to + 170	
Maximum Working Voltage	V	$(P \times R)^{1/2}$	

Note

Part Marking: Value



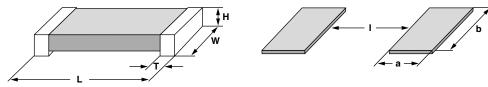
^{**} Please see document "Vishay Material Category Policy": www.vishay.com/doc?99902



Power Metal Strip[®] Resistors, Very High Power (1 W) Low Value (down to 0.001 Ω), Surface Mount

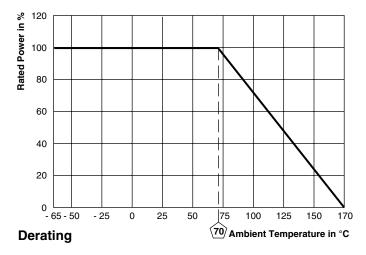
Vishay Dale

DIMENSIONS



MODEL	RESISTANCE RANGE (Ω)	DIMENSIONS in inches [millimeters]				
		L	W	Н	Т	
WSLP1206	0.001 to 0.0019	0.126 ± 0.010 [3.2 ± 0.254]	0.063 ± 0.010 [1.6 ± 0.254]	0.025 ± 0.010 [0.635 ± 0.254]	0.041 ± 0.010 [1.04 ± 0.254]	
	0.002 to 0.0059	0.126 ± 0.010 [3.2 ± 0.254]	0.063 ± 0.010 [1.6 ± 0.254]	0.025 ± 0.010 [0.635 ± 0.254]	0.025 ± 0.010 [0.635 ± 0.254]	
	0.006 to 0.050	0.126 ± 0.010 [3.2 ± 0.254]	0.063 ± 0.010 [1.6 ± 0.254]	0.025 ± 0.010 [0.635 ± 0.254]	0.020 ± 0.010 [0.508 ± 0.254]	

MODEL	RESISTANCE RANGE (Ω)	SOLDER PAD DIMENSIONS in inches [millimeters]		
		а	b	1
WSLP1206	0.001 to 0.05	0.062 [1.57]	0.070 [1.78]	0.030 [0.76]



PERFORMANCE				
TEST	CONDITIONS OF TEST	TEST LIMITS		
Thermal Shock	- 55 °C to + 150 °C, 1000 cycles, 15 min at each extreme	± (0.5 % + 0.0005 Ω) ΔR		
Low Temperature Operation	- 65 °C for 45 min	\pm (0.5 % + 0.0005 Ω) ΔR		
High Temperature Exposure	1000 h at + 170 °C	± (1.0 % + 0.0005 Ω) ΔR		
Bias Humidity	+ 85 °C, 85 % RH, 10 % Bias, 1000 h	$\pm (0.5 \% + 0.0005 \Omega) \Delta R$		
Mechanical Shock	100 g's for 6 ms, 5 pulses	\pm (0.5 % + 0.0005 Ω) ΔR		
Vibration	Frequency varied 10 Hz to 2000 Hz in 1 min, 3 directions, 12 h	\pm (0.5 % + 0.0005 Ω) ΔR		
Load Life	1000 h at 70 °C, 1.5 h "ON", 0.5 h "OFF"	± (1.0 % + 0.0005 Ω) ΔR		
Resistance to Solder Heat	+ 260 °C Solder, 10 s to 12 s dwell, 25 mm/s emergence	\pm (0.5 % + 0.0005 Ω) ΔR		
Moisture Resistance	MIL-STD-202, Method 106, 0 % power, 7b not required	$\pm (0.5 \% + 0.0005 \Omega) \Delta R$		

PACKAGING				
MODEL	REEL			
	TAPE WIDTH	DIAMETER	PIECES/REEL	CODE
WSLP1206	8 mm/Embossed Plastic	178 mm/7"	4000	EA

Note

[•] Embossed Carrier Tape per EIA-481-2



Vishay

Disclaimer

All product specifications and data are subject to change without notice.

Vishay Intertechnology, Inc., its affiliates, agents, and employees, and all persons acting on its or their behalf (collectively, "Vishay"), disclaim any and all liability for any errors, inaccuracies or incompleteness contained herein or in any other disclosure relating to any product.

Vishay disclaims any and all liability arising out of the use or application of any product described herein or of any information provided herein to the maximum extent permitted by law. The product specifications do not expand or otherwise modify Vishay's terms and conditions of purchase, including but not limited to the warranty expressed therein, which apply to these products.

No license, express or implied, by estoppel or otherwise, to any intellectual property rights is granted by this document or by any conduct of Vishay.

The products shown herein are not designed for use in medical, life-saving, or life-sustaining applications unless otherwise expressly indicated. Customers using or selling Vishay products not expressly indicated for use in such applications do so entirely at their own risk and agree to fully indemnify Vishay for any damages arising or resulting from such use or sale. Please contact authorized Vishay personnel to obtain written terms and conditions regarding products designed for such applications.

Product names and markings noted herein may be trademarks of their respective owners.

Document Number: 91000 Revision: 18-Jul-08

www.vishay.com