



the sensor people





Figure can vary

Part no.: 50119734 CML720i-R05-1600.A/L-M12 Light curtain receiver







Contents

- Technical data
- Dimensioned drawings
- Electrical connection
- Operation and display
- Suitable transmitters
- · Part number code
- Notes
- Accessories



Technical data

Basic data			
Series	720		
Operating principle	Throughbeam principle		
Device type	Receiver		
Contains	2x BT-NC sliding block		
Application	Object measurement		
триссион	Short measurement		
Special design			
Special design	Crossed-beam scanning		
	Diagonal-beam scanning Parallel-beam scanning		
Optical data			
Operating range	Guaranteed operating range		
Operating range	0.1 3.5 m		
Operating range Operating range limit	Typical operating range		
Operating range limit Operating range limit	0.1 4.5 m		
Measurement field length	1,600 mm		
Number of beams	320 Piece(s)		
Beam spacing	5 mm		
Measurement data			
Minimum object diameter	10 mm		
Protective circuit	Polarity reversal protection Short circuit protected Transient protection		
Performance data			
Supply voltage U _B	18 30 V , DC		
Residual ripple	0 15 % , From U _B		
Open-circuit current	0 350 mA , The specified values refer to the entire package consisting of transmitter and receiver.		
Inputs/outputs selectable			
Output current, max.	100 mA		
Input resistance	6,000 Ω		
Number of inputs/outputs selectable	4 Piece(s)		
Туре	Inputs/outputs selectable		
Voltage type, outputs	DC		
Switching voltage, outputs	Typ. U _B / 0 V		
Voltage type, inputs	DC		
Switching voltage, inputs	high: ≥6V low: ≤4V		
Input/output 1			
Activation/disable delay	0 1 ms		
Timing			
Readiness delay	400 ms		
Cycle time	10 ms		
Poppopo timo por boam	20 μο		

30 µs

Response time per beam



Interface			
Туре	IO-Link		
IO-Link	IO-LIIIK		
COM mode	COM2		
Specification	V1.0.1		
Openication	V1.0.1 V1.1		
Min. cycle time	COM2 = 2.3 ms		
Service interface			
Туре	IO-Link		
IO-Link			
Function	Configuration via software		
	Service		
Connection			
Number of connections	2 Piece(s)		
Plug outlet	Axial		
Connection 1			
Function	Configuration interface Signal IN		
	Signal OUT		
	Voltage supply		
Type of connection	Connector		
Thread size	M12		
Type	Male		
Material	Metal		
No. of pins	8 -pin		
Encoding	A-coded		
Connection 2			
Function	Connection to transmitter		
Type of connection	Connector		
Thread size	M12		
Type	Female		
Material	Metal		
No. of pins	5 -pin		
Encoding	A-coded		
Mechanical data			
Design	Cubic		
Dimension (W x H x L)	29 mm x 35.4 mm x 1,675 mm		
Housing material	Metal , Aluminum		
Lens cover material	Plastic		
Net weight	1,750 g		
Housing color	Silver		
Type of fastening	Groove mounting		
- 7F - 31 . marrorg	Via optional mounting device		
Operation and display			
Type of display	LED OLED display		
Number of LEDs	2 Piece(s)		

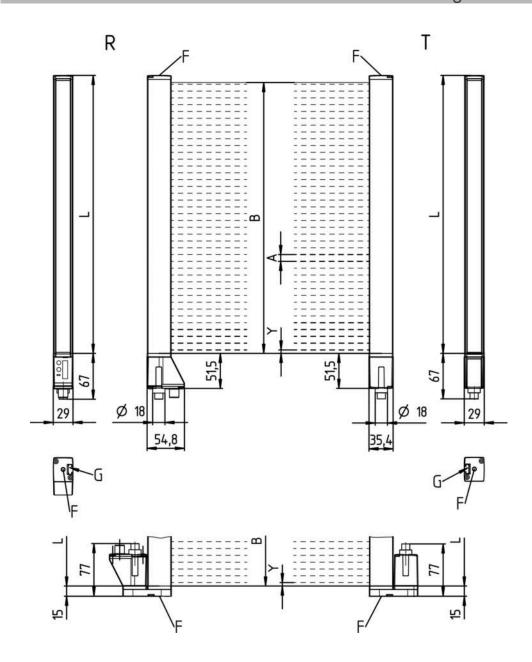


Software Teach-in		
Membrane keyboard		
-30 60 °C		
-40 70 °C		
IP 65		
III		
c CSA US		
IEC 60947-5-2		
90314990		
27270910		
27270910	27270910	
EC002549	EC002549	
EC002549	EC002549	
	-30 60 °C -40 70 °C IP 65 III c CSA US IEC 60947-5-2 90314990 27270910 27270910 EC002549	

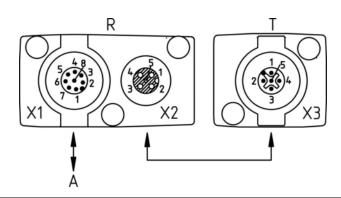
Dimensioned drawings

All dimensions in millimeters





- A Beam spacing 5 mm B Measurement field length 1600 mm
- F M6 thread
- G Fastening groove L Profile length 1608 mm
- T Transmitter
- R Receiver
- Y 2.5 mm



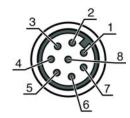


APWR / SW IN/OUT

Electrical connection

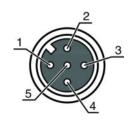
Connection 1		
Function	Configuration interface Signal IN Signal OUT Voltage supply	
Type of connection	Connector	
Thread size	M12	
Туре	Male	
Material	Metal	
No. of pins	8 -pin	
Encoding	A-coded	

Pin	Pin assignment
1	V+
2	101
3	GND
4	IO-Link
5	102
6	103
7	104
8	GND



Connection 2		
Function	Connection to transmitter	
Type of connection	Connector	
Thread size	M12	
Туре	Female	
Material	Metal	
No. of pins	5 -pin	
Encoding	A-coded	

Pin	Pin assignment
1	FE/SHIELD
2	V+
3	GND
4	RS 485 Tx+
5	RS 485 Tx-





Operation and display

LEDs

LED	Display	Meaning
1	Green, continuous light	Operational readiness
	Green, flashing	Teach / error
		Measurement frequency display
2	Yellow, continuous light	Light path free, with function reserve
	Yellow, flashing	No function reserve
	Off	Object detected

Suitable transmitters

Part no.	Designation	Article	Description
50119387	CML720i- T05-1600.A-M12	Light curtain transmitter	Operating range: 0.1 3.5 m Connection: Connector, M12, Axial, 5 -pin

Part number code

Part designation: CML7XXi-YZZ-AAAA.BCCCDDD-EEEFFF

CML	Operating principle: Measuring light curtain		
7XXi	Series: 720i: 720i series 730i: 730i series		
Y	Device type: T: transmitter R: receiver		
ZZ	Beam spacing: 05: 5 mm 10: 10 mm 20: 20 mm 40: 40 mm		
AAAA	Measurement field length [mm], dependent on beam spacing		
В	Equipment: A: connector outlet, axial R: rear connector outlet		
ccc	Interface: L: IO-Link /CN: CANopen /PB: PROFIBUS /PN: PROFINET /CV: Analog current and voltage output /D3: RS 485 Modbus		
DDD	Special equipment: -PS: Power Setting		
EEE	Electrical connection: M12: M12 connector		
FFF	-EX: Explosion protection:		

N	_	40	
14	v	"	

A list with all available device types can be found on the Leuze electronic website at www.leuze.com.



Notes

Observe intended use!

- This product is not a safety sensor and is not intended as personnel protection.
- · The product may only be put into operation by competent persons.
- · Only use the product in accordance with its intended use.

For UL applications:

- · For UL applications, use is only permitted in Class 2 circuits in accordance with the NEC (National Electric Code).
- These proximity switches shall be used with UL Listed Cable assemblies rated 30V, 0.5A min, in the field installation, or equivalent (categories: CYJV/CYJV7 or PVVA/PVVA7)

Accessories

Connection technology - Connection cables

Part no.	Designation	Article	Description
50135128	KD S-M12-8A- P1-050	Connection cable	Connection 1: Connector, M12, Axial, Female, A-coded, 8 -pin Connection 2: Open end Shielded: Yes Cable length: 5,000 mm Sheathing material: PUR

Connection technology - Interconnection cables

Part no.	Designation	Article	Description
	KDS DN-M12-5A- M12-5A-P3-050	Interconnection cable	Suitable for interface: IO-Link, DeviceNet, CANopen Connection 1: Connector, M12, Axial, Female, A-coded, 5 -pin Connection 2: Connector, M12, Axial, Male, A-coded, 5 -pin Shielded: Yes Cable length: 5,000 mm Sheathing material: PUR

Mounting technology - Mounting brackets

Part no.	Designation	Article	Description
 50142900	BT 700M.5-2SET	Mounting device set	Contains: 2x mounting brackets, 1 teach template, 4 M6 x 10 screws Design of mounting device: Bracket mounting Fastening, at system: Through-hole mounting, T slotted hole Mounting bracket, at device: Screw type, Sliding block Type of mounting device: Rigid Material: Steel

Leuze electronic GmbH + Co. KG, In der Braike 1, 73277 Owen Phone: +49 7021 573-0, Fax: +49 7021 573-199



Mounting technology - Swivel mounts

	Part no.	Designation	Article	Description
EE.	429046	BT-2R1	set	Contains: 2x BT-R swivel mount, 1 cylinder for mounting on the light curtain Fastening, at system: Through-hole mounting Mounting bracket, at device: Clampable Type of mounting device: Turning, 360° Material: Metal, Plastic

	Part no.	Designation	Article	Description
16	50121098	SET MD12-US2-IL1.1 + Zub.		Interface: USB Connections: 2 Piece(s) Degree of protection: IP 20

Services

Part no.	Designation	Article	Description
S981001	CS10-S-110	Start-up support	Details: Performed at location of customer's choosing, duration: max. 10 hours. Conditions: Devices and connection cables are already mounted, price not including travel costs and, if applicable, accommodation expenses. Restrictions: No mechanical (mounting) and electrical (wiring) work performed, no changes (attachments, wiring, programming) to third-party components in the nearby environment.
S981005	CS10-T-110	Product training	Details: Location and content to be agreed upon, duration: max. 10 hours. Conditions: Price not including travel costs and, if applicable, accommodation expenses. Restrictions: Travel costs and accommodation expenses charged separately and according to expenditure.

Note

A list with all available accessories can be found on the Leuze electronic website in the Download tab of the article detailed page.