



the sensor people





Figure can vary

Part no.: 50123397 CML730i-R10-1280.R/D3-M12 Light curtain receiver





Contents

- Technical data
- . Dimensioned drawings
- Electrical connection
- · Operation and display
- Suitable transmitters
- · Part number code
- Notes
- Accessories



Technical data

Basic data		
Series	730	
Operating principle	Throughbeam principle	
Device type	Receiver	
Contains	Accessories for the use of the BT-2R1	
Application	Detection of transparent objects Object measurement	
Special design		
Special design	Crossed-beam scanning Diagonal-beam scanning Parallel-beam scanning	
Optical data		
Dperating range	Guaranteed operating range	
Operating range	0.3 9.5 m	
Operating range, transparent media	0.3 3.5 m	
Operating range limit	Typical operating range	
Operating range limit	0.2 12 m	
Measurement field length	1,280 mm	
Number of beams	128 Piece(s)	
Beam spacing	10 mm	
Measurement data		
Minimum object diameter	20 mm	
•		
Electrical data		
Protective circuit	Polarity reversal protection	
_	Short circuit protected Transient protection	
Performance data		
Supply voltage U _B	18 30 V , DC	
Residual ripple	$0 \dots 15 \%$, From U_B	
Open-circuit current	 270 mA , The specified values refer to the entire package consisting of transmitter and receiver. 	
Inputs/outputs selectable		
Number of inputs/outputs selectable	2 Piece(s)	
Туре	Inputs/outputs selectable	
Voltage type, outputs	DC	
Switching voltage, outputs	Typ. U _B / 0 V	
Switching voltage, inputs	high: ≥6V low: ≤4V	
Input/output 1		
Timing		
Cycle time	1.43 ms	
Response time per beam	10 µs	
Interface		



RS 485				
Function	Process			
Service interface				
Туре	IO-Link			
IO-Link				
Function	Configuration via software Service			
	Get vice			
Connection	2 Pierr(e)			
Number of connections	2 Piece(s)			
Plug outlet	Rear side			
Connection 1				
Function	Configuration interface Connection to transmitter			
	Signal IN			
	Signal OUT Voltage supply			
Type of connection	Connector			
Thread size	M12			
Туре	Male			
Material	Metal			
No. of pins	8 -pin			
Encoding	A-coded			
Connection 2				
Function	BUS IN			
	BUS OUT			
Type of connection	Connector			
Thread size	M12			
Туре	Female			
Material	Metal			
No. of pins	5 -pin			
Encoding	B-coded			
Mechanical data				
Design	Cubic			
Dimension (W x H x L)	29 mm x 35.4 mm x 1,303 mm			
Housing material	Metal , Aluminum			
Lens cover material	Plastic			
Net weight	1,500 g			
Housing color	Silver			
Type of fastening	Groove mounting			
	Via optional mounting device			
Operation and display	150			
Type of display	LED OLED display			
Number of LEDs	2 Piece(s)			
Type of configuration	Software Teach-in			
Operational controls	Membrane keyboard			



Ambient temperature, operation	-30 60 °C
Ambient temperature, storage	-40 70 °C

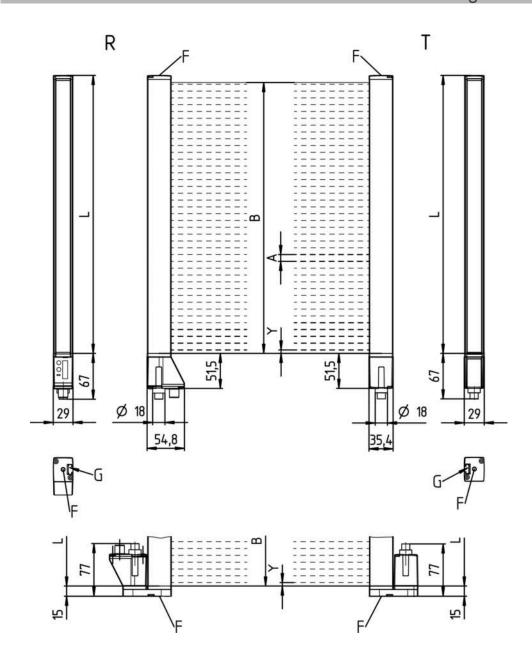
Certifications	
Degree of protection	IP 65
Protection class	III
Certifications	c CSA US
Standards applied	IEC 60947-5-2

Classification	
Customs tariff number	90314990
eCl@ss 8.0	27270910
eCl@ss 9.0	27270910
ETIM 5.0	EC002549
ETIM 6.0	EC002549

Dimensioned drawings

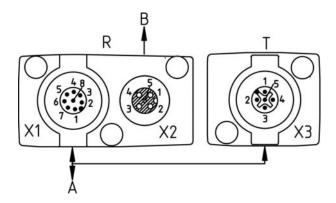
All dimensions in millimeters





- A Beam spacing 10 mm B Measurement field length 1280 mm
- F M6 thread
- G Fastening groove
- L Profile length 1288 mm
- T Transmitter
- R Receiver
- Y 5 mm



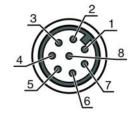


A PWR / SW IN/OUT B BUS IN / OUT

Electrical connection

Connection 1		
Function	Configuration interface Connection to transmitter Signal IN Signal OUT Voltage supply	
Type of connection	Connector	
Thread size	M12	
Туре	Male	
Material	Metal	
No. of pins	8 -pin	
Encoding	A-coded	

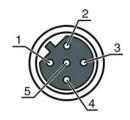
Pin	Pin assignment
1	V+
2	I/O 1
3	GND
4	IO-Link
5	I/O 2
6	RS 485 Tx+
7	RS 485 Tx+
8	FE/SHIELD



Connection 2	
Function	BUS IN BUS OUT
Type of connection	Connector
Thread size	M12
Туре	Female
Material	Metal
No. of pins	5 -pin
Encoding	B-coded



Pin	Pin assignment
1	V+
2	Tx-
3	PB GND
4	Tx+
5	FE/SHIELD



Operation and display

LEDs

LED	Display	Meaning
1	Green, continuous light	Operational readiness
	Green, flashing	Teach / error
		Measurement frequency display
2	Yellow, continuous light	Light path free, with function reserve
	Yellow, flashing	No function reserve
	Off	Object detected

Suitable transmitters

Part no.	Designation	Article	Description
50118956		Light curtain transmitter	Operating range: 0.3 9.5 m Connection: Connector, M12, Rear side, 5 -pin

Part number code

Part designation: CML7XXi-YZZ-AAAA.BCCCDDD-EEEFFF

CML	Operating principle: Measuring light curtain
7XXi	Series: 720i: 720i series 730i: 730i series
Y	Device type: T: transmitter R: receiver
ZZ	Beam spacing: 05: 5 mm 10: 10 mm 20: 20 mm 40: 40 mm
AAAA	Measurement field length [mm], dependent on beam spacing
В	Equipment: A: connector outlet, axial R: rear connector outlet



ccc	Interface: L: IO-Link /CN: CANopen //PB: PROFIBUS /PN: PROFINET /CV: Analog current and voltage output //D3: RS 485 Modbus			
DDD	Special equipment: -PS: Power Setting			
EEE	Electrical connection: M12: M12 connector			
FFF	-EX: Explosion protection:			

Note

A list with all available device types can be found on the Leuze electronic website at www.leuze.com.

Notes

Observe intended use!

- · This product is not a safety sensor and is not intended as personnel protection.
- The product may only be put into operation by competent persons.
- · Only use the product in accordance with its intended use.

For UL applications:

- For UL applications, use is only permitted in Class 2 circuits in accordance with the NEC (National Electric Code).
- These proximity switches shall be used with UL Listed Cable assemblies rated 30V, 0.5A min, in the field installation, or equivalent (categories: CYJV/CYJV7 or PVVA/PVVA7)

Accessories

Connection technology - Connection cables

Part no.	Designation	Article	Description
50132079	KD U-M12-5A- V1-050	Connection cable	Connection 1: Connector, M12, Axial, Female, A-coded, 5 -pin Connection 2: Open end Shielded: No Cable length: 5,000 mm Sheathing material: PVC

Leuze electronic GmbH + Co. KG, In der Braike 1, 73277 Owen Phone: +49 7021 573-0, Fax: +49 7021 573-199



Connection technology - Y distribution cables

	Part no.	Designation	Article	Description
	50118183	K-Y1 M12A-5m- M12A-S-PUR	Interconnection cable	Connection 1: Connector, M12, Axial, Female, A-coded, 5 -pin Connection 2: Connector, M12, Axial, Male, A-coded, 5 -pin Connection 3: Connector, M12, Axial, Female, A-coded, 8 -pin Shielded: Yes Cable length fork 1: 5,000 mm Cable length fork 2: 150 mm Sheathing material: PUR
	50123265	K-YPB M12A-5m- M12A-S-PUR	Interconnection cable	Suitable for interface: PROFIBUS DP Connection 1: Connector, M12, Axial, Male, B-coded, 5 -pin Connection 2: Connector, M12, Axial, Female, B-coded, 5 -pin Connection 3: Connector, M12, Axial, Male, B-coded, 5 -pin Shielded: Yes Cable length fork 1: 5,000 mm Cable length fork 2: 250 mm Sheathing material: PUR

Mounting technology - Mounting brackets

Part no.	Designation	Article	Description
50142900	BT 700M.5-2SET	Mounting device set	Contains: 2x mounting brackets, 1 teach template, 4 M6 x 10 screws Design of mounting device: Bracket mounting Fastening, at system: Through-hole mounting, T slotted hole Mounting bracket, at device: Screw type, Sliding block Type of mounting device: Rigid Material: Steel

Mounting technology - Swivel mounts

	Part no.	Designation	Article	Description
EE.	429046	BT-2R1	Mounting bracket set	Contains: 2x BT-R swivel mount, 1 cylinder for mounting on the light curtain Fastening, at system: Through-hole mounting Mounting bracket, at device: Clampable Type of mounting device: Turning, 360° Material: Metal, Plastic

Services

Part no.	Designation	Article	Description
S981001	CS10-S-110	Start-up support	Details: Performed at location of customer's choosing, duration: max. 10 hours. Conditions: Devices and connection cables are already mounted, price not including travel costs and, if applicable, accommodation expenses. Restrictions: No mechanical (mounting) and electrical (wiring) work performed, no changes (attachments, wiring, programming) to third-party components in the nearby environment.
S981005	CS10-T-110	Product training	Details: Location and content to be agreed upon, duration: max. 10 hours. Conditions: Price not including travel costs and, if applicable, accommodation expenses. Restrictions: Travel costs and accommodation expenses charged separately and according to expenditure.

Note

A list with all available accessories can be found on the Leuze electronic website in the Download tab of the article detailed page.