Ø12.7 mm (0.5") half inch panel mount LED indicators

DISTINCTIVE FEATURES

8 mm colored diffused epoxy lens or 8 mm water clear super bright LEDs

2VDC - 220VAC

(2.8 x 0.8) solder lug/faston terminals, pins or (200 mm long) wire terminations



1,40-027-1,809

ENVIRONMENTAL SPECIFICATIONS

• IP67 sealing option (EN60529)

• Operating & Storage Temperature Range: Rear plastic body: -30 °C to +65° C (-22 °F to +149 °F) Rear epoxy body: -40 °C to +85° C (-40 °F to +185 °F)



GENERAL SPECIFICATIONS

- Max Reverse Voltage: 5 V
- Viewing Angle: 30–100° (dependant on model)
- Life Expectancy: 100,000 hours
- Torque: 4 cNm (dependent on option)
- Maximum panel thickness 7 mm

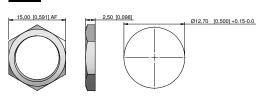


MATERIALS

• Plated brass bezel finished in bright chrome, black or satin grey and moulded polycarbonate rear body







1 × 28 UNEF 6H THREAD

The company reserves the right to change specifications without notice.

All LED characteristics are dependent upon environmental conditions. Therefore published data should be considered nominal and subject to variations.





Ø12.7 mm (0.5") half inch panel mount LED indicators

ELECTRICAL SPECIFICATIONS

	-				
LED COMPONENT SPECIFICATIONS					
	Prominent and Recessed	Flush	Forward Voltage		
HE Red	350 mcd	N/A	2.0 V		
Green	60 mcd	N/A	2.2 V		
Yellow	50 mcd	N/A	2.1 V		
Blue	800 mcd	330 mcd	3.3 V (Flush : 3.1 V)		
White	1,200 mcd	1.560 mcd	3.3 V (Flush : 3.1 V)		
Orange	100 mcd	N/A	2.2 V		
Bi-color (Typical) (Red/Green)	20/10 mcd	N/A	2.0 V/2.2 V		
Tri-color (Typical) (Red/Green/Yellow)	80/15/13 mcd	N/A	2.0 V/2.2 V/2.1 V		

Bi-color - The color is changed by reversing the polarity of the supply voltage. Tri-color - The indicator has red and green LEDs, when both connected yellow is produced.

	Voltage	Operating Voltage	Operating Current	
		(Min to Max)	(Typical All Types)	
	02 (No Resistor)	1.8 to 3.3 VDC	20 mA max	
	6 VDC	5.4 to 6.6 VDC	20 mA	
	12 VDC	10.8 to 13.2 VDC	20 mA	
	24 VDC	21.6 to 26.4 VDC	20 mA	
	28 VDC	25.2 to 30.8 VDC	20 mA	
	110 VAC	99 to 121 VAC	6 mA	
	220 VAC	207 to 235 VAC	3 mA	

* Customer to supply resistor for desired operating current.

SUPER BRIGHT LED INTENSITY

STANDARD LED INTENSITY

LED COMPONENT SPECIFICATIONS					
	Prominent and Recessed	Flush	Forward Voltage		
HE Red	3,000 mcd	N/A	2.2 V		
Green	8,000 mcd	N/A	3.3 V		
Yellow	1,100 mcd	N/A	2.0 V		
Blue	1,500mcd	N/A	3.3 V		
White	1,200 mcd	N/A	3.3 V		
Orange	2,000 mcd	N/A	2.2 V		

HYPER BRIGHT LED INTENSITY

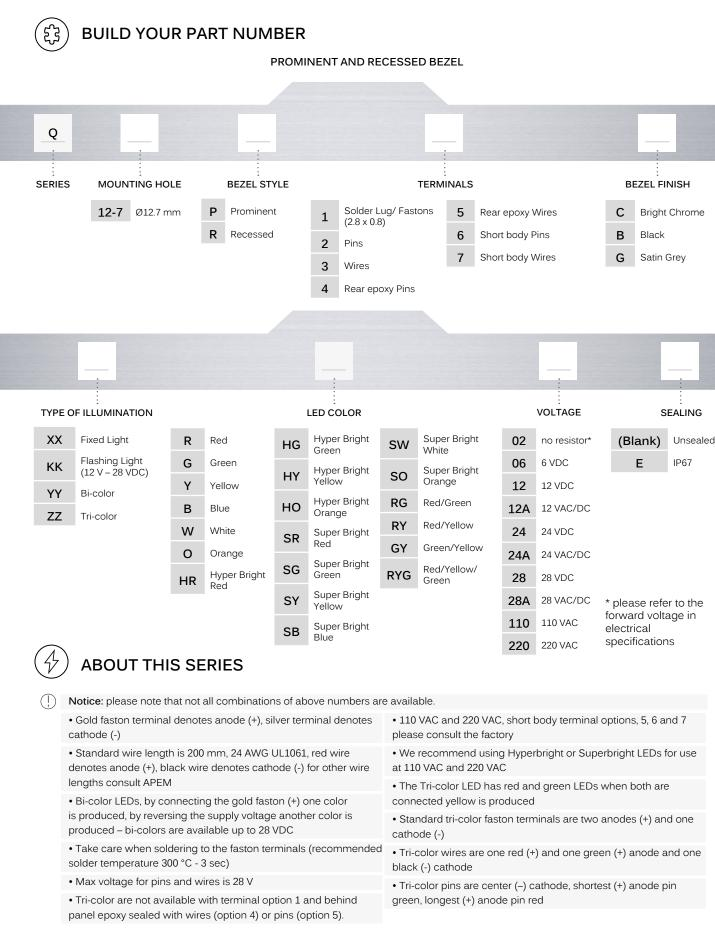
LED COMPONENT SPECIFICATIONS					
	Prominent and Recessed	Flush	Forward Voltage		
HE Red	N/A	1,120 mcd	2.2 V		
Green	N/A	1,560 mcd	3.3 V		
Yellow	N/A	1,120 mcd	2.0 V		
Orange	N/A	1,120 mcd	2.2 V		

- The operating voltage must not be exceeded by more that 10% as this will result in reduced life expectancy
- Luminous intensity is measured at 20 mA on a discrete LED unless otherwise stated.
- Luminous intensities and color shades of white LEDs may vary within a batch.
- Luminous intensity will be reduced with lower operating current.

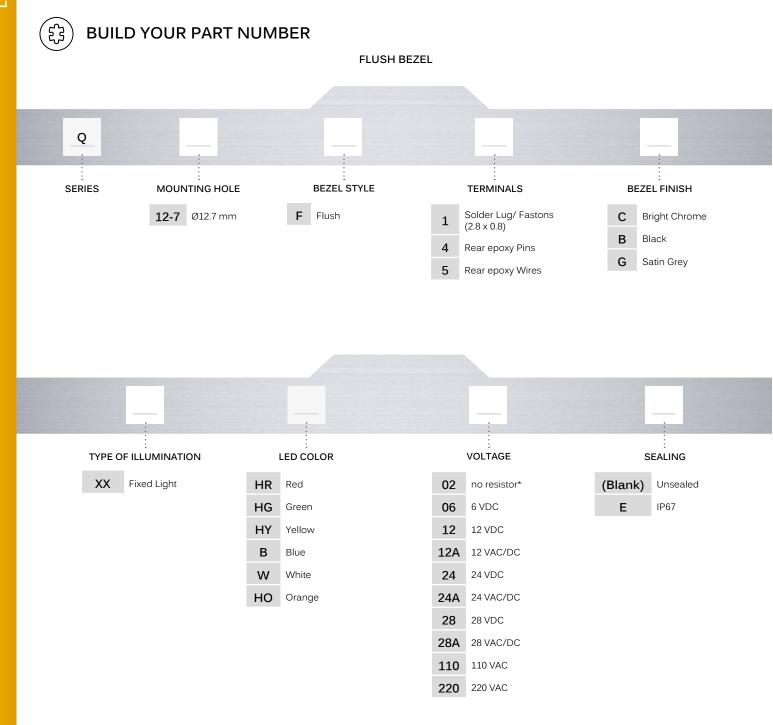
VDEN

Q12-7 series

Ø12.7 mm (0.5") half inch panel mount LED indicators



Ø12.7 mm (0.5") half inch panel mount LED indicators



)ABOUT THIS SERIES

() Notice: please note that not all combinations of above numbers are available.

- Gold faston terminal denotes anode (+), silver terminal denotes cathode (-)
- Standard wire length is 200 mm, 24 AWG UL1061, red wire denotes anode (+), black wire denotes cathode (-) for other wire lengths consult APEM.
- For LEDs with alternative voltages please consult APEM.
- Take care when soldering to the faston terminals (recommended solder temperature 300 °C 3 sec)
- Max voltage for pins and wires is 28 V.
- 110VAC and 220VAC only available with solder lug/Faston terminals

4

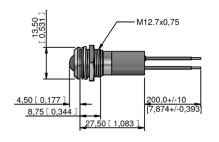
APEN

Ø12.7 mm (0.5") half inch panel mount LED indicators

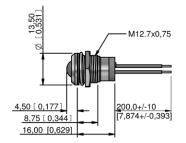
PROMINENT BEZEL



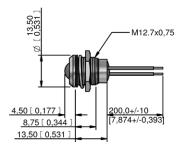
WIRES



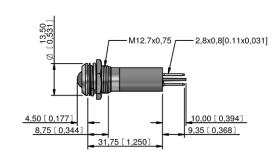
REAR EPOXY WIRES



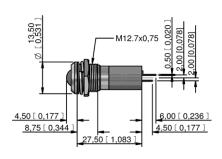
SHORT BODY WIRES



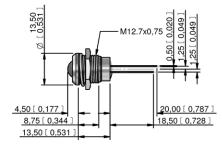
SOLDER LUG/FASTON



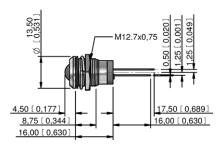




REAR EPOXY PINS



SHORT BODY PINS

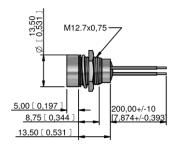


Ø12.7 mm (0.5") half inch panel mount LED indicators

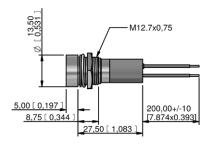
RECESSED BEZEL



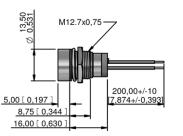
WIRES



REAR EPOXY WIRES



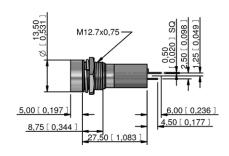
SHORT BODY WIRES



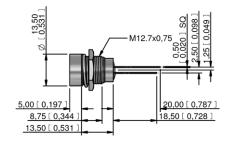
SOLDER LUG/FASTON



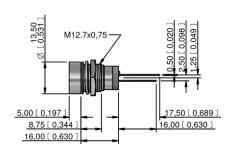
PINS



REAR EPOXY PINS



SHORT BODY PINS

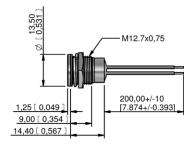


Ø12.7 mm (0.5") half inch panel mount LED indicators

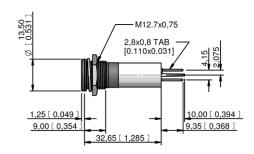
FLUSH BEZEL



WIRES



SOLDER LUG/FASTON



PINS

