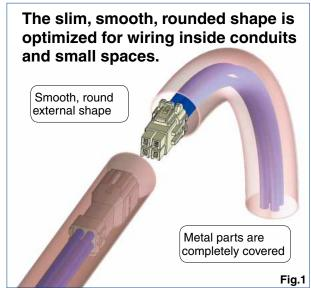
# 3.96mm pitch compact waterproof connectors for internal power supplies

**DF63W Series** 





# **■**Features

# Max current of 14A

This compact connector is rated up to 14A in the 2 positions version, using 16 AWG wire.

# Compact shape designed for wiring through narrow areas

The design is optimized for wiring inside conduits and small structures, with a smooth, rounded contour that reduces the chance of snagging or catching inside the conduit or other objects.

A plastic housing covers the connector, so no metal is exposed to the conduit, preventing accidental shorting. (Fig.1)

# **IP67 Rated**

IP67 water resistant when mated. (Fig.2)

# Simplified wire insertion

Wire and housing seals are pre-installed to provide water proofing. A simple insertion of the crimped contact into the housing completes the assembly. Contacts and housing are designed to prevent damaging the seals when inserting the contacts.

# **Positive lock structure**

A robust locking structure provides a tactile click when mating to prevent incomplete mating and disconnection during wiring.

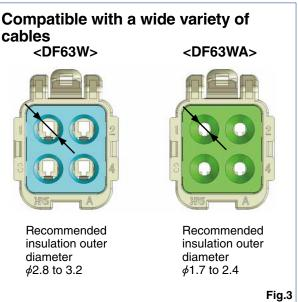
# Compatible with a wide variety of cables

Two versions are available with different waterproof wire seal diameters. This variation helps to support the use of a wide array of cable sizes.

# Mis-mating prevention with color and guide key options

Two housings are available each with different colors and guide keys. This helps to prevent incorrect mating when multiple connectors are used on the same design with the same pin count.





# **■**Product Specifications

		Current rating (Note 1)	No. of contacts	16 AWG	18 AWG	20 AWG	22 AWG	
			2	14A	11A	Under de	velopment	Operating temperature range -40°C to 105°C (Note 2)
B	atings		3	13A	10A	Under de	velopment	Operating humidity range 20% to 80%
	alligo		4	12A	9A	Under de	velopment	
				۸۵	AC/DC 630V			Storage temperature range-10℃ to 60℃ (Note 3)
		rating		AC/	DC 030V			Storage humidity range 40% to 70% (Note 3)

Items	Specifications	Conditions
1.Insulation resistance	1,000MΩ min.	Measured at DC 500V
2. Withstanding voltage	No flashover or dielectric breakdown.	1,500V AC applied for 1 minute.
3.Contact resistance	10mΩ max.	Measured at a maximum of 20mΩ, 100mA (DC or 1,000Hz)
4. Vibration resistance		10 cycles in each of three axis directions at 10-55Hz, half amplitude 0.75mm
5.Shock resistance	No electrical discontinuity for more than $1\mu s$	Acceleration of 490m/s², 11ms, both directions in 3 axes (semi-sinusoidal), 3cycle each direction
6.Moisture resistance	Contact resistance : $20m\Omega$ max. Insulation resistance : $500M\Omega$ max.	Temperature : 40±2°C, relative humidity : 90 to 95%, left for 96hours
7.Temperature cycle	Contact resistance : $20m\Omega$ max. Insulation resistance : $1,000M\Omega$ max.	-55°C for 30 minutes→ 5 to 35°C for 2 to 3 minutes→ 105°C for 30 minutes→5 to 35°C for 2 to 3 minutes, in 5 cycles
8.Mating cycles	Contact resistance : 20mΩ max.	Mating/unmating : 30 times

Note 1: Indicates the allowable current when the maximum current is applied to all pins.

Please note that a current could exceed the rated value when a higher current is applied through multiple circuits in a branched configuration.

Note 2: Includes temperature rise caused by current flow.

Note 3: The term "storage" refers to the long-term storage condition of unused products before PCB mounting. Operating temperature/humidity range refers to the non powered state after PCB mounting, and temporary storage during transportation.

# **■**Materials / Finish

Product	Parts	Materials	Finish	UL flame retardant grade
In-line plug crimp contact	Contacts	Copper alloy	Tin plated	_
Socket crimp contact	Contacts	Copper alloy	Tin plated	_
In line alue	Housing	PBT	Black	UL94V-0
In-line plug	Seal	Silicone rubber	Blue or green	_
Ovinna analyst	Housing	PBT	Black	UL94V-0
Crimp socket	Seal	Silicone rubber	Blue or green	_

# **■**Product Number Structure

Refer to the chart below when determining the product specifications from the product number. Please select from the product numbers listed in this catalog when placing orders.

# **●**Connector

1)Series name : DF	5Connector type
2Series No. : 63W	S : Socket
3Outer diameter of wire insulation	EP : In-line plug
None : 2.8 to 3.2	6Contact pitch : 3.96mm
A : 1.7 to 2.4	7Termination style
4 Number of contacts : 2, 3, 4	C : Crimp socket

# ●Contact

1)Series name : DF	Contact type/Packaging type
2Series No. : 63 (W)	SCF : Socket crimp contact, reel
3Applicable wire size	SC : Socket crimp contact, pieces
1618 : 16 to 18 AWG	PCF : In-line plug crimp contact, reel
2022 : 20 to 22 AWG	PC : In-line plug crimp contact, pieces

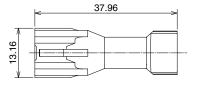
# **■In-line plug**

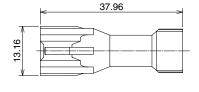


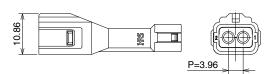
			Unit : mm
Part No.	HRS No.	No. of contacts	Outer diameter of wire insulation
DF63W-2EP-3.96C	680-0605-9	2	
DF63W-3EP-3.96C	680-0606-1	3	2.8 to 3.2
DF63W-4EP-3.96C	680-0607-4	4	
DF63WA-2EP-3.96C	680-0609-0	2	
DF63WA-3EP-3.96C	680-0610-9	3	1.7 to 2.4
DF63WA-4EP-3.96C	680-0611-1	4	

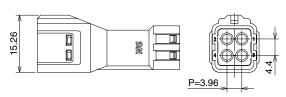
Note 1 : Standard packaging is 100 pcs/pack. Please place orders in full package quantities.

# [Dimensions for 2 contact position connector] [Dimensions for 3 and 4 contact position connector]









# **■**Crimp socket

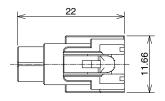


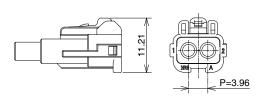
Part No.	HRS No.	No. of contacts	Outer diameter of wire insulation
DF63W-2S-3.96C	680-0613-7	2	
DF63W-3S-3.96C	680-0614-0	3	2.8 to 3.2
DF63W-4S-3.96C	680-0615-2	4	
DF63WA-2S-3.96C	680-0617-8	2	
DF63WA-3S-3.96C	680-0618-0	3	1.7 to 2.4
DF63WA-4S-3.96C	680-0619-3	4	

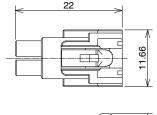
Note 1: Standard packaging is 100 pcs/pack.

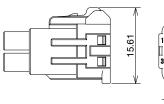
Please place orders in full package quantities.

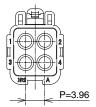
# [Dimensions for 2 contact position connector] [Dimensions for 3 and 4 contact position connector]







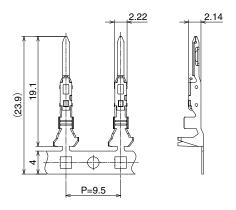




Unit: mm

# ■In-line plug crimp contact





Part No.	HRS No.	Type Quantity		Finish
DF63-1618PCF	680-0529-2	Reel contacts (Note 1)	4,000 pcs/reel	
DF63-1618PC	680-0536-8	Loose piece contacts (Note 2)	100 pcs/pack	Tip ploted
DF63-2022PCF	I Index development	Reel contacts (Note 1)	4,000 pcs/reel	Tin plated
DF63-2022PC	Under development	Loose piece contacts (Note 2)	100 pcs/pack	

Note 1 : Please place orders in full reel quantities. Note 2 : Please place orders in full pack quantities.

# ● Applicable wire (Tinned Annealed Copper Wire)

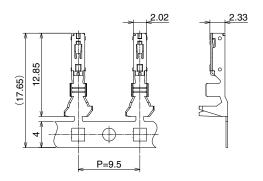
Conductor size (Core structure)	Wire type and outer diameter of insulation
16AWG (26/0.254mm)	UL1007 (2.4mm)
16AWG (26/0.254IIIII)	UL1015 (3.2mm)
100000 (24/0.10mm)	UL1007 (2.1mm)
18AWG (34/0.18mm)	UL1015 (2.9mm)
20AWG (21/0.18mm)	UL1007 (1.9mm)
22AWG (17/0.16mm)	UL1430 (1.7mm)

Note 1: Please contact our Sales Dept. when using wires other than those recommended above.

Note 2 : In case of hard to insert crimped contact to plug socket as like using low stiffness wire which consists of thinner stranded conductor or insulation with soft material, please contact to Hirose representative.

# ■Socket crimp contact





Part No.	HRS No.	Type Quantity		Finish
DF63W-1618SCF	680-0600-5	Reel contacts (Note 1)	4,000 pcs/reel	
DF63W-1618SC	680-0601-8	Loose piece contacts (Note 2)	100 pcs/pack	Tip ploted
DF63W-2022SCF	Under development	Reel contacts (Note 1)	4,000 pcs/reel	Tin plated
DF63W-2022SC	Under development	Loose piece contacts (Note 2)	100 pcs/pack	

Note 1 : Please place orders in full reel quantities.

# ● Applicable wire (Tinned Annealed Copper Wire)

Conductor size (Core structure)	Wire type and outer diameter of insulation
16AWG (26/0.254mm)	UL1007 (2.4mm)
16AVVG (26/0.254IIIII)	UL1015 (3.2mm)
100000 (24/0.10mm)	UL1007 (2.1mm)
18AWG (34/0.18mm)	UL1015 (2.9mm)
20AWG (21/0.18mm)	UL1007 (1.9mm)
22AWG (17/0.16mm)	UL1430 (1.7mm)

Note 1 : Please contact our Sales Dept. when using wires other than those recommended above.

Note 2: In case of hard to insert crimped contact to socket as like using low stiffness wire which consists of thinner stranded conductor or insulation with soft material, please contact to Hirose representative.



Note 2: Please place orders in full pack quantities.

# Applicable crimping tools

Туре	Part No.	HRS No.	Applicable wire size	Applicable contact	
	AP105-DF63-1618-3	901-4642-0	UL1007 (Note 3)	DF63-1618PCF DF63W-1618SCF	
	AP105-DF63-1618-4	901-4643-2	UL1015 (Note 3)		
Applicator	CHS893500H-UP (Note 6)	_	UL1015	DE0344-10192CE	
Applicator			UL1007	DF63-2022PCF	
	AP105-DF63-2022-3	901-4646-0	20 AWG : UL1007	DF63W-2022SCF	
				DF03VV-20225CF	

Туре	Part No.	HRS No.	Recommended wire size (Note 5)	Applicable contact
Hand tool (Note 4)	HT802/DF63-1618P-1	550-0423-1	UL1007	DF63-1618PC
	HT802/DF63-1618P-2	550-0424-4	UL1015	
	HT802/DF63-2022P-1	550-0433-0	UL1007	DF63-2022PC
	HT802/DF63W-1618S-1	550-0425-7	UL1007	DF63W-1618SC
	HT802/DF63W-1618S-2	550-0426-0	UL1015	
	HT802/DF63W-2022S-1	550-0434-0	UL1007	DF63W-2022SC

- Note 1: Please follow the "Crimping quality standards" and "Table of crimping conditions" when crimping contacts.
- Note 2: Any problems that occur from using tools other than those specified by Hirose, are not covered by warranty.
- Note 3: Applicator components (sold separately) can be changed out to accommodate different wire sizes.
- Note 4: Hand tool dies cannot be changed out for different wire sizes.
- Note 5: Please only use the recommended wires shown in the table.
- Note 6: Applicator manufactured by JAPAN AUTOMATIC MACHINE(J.A.M.). Please access to HP of J.A.M., if you make inquiries about the applicator or crimp defect. (URL: http://www.jam-net.co.jp)

# Precautions

- 1. Forcibly removing a connector may damage it. If it is stuck, first push it in slightly and then release the lock to remove.
- 2. Please use care when connecting a short, thick wire so as not to twist it. If twisted, damage to the contact may occur.
- 3. Be sure to turn the power off before mating/unmating the connector.
- 4. To avoid electrical shock, do not touch the powered contacts.
- 5. Please contact our Sales Dept. for the Harness procedure manual (ATAD-H0814).

# About the ratings

Do not use connectors with currents and voltages that exceed their ratings. Do not mate/unmate powered contacts (Note 1)

Note 1: "Live" contacts refer to the contacts that are in a powered or energized state. Mating or unmating "live" contacts can result in electrical shock and injury.

# About operating environments

Please contact us if you wish to use the connectors in an environment with repeated temperature fluctuations.

### USA:

# HIROSE ELECTRIC (U.S.A.), INC. HEADQUARTERS CHICAGO OFFICE

2300 Warrenville Road. Suite 150. Downers Grove, IL 60515 Phone: +1-630-282-6700 http://www.hirose.com/us/

#### USA:

# HIROSE ELECTRIC (U.S.A.), INC. BOSTON OFFICE

300 Brickstone Square Suite 201, Andover, MA 01810

Phone: +1-978-662-5255

#### GERMANY:

## HIROSE ELECTRIC EUROPE B.V. NUREMBERG OFFICE

Neumeyerstrasse 22-26, 90411 Nurnberg

Phone: +49-911 32 68 89 63 Fax: +49-911 32 68 89 69 http://www.hirose.com/eu/

# **UNITED KINGDOM:**

# HIROSE ELECTRIC EUROPE BV (UK BRANCH)

4 Newton Court, Kelvin Drive, Knowlhill,

Milton Keynes, MK5 8NH Phone: +44-1908 202050 Fax: +44-1908 202058 http://www.hirose.com/eu/

## HIROSE ELECTRIC (CHINA) CO., LTD. SHENZHEN BRANCH

Room 09-13, 19/F, Office Tower Shun Hing Square, Di Wang Commercial Centre, 5002 Shen Nan Dong Road, Shenzhen City, Guangdong Province, 518008

Phone: +86-755-8207-0851 Fax: +86-755-8207-0873 http://www.hirose.com/cn/

### **KOREA:**

# HIROSE KOREA CO.,LTD.

143, Gongdan 1-daero, Siheung-si, Gyeonggi-do, 15084, Korea Phone: +82-31-496-7000 Fax: +82-31-496-7100 http://www.hirose.co.kr/

## INDIA:

# HIROSE ELECTRIC SINGAPORE PTE. LTD. BANGALORE LIAISON OFFICE

Unit No-403, 4th Floor, No-84, Barton Centre, Mahatma Gandhi (MG) Road, Bangalore 560 001, Karnataka, India

Phone: +91-80-4120 1907 Fax: +91-80-4120 9908 http://www.hirose.com/sg/

#### USA:

## HIROSE ELECTRIC (U.S.A.), INC. SAN JOSE OFFICE

2841 Junction Ave. Suite 200 San Jose, CA, 95134 Phone: +1-408-253-9640 Fax: +1-408-253-9641 http://www.hirose.com/us/

# THE NETHERLANDS: HIROSE ELECTRIC EUROPE B.V.

Hogehillweg #8 1101 CC Amsterdam Z-O

Phone: +31-20-6557460 Fax: +31-20-6557469 http://www.hirose.com/eu/

# GERMANY:

### HIROSE ELECTRIC EUROPE B.V. HANOVER OFFICE

Bayernstr. 3, Haus C 30855 Langenhagen, Germany

Phone: +49-511 97 82 61 30 Fax: +49-511 97 82 61 35 http://www.hirose.com/eu/

#### CHINA:

# HIROSE ELECTRIC (CHINA) CO., LTD. (SHANGHAI, HEADQUARTERS)

18, Enterprise Center Tower 2, 209# Gong He Road, Jing'an District, Shanghai, CHINA 200070

Phone: +86-21-6391-3355 Fax: +86-21-6391-3335 http://www.hirose.com/cn/

# HONG KONG:

## HIROSE ELECTRIC HONGKONG TRADING CO., LTD.

Room 1001, West Wing, Tsim Sha Tsui Centre, 66 Mody Road, Tsim Sha Tsui East, Kowloon, Hong Kong

Phone: +852-2803-5338 Fax: +852-2591-6560 http://www.hirose.com/hk/

### SINGAPORE:

# HIROSE ELECTRIC SINGAPORE PTE. LTD.

03, Anson Road, #20-01, Springleaf Tower, Singapore 079909

Phone: +65-6324-6113 Fax: +65-6324-6123 http://www.hirose.com/sg/

## MALAYSIA:

# PENANG REPRESENTATIVE OFFICE

73-3-1, Ideal@The One, Jalan Mahsuri, Bayan Lepas Penang, 11950, Malaysia Phone: +604-648-5536 http://www.hirose.com/sg/

# USA:

# HIROSE ELECTRIC (U.S.A.), INC. DETROIT OFFICE (AUTOMOTIVE)

17197 N. Laurel Park Drive. Suite 253.

Livonia, MI 48152 Phone: +1-734-542-9963 Fax: +1-734-542-9964 http://www.hirose.com/us/

### HIROSE ELECTRIC EUROPE B.V. GERMAN BRANCH

Schoenberastr. 20, 73760 ostfildern Phone: +49-711-456002-1 Fax: +49-711-456002-299

http://www.hirose.com/eu/

# FRANCE:

### HIROSE ELECTRIC EUROPE B.V. PARIS OFFICE

130 Avenue Joseph Kessel, Bat E, 78960

Voisins le Bretonneux, France Phone: +33-1-85764886 Fax: +33-1-85764823 http://www.hirose.com/eu/

# HIROSE ELECTRIC (CHINA) CO.,LTD. BEIJING BRANCH

A1001, Ocean International Center, Building 56# East 4th Ring Middle Road, ChaoYang District, Beijing, 100025

Phone: +86-10-5165-9332 Fax: +86-10-5908-1381 http://www.hirose.com/cn/

# HIROSE ELECTRIC TAIWAN CO., LTD.

103 8F. No.87, Zhengzhou Rd., Taipei

Phone: +886-2-2555-7377 Fax: +886-2-2555-7355 http://www.hirose.com/tw/

# HIROSE ELECTRIC SINGAPORE PTE, LTD, DELHI LIAISON OFFICE

Office NO.552, Regus-Green Boulevard, Level5, Tower C, Sec62, Plot B-9A, Block B, Noida, 201301, Uttar Pradesh, India

Phone: +91-12-660-8018 Fax: +91-120-4804949 http://www.hirose.com/sg/

## THAILAND:

# **BANGKOK OFFICE (REPRESENTATIVE OFFICE)**

Unit 4703, 47th FL., 1 Empire Tower, South Sathorn Road, Yannawa, Sathorn, Bangkok 10120 Thailand

Phone: +66-2-686-1255 Fax: +66-2-686-3433 http://www.hirose.com/sg/



# HIROSE ELECTRIC CO.,LTD.

2-6-3, Nakagawa Chuoh, Tsuzuki-Ku, Yokohama-Shi 224-8540, JAPAN TEL: +81-45-620-3526 Fax: +81-45-591-3726

http://www.hirose.com

http://www.hirose-connectors.com