Product data sheet

Connectors for medical applications

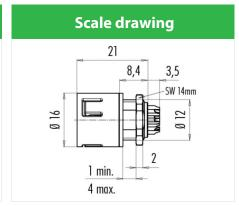


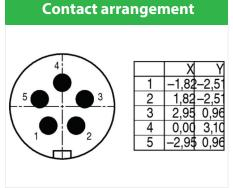
Product description Contacts: 5, male panel mount connector, lightgrey, solder termination

Area Snap-in IP67, miniature Series 720 MED

Order number 99 9115 400 05

Illustration





You can find the component part drawing and assembly instructions on the next page.

Technical data

General values

Connector design Connector locking system Termination Wire gauge (mm) Wire gauge (AWG) Upper limit temperature Lower limit temperature

male panel mount connector snap solder 0,75 mm² 20 85 °C

-40 °C

Electrical values

Rated current (40 °C) 5 A Rated voltage 125 V Rated impulse voltage 1500 V Pollution degree 2 Overvoltage category П Insulating material group Volume resistivity \leq 3 m Ω Insulation resistance $\geq 10^{10}\Omega$ not shielded EMC compliance Degree of protection IP67 > 500 Mating cycles Mechanical operation

Material

Contact material CuSn (bronze)
Contact plating Au (gold)
Contact body material PA (UL 94 V-0)
Housing material PA

Product data sheet

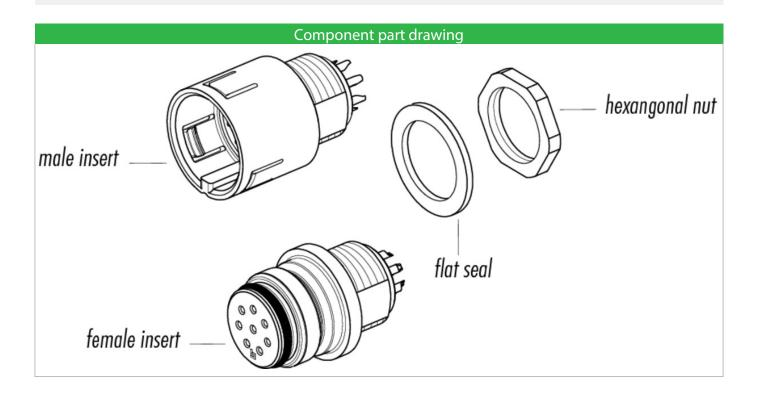
Connectors for medical applications

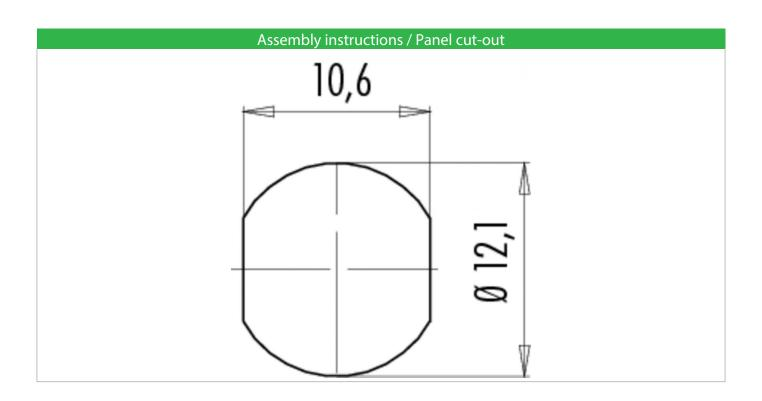


Product description Contacts: 5, male panel mount connector, lightgrey, solder termination

Area Snap-in IP67, miniature Series 720 MED

Order number 99 9115 400 05





Product data sheet

Connectors for medical applications



Product description Contacts: 5, male panel mount connector, lightgrey, solder termination

Area Snap-in IP67, miniature Series 720 MED

Order number 99 9115 400 05

Security notices

The connector must not be connected or separated under load. Non-observance and incorrect use can result in personal injury.

The connectors are designed for use in plant, control system and electrical equipment. The end user is responsible for checking whether the connectors are suitable for use in other applications.

Connectors with degree of protection IP 67 and IP 68 are not suitable for use under water. When used outdoors, the connectors must be separately protected against corrosion. For further information about IP degrees of protection refer to 'Technical support' in the Download Centre.