DRC30 Series

AC-DC Power Supplies



30 Watts

- 30W convection cooled
- Compact low profile design
- UL/EN62368-1 approvals
- Class II operation
- Class B conducted & radiated emissions
- Universal input range 85 to 264VAC, 120 to 370VDC
- Adjustable output voltages from 5 to 48VDC
- High efficiency, up to 90%
- Input surge withstand 300VAC for 5s
- DC 'ON' LED indicator
- -30°C to +70°C operating temperature
- Full power to +45C
- 3 year warranty



Dimensions:

DRC30:

 $3.6 \times 1.38 \times 2.28$ " (92.6 x 35.0 x 58.0 mm)

The DRC range of compact lightweight DIN rail mount power supplies is a convenient and cost effective power conversion solution for many industrial and commercial applications. With international safety certification, an industrial temperature range and class B emission compliance, the DRC series also features a DC "on" LED, wide output voltage adjustment range and alternative DC input range.

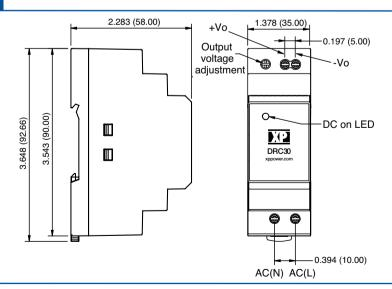
Models & Ratings

Output Voltage	Output Power	Output Voltage Range ⁽¹⁾	Output Current	Ripple & Noise pk-pk	Typical Efficiency ⁽²⁾	Maximum Capacitive Load	Model Number
5V	15W	4.9 - 5.5V	3.0A	80mV	82%	12000µF	DRC30US05
12V	24W	10.8 - 13.8V	2.0A	120mV	88%	6000μF	DRC30US12
15V	30W	13.5 - 18.0V	2.0A	120mV	89%	5000μF	DRC30US15
24V	36W	21.6 - 29.0V	1.5A	150mV	89%	1400µF	DRC30US24
48V	36W	43.2 - 55.2V	0.75A	240mV	90%	600μF	DRC30US48

Notes

- 1. Output power rating must not be exceeded.
- 2. Efficiency measured at 230V AC full load.

Mechanical Details



Notes

- 1. All dimensions in inches (mm)
- 2. Weight: 0.253 lbs (115 g)
- 3. Tolerance: ±0.039 in (±1.0 mm)

- 4. Screw terminal wire gauge: 12-24AWG
- 5. Connection screw maximum torque: 4.0 lbs-in (0.4 Nm)
- 6. Mounting rail type TS35

DRC30 Series





Input

Characteristic	Minimum	Typical	Maximum	Units	Notes & Conditions
Input Voltage - Operating	85		264	VAC	See input voltage derating curve. Alternatively 120-370VDC ^(t)
Input Frequency	47	50/60	63	Hz	
Input Current - Full Load			0.9/0.5	А	115/230 VAC
Inrush Current			25/45	А	At 115/230 VAC
No Load Input Power			0.3/0.4	W	Models below 48V output / 48V model
Input Protection	Internal fuse fitte	d	•		
Surge Withstand		300		VAC	5s

Note

1. DC input voltage was not assessed as part of the safety certification process.

Output

•						
Characteristic	Minimum	Typical	Maximum	Units	Notes & Conditions	
Output Voltage	4.9		55.2	VDC	See Models and Ratings table	
Initial Set Accuracy		±2		%		
Output Voltage Adjustment	See Models and	See Models and Ratings table, output power rating must not be exceeded				
Minimum Load	0			Α	No minimum load required	
Capacitive Load				μF	See Models & Ratings table	
Touch Current			0.25	mA rms	At 264 VAC, 60 Hz	
Start Up Delay			3	s	Rise time 4ms	
Hold Up Time		12/60		ms	At full load and 115 VAC/230 VAC	
Line Regulation		±0.5		%		
Load Regulation		±1.5		%		
Transient Response			4	%	Max deviation recovering to within 2% in 2ms for a 50% load change.	
Ripple & Noise				mV pk-pk	Measured at 20 MHz bandwidth. See Models & Ratings table	
			7.5		DRC30US05	
			16		DRC30US12	
Overvoltage Protection			20	V	DRC30US15	
			36		DRC30US24	
			60		DRC30US48	
Overload Protection		120		%	Auto recovery	
Short Circuit Protection	Trip and Restart	t (Hiccup Mode)	•	•		
Temperature Coefficient			±0.02	%/°C		

General

Characteristic	Minimum	Typical	Maximum	Units	Notes & Conditions	
Isolation: Input to Output	4000			VAC	Class II construction	
Switching Frequency		65		kHz		
Output LED	Green LED to indicate output on					
Mean Time Between Failure	300			kHrs	MIL-HDK-217F@25°C	
Case Material	Black plastic UL94V-0 rated					
Weight		0.253 (115)		lb (g)		

Environmental

Characteristic	Minimum	Typical	Maximum	Units	Notes & Conditions	
Operating Temperature	-30		+70	°C	See thermal derating curve	
Storage Temperature	-40		+85	°C		
Cooling	Natural convection					
Operating Humidity			95	%RH	Non-condensing	
Operating Altitude			2000	m		
Vibration and Shock	Tested to GB/T2423.10-2008 and GB-T2423.22-2002					

DRC30 Series



EMC: Emissions

Phenomenon	Standard	Test Level	Criteria	Notes & Conditions
Conducted	EN55032	Class B		
Radiated	EN55032	Class B		

EMC: Immunity

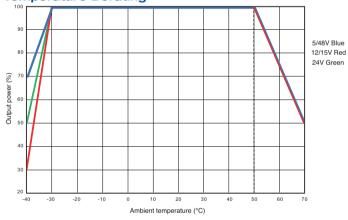
Phenomenon	Standard	Test Level	Criteria	Notes & Conditions
ESD Immunity	EN61000-4-2	±6 kV	Α	Contact
LOD IIIIIIIIIIIII	21401000 4 2	±8 kV	,,	Air Discharge
Radiated Immunity	EN61000-4-3	10 V/m	Α	
EFT/Burst	EN61000-4-4	±2 kV	Α	
Surges	EN61000-4-5	±2 kV	Α	Line to line
Conducted	EN61000-4-6	10 V rms	Α	
Dips	EN61000-4-11 (220VAC)	Dip. 100% (0VAC), 10ms Dip. 100% (0VAC), 20ms Dip. 60% (88VAC), 200ms Dip. 30% (154VAC), 500ms Dip. 20% (176VAC), 5000ms	А	
Interrupt		Int. 100% (0VAC), 5000ms	В	

Safety Approvals

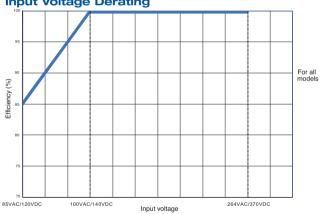
Safety Agency	Safety Standard	Notes & Conditions
UL	UL62368-1	
TUV	EN62368-1	

Application Notes

Temperature Derating

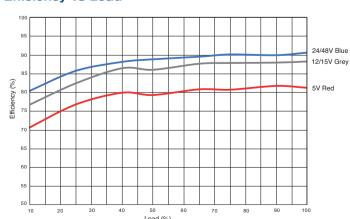






^{1.} Derating applies for start up below -30°C. Ripple & noise specifications may be exceeded.

Efficiency vs Load



Efficiency vs Input Voltage

