SIEMENS

Data sheet



3VA2063-6JQ46-0AA0

CIRCUIT BREAKER 3VA2 IEC FRAME 100 BREAKING CAPACITY CLASS H ICU=85KA @ 415 V 4POLE, LINE PROTECTION ETU560, LSIG, IN=63A OVERLOAD PROTECTION IR=25A ...63A SHORT CIRCUIT PROTECTION ISD=0,6..10X IN, II=1,5..12X IN NEUTRAL PROTECTION ADJUSTABLE (OFF, UPTO 160%) GROUNDFAULT, SWITCHABLE IG=0,2... 1 X IN, TG=0,050,8MS CABLE CONNECTION

Model		
product brand name		SENTRON
Product designation		Molded case circuit breaker
Design of the product		Line protection
Product variations		Selective Applications
Ground fault monitoring version		Summation current formation L + N conductor
Design of the auxiliary release		without auxiliaryrelease
Design of the auxiliary switch		Without
Design of the operating mechanism		toggle handle
Type of the driving mechanism / motor drive		No
Design of the overcurrent release		ETU560
General technical data		
Number of poles		4
Trip class / of the L-trip / with I2t characteristic / initial value		0.5
Trip class / of the L-trip / with I2t characteristic / Full- scale value		25
Electrical endurance (switching cycles)		
• at AC-1 / at 380/415 V / at 50/60 Hz		12 000
Total disconnection time / for G-tripping / with standard characteristic / initial value	S	0.05
Total disconnection time / for G-tripping / with standard characteristic / Full-scale value	S	0.8
circuit-breaker / Design		3VA
Mechanical service life (switching cycles) / typical		20 000

Voltage		
Insulation voltage / Rated value	V	800
Protection class Protection class IP		IP40
Protection class IP / on the front	-	IP40
Protective function of the overcurrent release	_	LSIG
	_	
Switching capacity Switching capacity class of the circuit breaker	_	Н
		Π
Dissipation		
Active power loss		
• maximum	W	5.4
Electricity		
Continuous current / Rated value / maximum	А	100
Continuous current / Rated value	А	63
Adjustable response value current / of the	А	1.5
instantaneous short-circuit release / initial value		
Main circuit		
Operating voltage		
• with AC / at 50/60 Hz / Rated value	V	690
Operating current		
• at 40 °C / Rated value	А	63
• at 50 °C / Rated value	А	63
• at 60 °C / Rated value	А	63
• at 65 °C / Rated value	А	63
• at 70 °C / Rated value	А	63
Auxiliary circuit		
Number of NC contacts / for auxiliary contacts		0
Number of NO contacts / for auxiliary contacts	_	0
Suitability		
Suitability for use		system protection
Adjustable parameters		
Adjustable parameters Adjustable response value current		
 for G-tripping / with I2t characteristic / initial 	А	0.25
value		
 for G-tripping / with I2t characteristic / Full-scale value 	A	1
 for G-tripping / with standard characteristic / initial value 	A	0.25
 for G-tripping / with standard characteristic / Full-scale value 	A	1

 of I-trip / Full-scale value 	А	12
 of the short-time delayed short-circuit release / initial value 	A	0.6
 of the short-time delayed short-circuit release / Full-scale value 	A	10
 of S-trip / with standard characteristic / initial value 	A	0.6
 of S-trip / with standard characteristic / Full- scale value 	А	10
Adjustable delay time		
 for G-tripping / with I2t characteristic / initial value 	S	0.05
 for G-tripping / with I2t characteristic / Full-scale value 	S	0.8
 of S-trip / with I2t characteristic / initial value 	s	0.05
 of S-trip / with I2t characteristic / Full-scale value 	S	0.5
 of S-trip / with standard characteristic / initial value 	S	0.05
 of S-trip / with standard characteristic / Full- scale value 	S	0.5
Adjustable response value current / of the current- dependent overload release / initial value	A	0.4
Product details		
Product component		
Trip indicator		No
• display		Yes
undervoltage release		No
Product property		
 of the circuit breaker with tripping unit / Tripping characteristic adjustable 		Yes
 for neutral conductors / upgradeable/retrofittable / Short-circuit and overload proof 		No
Product expansion / optional / motor drive		Yes
Product function		
Product function		
 Intrinsic device protection 		Yes
 communication function 		Yes

Phase failure detection

other measurement function

Accessories

No No Manufacturer article number / of the supplied basic switch

Short circuit		
Operational short-circuit current breaking capacity		
(Ics)		
• at 240 V / Rated value	kA	110
 at 415 V / Rated value 	kA	85
• at 440 V / Rated value	kA	85
• at 500 V / Rated value	kA	55
• at 690 V / Rated value	kA	2
Maximum short-circuit current breaking capacity (Icu)		
• at 240 V / Rated value	kA	110
• at 415 V / Rated value	kA	85
• at 440 V / Rated value	kA	85
• at 500 V / Rated value	kA	55
• at 690 V / Rated value	kA	2
Short-circuit current making capacity (Icm)		
• at 240 V / Rated value	kA	242
• at 415 V / Rated value	kA	187
• at 440 V / Rated value	kA	187
• at 500 V / Rated value	kA	121
• at 690 V / Rated value	kA	3

Connections	
Arrangement of electrical connectors / for main	Front terminal
current circuit	
Type of connectable conductor cross-section	
 of the round conductor terminal / stranded 	1 x (6-120 mm²)
Type of electrical connection / for main current circuit	Box terminal

Mechanical Design			
Height	mm	181	
Width	mm	140	
Depth	mm	107	
Mounting type		fixed mounting	
Environmental conditions			
Environmental conditions			
Environmental conditions Ambient temperature	_		
	°C	-25	
Ambient temperature	℃ ℃	-25 70	

• during storage / maximum °C

Certificates

Equipment marking

80

acc. to DINacc. to DIN			Q Q		
General Prod	luct Approval		EMC	Declaration of	Shipping
				Conformity	Approval
	VDE	EHC	<u>other</u>	EG-Konf.	ĴŠ DNV DNV
Shipping	other				
Approval					
	other				



GL

⁻ urther	Inform	nation
untinor		auon

Information- and Downloadcenter (Catalogs, Brochures,...) http://www.siemens.com/lowvoltage/catalogs

Industry Mall (Online ordering system)

https://eb.automation.siemens.com/mall/en/WW/Catalog/Product/3VA20636JQ460AA0

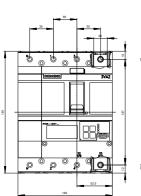
Service&Support (Manuals, Certificates, Characteristics, FAQs,...) http://support.automation.siemens.com/WW/view/en/3VA20636JQ460AA0/all

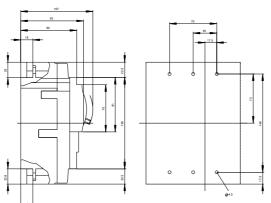
Image database (product images, 2D dimension drawings, 3D models, device circuit diagrams, ...) http://www.automation.siemens.com/bilddb/cax_en.aspx?mlfb=3VA20636JQ460AA0

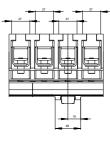
CAx-Online-Generator http://www.siemens.com/cax

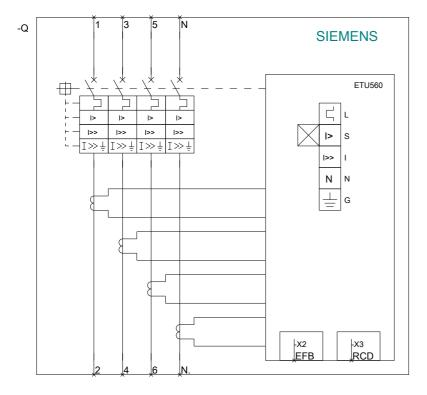
Tender specifications

http://ausschreibungstexte.siemens.com/tiplv









last modified:

11.03.2015