## EMC Components

Chip beads For general signal line Ultra High GHz noise countermeasure (ultra high-speed signal line) MMZ-V series

## MMZ0603-V type

## FEATURES

- 0603 size noise reduction solution for general signal lines.
- O Compared to the MMZ-E series, it can attain high impedance at GHz bands.
- O Exerts an excellent noise reduction effect against noise interfering at several GHz such as LTE or Wi-Fi, or against high-frequency noise.
- In applying newly-developed material, impedance was implemented in compact 0603 form industry's highest in 2.5 to 6.0GHz(according to research by TDK in November 2016).
- As it is compact form, effects are put of speed communication mobiles equipment receiver sensitivities measures including smartphone that space-savings are required.

○ Operating temperature range: -55 to +125°C

#### APPLICATION

O Ensuring communication sensitivity of wireless communication using high-speed signals such as LTE or Wi-Fi

- O Noise removal for mobile devices such as smartphones and tablet terminals, and various modules.
- O Noise removal for PCs and recorders, household appliances such as STBs, smart grids, and industrial equipment.

### PART NUMBER CONSTRUCTION

MMZ	0603		AFY		560		V		Т		000	
Series name		imensions x0.3 mm	Materia	al name		dance I 00MHz		teristic pe	Packagi	ng style	Interna	al code

#### CHARACTERISTICS SPECIFICATION TABLE

Impedance				Insertion lo	SS*	DC resistance	Rated current	Part No.
[100MHz]		[1GHz]		[2.5GHz]	[5.0GHz]			
<b>(</b> Ω)	Tolerance	<b>(</b> Ω <b>)</b>	Tolerance	(dB)typ.	(dB)typ.	<b>(</b> Ω <b>)max.</b>	(mA)max.	
50	050/	500	400/	00	00	0.0	105	MMZ0603AFY560VT000
56	±25%	500	±40%	-23	-28	2.2	125	

#### Measurement equipment

Measurement item	Product No.	Manufacturer
Impedance	E4991A+16192A	Keysight Technologies
DC resistance	Type-7556	Yokogawa

\* Equivalent measurement equipment may be used.

Please be sure to request delivery specifications that provide further details on the features and specifications of the products for proper and safe use. (1/5)
Please note that the contents may change without any prior notice due to reasons such as upgrading.



 Q
 Image: Simulation Model
 Image: Simulation Model
 Image: Simulation Simulatinatination Simulation Simulation Simu



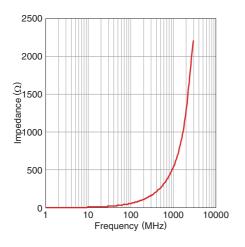
20190424

## ⇔TDK

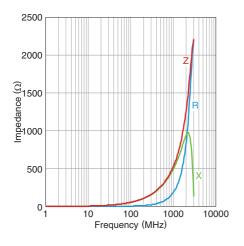
## **公TDK**

# MMZ0603-V type

### Z FREQUENCY CHARACTERISTICS



### Z, X, R VS. FREQUENCY CHARACTERISTICS

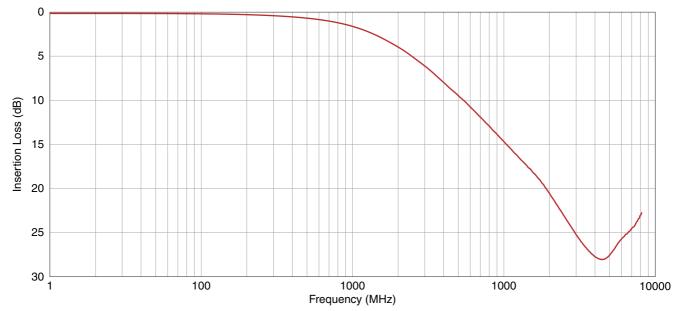


A Please be sure to request delivery specifications that provide further details on the features and specifications of the products for proper and safe use. Please note that the contents may change without any prior notice due to reasons such as upgrading. (2/5)

20190424

# MMZ0603-V type

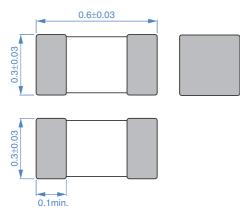
## ■ INSERTION LOSS VS. FREQUENCY CHARACTERISTICS



A Please be sure to request delivery specifications that provide further details on the features and specifications of the products for proper and safe use.
(3/5)
Please note that the contents may change without any prior notice due to reasons such as upgrading.
20190424

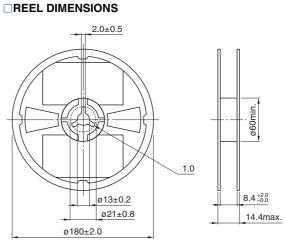
## MMZ0603-V type

### SHAPE & DIMENSIONS



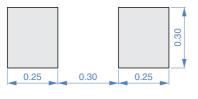
Dimensions in mm

#### PACKAGING STYLE



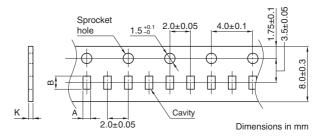
Dimensions in mm

### RECOMMENDED LAND PATTERN

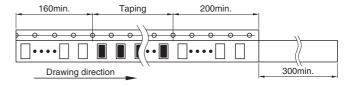


Dimensions in mm

#### TAPE DIMENSIONS



Туре	А	В	K
MMZ0603-V	0.38±0.05	0.68±0.05	0.5max.



Dimensions in mm

#### **PACKAGE QUANTITY**

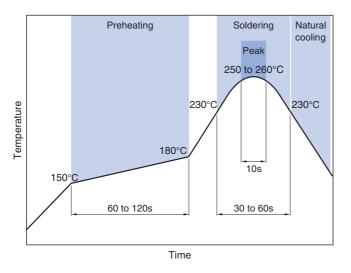
Package quantity 15,000 pcs/reel

## TEMPERATURE RANGE, INDIVIDUAL WEIGHT

Operating	Storage	Individual	
temperature range	temperature range*	weight	
–55 to +125°C	–55 to +125°C	0.3 mg	

The storage temperature range is for after the assembly.

#### RECOMMENDED REFLOW PROFILE



20190424

## **REMINDERS FOR USING THESE PRODUCTS**

Before using these products, be sure to request the delivery specifications.

## SAFETY REMINDERS

Please pay sufficient attention to the warnings for safe designing when using this products.

### **▲** REMINDERS ○ The storage period is within 12 months. Be sure to follow the storage conditions (temperature: 5 to 40°C, humidity: 10 to 75% RH or less). If the storage period elapses, the soldering of the terminal electrodes may deteriorate. O Do not use or store in locations where there are conditions such as gas corrosion (salt, acid, alkali, etc.). Before soldering, be sure to preheat components. The preheating temperature should be set so that the temperature difference between the solder temperature and chip temperature does not exceed 150°C. O Soldering corrections after mounting should be within the range of the conditions determined in the specifications. If overheated, a short circuit, performance deterioration, or lifespan shortening may occur. O When embedding a printed circuit board where a chip is mounted to a set, be sure that residual stress is not given to the chip due to the overall distortion of the printed circuit board and partial distortion such as at screw tightening portions. ○ Self heating (temperature increase) occurs when the power is turned ON, so the tolerance should be sufficient for the set thermal design. Carefully lay out the coil for the circuit board design of the non-magnetic shield type. A malfunction may occur due to magnetic interference. ○ Use a wrist band to discharge static electricity in your body through the grounding wire. O Do not expose the products to magnets or magnetic fields. O Do not use for a purpose outside of the contents regulated in the delivery specifications. O The products listed on this catalog are intended for use in general electronic equipment (AV equipment, telecommunications equipment, home appliances, amusement equipment, computer equipment, personal equipment, office equipment, measurement equipment, industrial robots) under a normal operation and use condition. The products are not designed or warranted to meet the requirements of the applications listed below, whose performance and/or quality require a more stringent level of safety or reliability, or whose failure, malfunction or trouble could cause serious damage to society, person or property. If you intend to use the products in the applications listed below or if you have special requirements exceeding the range or conditions set forth in the each catalog, please contact us. (8) Public information-processing equipment (1) Aerospace/aviation equipment (2) Transportation equipment (cars, electric trains, ships, etc.) (9) Military equipment (3) Medical equipment (10) Electric heating apparatus, burning equipment (4) Power-generation control equipment (11) Disaster prevention/crime prevention equipment (12) Safety equipment (5) Atomic energy-related equipment (6) Seabed equipment (13) Other applications that are not considered general-purpose (7) Transportation control equipment applications When designing your equipment even for general-purpose applications, you are kindly requested to take into consideration securing protection circuit/device or providing backup circuits in your equipment.

A Please be sure to request delivery specifications that provide further details on the features and specifications of the products for proper and safe use. (5/5) Please note that the contents may change without any prior notice due to reasons such as upgrading.