
FEM-230XX0BGWT1 Range

2.3" (57 mm) Polarised Interlocking 7 Segment Display



Features:

- Innovative interlocking design to create multi-digit displays from single modules
- High performance output
- Range of colours
- Wide viewing angle
- Grey face colour, white segment colour
- Simple connectivity using 2.54mm pitch 10-way Wire-to-Board connector
- Ideal for use in applications such as gaming machines and instrumentation displays



Contents:

- Electro / Optical Characteristics Page 2
- Maximum Rated Values Page 2
- Package Outline and Diagrams Page 3

FEM-230XX0BGWT1 Range

2.3" (57 mm) Polarised Interlocking 7 Segment Display



Electro / Optical Characteristics $I_F = 20$ mA, Ta = 25°C

Part Number		Emitting Colour	Wavelength		Forward Voltage		Luminous Intensity, lv	
Common Cathode	Common Anode		Peak	Dom	Тур	Max	Min	Тур
FEM-2301R340BGWT1	FEM-2302R340BGWT1	Red	~	640	7.60	9.20	~	177
FEM-230120BGWT1	FEM-230220BGWT1	Green	568	~	8.40	10.00	~	68
FEM-2301B350BGWT1 ◆	FEM-2302B350BGWT1	Blue	~	460	13.20	14.80	~	124
FEM-2301Y0530BGWT1	FEM-2302Y0530BGWT1	Yellow	591	~	8.20	9.60	~	228
Units			nm		V		mcd / seg	

[♦] Available from Farnell/element14

Maximum Rated Values Ta = 25°C (Derate Above 25°C)

Characteristic	Condition	Symbol	Rating	Units
Pulse Forward Current	0.1 duty cycle @ 1kHz	I _{FP}	100	mA
DC Forward Current		l _F	25	mA
Reverse Voltage	$I_R = 10_u A$	V_R	5	V
Operating Temperature		Topr	-25 to +80	°C
Storage Temperature		T _{stg}	-30 to +85	°C
Lead Soldering Temperature	1.6mm from body - max 3 seconds		260	°C

Note

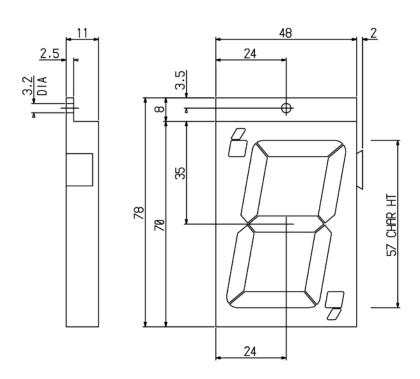
Industry standard procedures regarding static must be observed when handling product produced with blue die material.

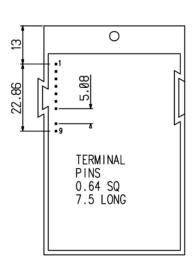
FEM-230XX0BGWT1 Range

2.3" (57 mm) Polarised Interlocking 7 Segment Display



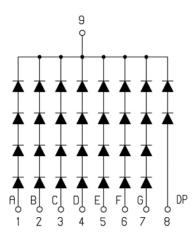
Package Outline and Diagrams



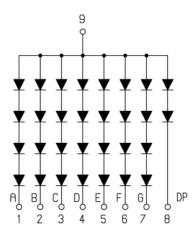


Tolerance \pm 0.25 mm unless stated

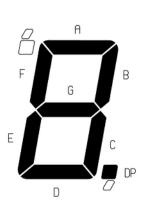
Common Cathode



Common Anode



Segment Layout



Disclaimer

No representation, warranty, responsibility or liability is or will be accepted by Forge Europa Limited in relation to the accuracy or completeness of any information it provides. It is the responsibility of the customer to verify the suitability of the product for its application. All design work supplied by Forge Europa Limited is to be assumed confidential and is the sole property of Forge Europa Limited. It must not be used, copied or disclosed to any third party without the prior written consent of Forge Europa Limited. All contracts are subject to Forge Europa Limited's General Terms and Conditions of Trading which can be found at www.forge-europa.co.uk. E&OE