

3.2mmx1.6mm SMD CHIP LED LAMP

Part Number: KPT-3216EC High Efficiency Red

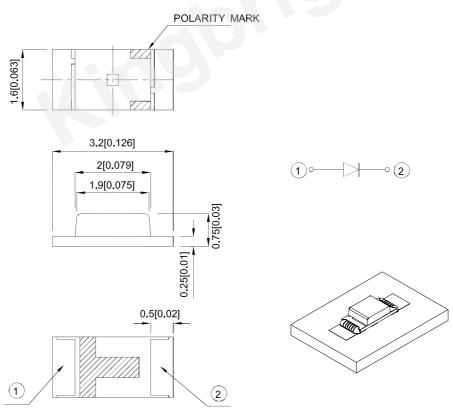
Features

- 3.2mmx1.6mm SMD LED, 0.75mm thickness.
- Low power consumption.
- Wide viewing angle.
- Ideal for backlight and indicator.
- Package : 2000pcs / reel.
- Moisture sensitivity level : level 3.
- RoHS compliant.

Description

The High Efficiency Red source color devices are made with Gallium Arsenide Phosphide on Gallium Phosphide Orange Light Emitting Diode.

Package Dimensions



- 1. All dimensions are in millimeters (inches).
- 2. Tolerance is $\pm 0.2(0.008")$ unless otherwise noted.
- The specifications, characteristics and technical data described in the datasheet are subject to change without prior notice.
 The device has a single mounting surface. The device must be mounted according to the specifications.

SPEC NO: DSAB1539 **REV NO: V.13A** DATE: AUG/25/2015 PAGE: 1 OF 5 ERP: 1203001913 **APPROVED: Wynec CHECKED: Allen Liu** DRAWN: M.Liu

Selection Guide

Part No.	Emitting Color (Material)	Lens Type	lv (mcd) [2] @ 20mA		Viewing Angle [1]
		2.	Min.	Тур.	201/2
KDT 2240FO	High Efficiency Red (GaAsP/GaP)	Water Clear	8	15	- 120°
KPT-3216EC			*3	*8	

Notes:

- 1. θ 1/2 is the angle from optical centerline where the luminous intensity is 1/2 of the optical peak value.
- Luminous intensity/ luminous Flux: +/-15%.
 Luminous intensity value is traceable to the CIE127-2007 compliant national standards.

Electrical / Optical Characteristics at TA=25°C

Symbol	Parameter	Emitting Color	Тур.	Max.	Units	Test Conditions
λpeak	Peak Wavelength	High Efficiency Red	627		nm	IF=20mA
λD [1]	Dominant Wavelength	High Efficiency Red	617		nm	IF=20mA
Δλ1/2	Spectral Line Half-width	High Efficiency Red	45		nm	IF=20mA
С	Capacitance	High Efficiency Red	15		pF	VF=0V;f=1MHz
VF [2]	Forward Voltage	High Efficiency Red	2	2.5	V	IF=20mA
lr	Reverse Current	High Efficiency Red		10	uA	V _R =5V

- Notes:
 1. Wavelength: +/-1nm.
 2. Forward Voltage: +/-0.1V.
 3. Wavelength value is traceable to the CIE127-2007 compliant national standards.
- Excess driving current and / or operating temperature higher than recommended conditions may result in severe light degradation or premature failure.

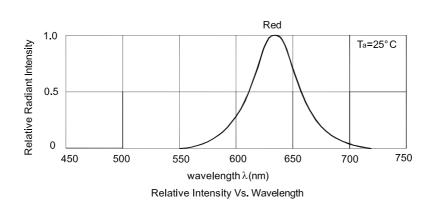
Absolute Maximum Ratings at TA=25°C

Parameter	Values	Units		
Power dissipation 75		mW		
DC Forward Current	30	mA		
Peak Forward Current [1]	160	mA		
Reverse Voltage	5	V		
Operating Temperature	-40°C To +85°C	-40°C To +85°C		
Storage Temperature	-40°C To +85°C	-40°C To +85°C		

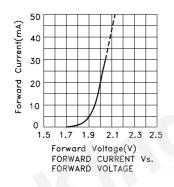
Note:

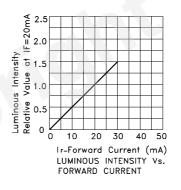
1. 1/10 Duty Cycle, 0.1ms Pulse Width.

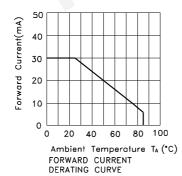
SPEC NO: DSAB1539 **REV NO: V.13A** DATE: AUG/25/2015 PAGE: 2 OF 5 **APPROVED: Wynec CHECKED: Allen Liu** DRAWN: M.Liu ERP: 1203001913

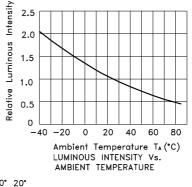


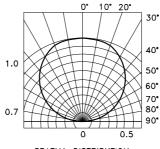
High Efficiency Red KPT-3216EC











SPATIAL DISTRIBUTION

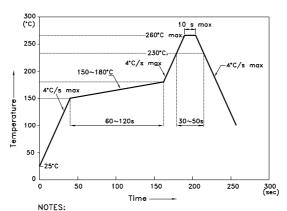
 SPEC NO: DSAB1539
 REV NO: V.13A
 DATE: AUG/25/2015
 PAGE: 3 OF 5

 APPROVED: Wynec
 CHECKED: Allen Liu
 DRAWN: M.Liu
 ERP: 1203001913

KPT-3216EC

Reflow soldering is recommended and the soldering profile is shown below. Other soldering methods are not recommended as they might cause damage to the product.

Reflow Soldering Profile For Lead-free SMT Process.



- NOTES:

 1.We recommend the reflow temperature 245°C(+/-5°C). The maximum soldering temperature should be limited to 260°C.

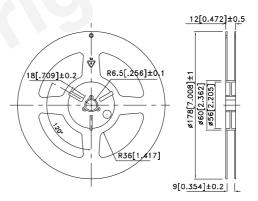
 2.Don't cause stress to the epoxy resin while it is exposed to high temperature.

 3.Number of reflow process shall be 2 times or less.

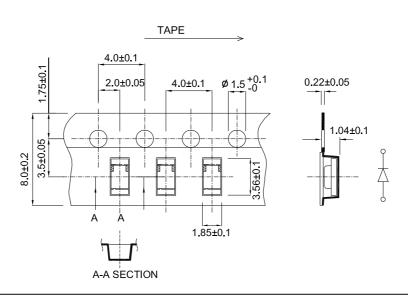
Recommended Soldering Pattern (Units: mm; Tolerance: ± 0.1)

1.75 2.0 1.75

Reel Dimension



Tape Dimensions (Units: mm)



SPEC NO: DSAB1539 **APPROVED: Wynec**

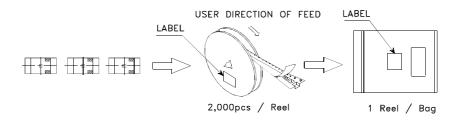
REV NO: V.13A CHECKED: Allen Liu

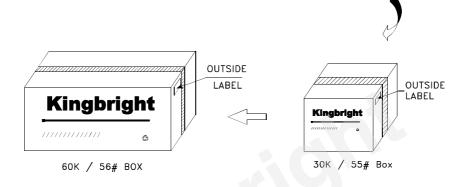
DATE: AUG/25/2015 DRAWN: M.Liu


PAGE: 4 OF 5 ERP: 1203001913

PACKING & LABEL SPECIFICATIONS

KPT-3216EC







Terms and conditions for the usage of this document

- 1. The information included in this document reflects representative usage scenarios and is intended for technical reference only.
- 2. The part number, type, and specifications mentioned in this document are subject to future change and improvement without notice. Before production usage customer should refer to the latest datasheet for the updated specifications.
- 3. When using the products referenced in this document, please make sure the product is being operated within the environmental and electrical limits specified in the datasheet. If customer usage exceeds the specified limits, Kingbright will not be responsible for any subsequent issues.
- 4. The information in this document applies to typical usage in consumer electronics applications. If customer's application has special reliability requirements or have life-threatening liabilities, such as automotive or medical usage, please consult with Kingbright representative for further assistance.
- 5. The contents and information of this document may not be reproduced or re-transmitted without permission by Kingbright.
- 6. All design applications should refer to Kingbright application notes available at http://www.kingbright.com/application_notes

 SPEC NO: DSAB1539
 REV NO: V.13A
 DATE: AUG/25/2015
 PAGE: 5 OF 5

 APPROVED: Wynec
 CHECKED: Allen Liu
 DRAWN: M.Liu
 ERP: 1203001913