
# **SIEMENS**

Data sheet 3RW40 37-1BB04



SIRIUS SOFT STARTER, S2, 63A, 30KW/400V, 40 DEGR., AC 200-480V, AC/DC 24V, SCREW TERMINALS

General technical data:	
product brand name	SIRIUS
Product feature	
<ul> <li>integrated bypass contact system</li> </ul>	Yes
<ul><li>Thyristors</li></ul>	Yes
Product function	
<ul> <li>Intrinsic device protection</li> </ul>	Yes
<ul> <li>motor overload protection</li> </ul>	Yes
<ul> <li>Evaluation of thermistor motor protection</li> </ul>	No
External reset	Yes
<ul> <li>Adjustable current limitation</li> </ul>	Yes
• inside-delta circuit	No
Product component Motor brake output	No
Equipment marking acc. to DIN EN 61346-2	Q
Equipment marking acc. to DIN 40719 extended	G
according to IEC 204-2 acc. to IEC 750	

Power Electronics:			
Product designation		soft starters for standard applications	
Operating current			
• at 40 °C Rated value	Α	63	
● at 50 °C Rated value	Α	58	
● at 60 °C Rated value	Α	53	
Mechanical power output for three-phase motors			
● at 230 V			

— at standard circuit at 40 °C Rated value	W	18 500
● at 400 V		
— at standard circuit at 40 °C Rated value	W	30 000
yielded mechanical performance [hp] for three-phase AC motor at 200/208 V at standard circuit at 50 °C Rated value	metric hp	15
Operating frequency Rated value	Hz	50 60
Relative negative tolerance of the operating frequency	%	-10
Relative positive tolerance of the operating frequency	%	10
Operating voltage at standard circuit Rated value	V	200 480
Relative negative tolerance of the operating voltage at standard circuit	%	-15
Relative positive tolerance of the operating voltage at standard circuit	%	10
Minimum load in % of I_M	%	20
Adjustable motor current for motor overload protection minimum rated value	Α	26
Continuous operating current in % of I_e at 40 °C	%	115
Active power loss at operating current at 40 °C during operation typical	W	12
Control electronics:		

Control electronics:		
Type of voltage of the control supply voltage		AC/DC
Control supply voltage frequency 1 Rated value	Hz	50
Control supply voltage frequency 2 Rated value	Hz	60
Relative negative tolerance of the control supply voltage frequency	%	-10
Relative positive tolerance of the control supply voltage frequency	%	10
Control supply voltage 1 with AC		
● at 50 Hz Rated value	V	24
● at 60 Hz Rated value	V	24
Relative negative tolerance of the control supply voltage with AC at 60 Hz	%	-20
Relative positive tolerance of the control supply voltage with AC at 60 Hz	%	20
Control supply voltage 1 for DC Rated value	V	24
Relative negative tolerance of the control supply voltage for DC	%	-20
Relative positive tolerance of the control supply voltage for DC	%	20
Display version for fault signal		red

Mechanical data:		
Size of engine control device	S2	

Width	mm	55
Height	mm	160
Depth	mm	170
Mounting type		screw and snap-on mounting
mounting position		With additional fan: With vertical mounting surface +/90° rotatable, with vertical mounting surface +/- 22.5° tiltable to the front and back Without additional fan: With vertical mounting surface +/-10° rotatable, with vertical mounting surface +/- 10° t
Required spacing with side-by-side mounting		
• upwards	mm	60
• at the side	mm	30
<ul><li>downwards</li></ul>	mm	40
Installation altitude at height above sea level	m	5 000
Cable length maximum	m	300
Number of poles for main current circuit		3
Connections/ Terminals:		
Type of electrical connection		and the state of t
• for main current circuit		screw-type terminals
for auxiliary and control current circuit		screw-type terminals
Number of NC contacts for auxiliary contacts		0
Number of NO contacts for auxiliary contacts		2
Number of CO contacts for auxiliary contacts		1
Type of connectable conductor cross-section for main contacts for box terminal using the front clamping point		
• solid		2x (1.5 16 mm²)
• finely stranded with core end processing		0.75 25 mm²
• stranded		0.75 35 mm²
Type of connectable conductor cross-section for main contacts for box terminal using the back clamping point		
• solid		2x (1.5 16 mm²)
• finely stranded with core end processing		1.5 25 mm²
• stranded		1.5 35 mm²
Type of connectable conductor cross-section for		

points

• solid

stranded

main contacts for box terminal using both clamping

• finely stranded with core end processing

Type of connectable conductor cross-section for AWG conductors for main contacts for box terminal

• using the back clamping point

16 ... 2

2x (1.5 ... 16 mm²)

2x (1.5 ... 16 mm²)

2x (1.5 ... 25 mm²)

18 2
2x (16 2)
2x (0.5 2.5 mm²)
2x (0.5 1.5 mm²)
2x (20 14)
2x (20 16)

Ambient conditions:		
Ambient temperature		
<ul><li>during operation</li></ul>	°C	-25 +60
during storage	°C	-40 <b>+</b> 80
Derating temperature	°C	40
Protection class IP		IP00

# Certificates/ approvals:

General Product Approval	EMC	For use in
		hazardous
		locations













### **Test Certificates**

# **Shipping Approval**

Special Test Certificate Type Test
Certificates/Test
Report





GL





### other

EnvironmentalDeclaration ofConfirmationsConformity

UL/CSA ratings:		
yielded mechanical performance [hp] for three-phase		
AC motor		
● at 220/230 V		

— at standard circuit at 50 °C Rated value	metric hp	20
● at 460/480 V		
— at standard circuit at 50 °C Rated value	metric hp	40
Contact rating of the auxiliary contacts acc. to UL		B300 / R300

#### Further information

Information- and Downloadcenter (Catalogs, Brochures,...)

http://www.siemens.com/industrial-controls/catalogs

Industry Mall (Online ordering system)

http://www.siemens.com/industrymall

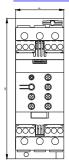
#### Cax online generator

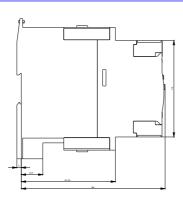
http://support.automation.siemens.com/WW/CAXorder/default.aspx?lang=en&mlfb=3RW40371BB04

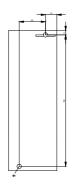
Service&Support (Manuals, Certificates, Characteristics, FAQs,...)

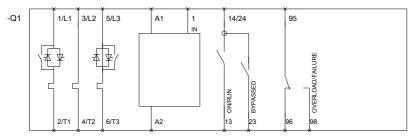
http://support.automation.siemens.com/WW/view/en/3RW40371BB04/all

Image database (product images, 2D dimension drawings, 3D models, device circuit diagrams, EPLAN macros, ...) <a href="http://www.automation.siemens.com/bilddb/index.aspx?attID9=3RW40371BB04&lang=en">http://www.automation.siemens.com/bilddb/index.aspx?attID9=3RW40371BB04&lang=en</a>









last modified: 15.01.2015