SMART SENSOR BUSINESS

Leuze electronic

the sensor people





Part no.: 50119720 CML720i-R05-480.A/L-M12 Light curtain receiver



Figure can vary

Contents

- Technical data
- Dimensioned drawings
- · Electrical connection
- · Operation and display
- Suitable transmitters
- Part number code
- Notes
- Accessories

Part no.: 50119720 – CML720i-R05-480.A/L-M12 – Light curtain receiver

Technical data

Basic data	
Series	720
Operating principle	Throughbeam principle
Device type	Receiver
Contains	
	2x BT-NC sliding block
Application	Object measurement
Special design	
Special design	Crossed-beam scanning Diagonal-beam scanning Parallel-beam scanning
Optical data	
Dperating range	Guaranteed operating range
Operating range	0.1 3.5 m
Operating range limit	Typical operating range
Operating range limit	0.1 4.5 m
Measurement field length	480 mm
Number of beams	96 Piece(s)
Beam spacing	5 mm
Measurement data	
Vinimum object diameter	10 mm
Minimum object diameter Electrical data Protective circuit	Polarity reversal protection Short circuit protected
Electrical data	Polarity reversal protection
Electrical data	Polarity reversal protection Short circuit protected
Electrical data Protective circuit	Polarity reversal protection Short circuit protected
Electrical data Protective circuit Performance data	Polarity reversal protection Short circuit protected Transient protection
Electrical data Protective circuit Performance data Supply voltage U _B	Polarity reversal protection Short circuit protected Transient protection 18 30 V , DC
Electrical data Protective circuit Performance data Supply voltage UB Residual ripple	Polarity reversal protection Short circuit protected Transient protection 18 30 V , DC 0 15 % , From U _B 0 165 mA , The specified values refer to the entire package con-
Electrical data Protective circuit Performance data Supply voltage UB Residual ripple Open-circuit current	Polarity reversal protection Short circuit protected Transient protection 18 30 V , DC 0 15 % , From U _B 0 165 mA , The specified values refer to the entire package con-
Electrical data Protective circuit Performance data Supply voltage UB Residual ripple Open-circuit current Inputs/outputs selectable	Polarity reversal protection Short circuit protected Transient protection 18 30 V , DC 0 15 % , From U _B 0 165 mA , The specified values refer to the entire package con- sisting of transmitter and receiver.
Electrical data Protective circuit Performance data Supply voltage UB Residual ripple Open-circuit current Inputs/outputs selectable Output current, max.	Polarity reversal protection Short circuit protected Transient protection 18 30 V , DC 0 15 % , From U _B 0 165 mA , The specified values refer to the entire package con- sisting of transmitter and receiver.
Electrical data Protective circuit Performance data Supply voltage UB Residual ripple Open-circuit current Inputs/outputs selectable Output current, max. Input resistance	Polarity reversal protection Short circuit protected Transient protection 18 30 V , DC 0 15 % , From U _B 0 165 mA , The specified values refer to the entire package con- sisting of transmitter and receiver.
Electrical data Protective circuit Performance data Supply voltage UB Residual ripple Open-circuit current Inputs/outputs selectable Output current, max. Input resistance Number of inputs/outputs selectable	Polarity reversal protection Short circuit protected Transient protection 18 30 V , DC 0 15 % , From UB 0 165 mA , The specified values refer to the entire package consisting of transmitter and receiver. 100 mA 6,000 Ω 4 Piece(s)
Electrical data Protective circuit Performance data Supply voltage UB Residual ripple Open-circuit current Inputs/outputs selectable Output current, max. Input resistance Number of inputs/outputs selectable Type	Polarity reversal protection Short circuit protected Transient protection 18 30 V , DC 0 15 % , From U _B 0 165 mA , The specified values refer to the entire package con- sisting of transmitter and receiver. 100 mA 6,000 Ω 4 Piece(s) Inputs/outputs selectable
Electrical data Protective circuit Performance data Supply voltage UB Residual ripple Open-circuit current Inputs/outputs selectable Output current, max. Input resistance Number of inputs/outputs selectable Type Voltage type, outputs	Polarity reversal protection Short circuit protected Transient protection 18 30 V , DC 0 15 % , From UB 0 165 mA , The specified values refer to the entire package consisting of transmitter and receiver. 100 mA 6,000 Ω 4 Piece(s) Inputs/outputs selectable DC
Electrical data Protective circuit Performance data Supply voltage UB Residual ripple Open-circuit current Inputs/outputs selectable Output current, max. Input resistance Number of inputs/outputs selectable Type Voltage type, outputs Switching voltage, outputs	Polarity reversal protection Short circuit protected Transient protection 18 30 V , DC 0 15 % , From U _B 0 165 mA , The specified values refer to the entire package con- sisting of transmitter and receiver. 100 mA 6,000 Ω 4 Piece(s) Inputs/outputs selectable DC Typ. U _B / 0 V
Electrical data Protective circuit Performance data Supply voltage UB Residual ripple Open-circuit current Inputs/outputs selectable Output current, max. Input resistance Number of inputs/outputs selectable Type Voltage type, outputs Switching voltage, outputs Voltage type, inputs	Polarity reversal protection Short circuit protected Transient protection 18 30 ∨ , DC 0 15 % , From UB 0 15 % , From UB 0 165 mA , The specified values refer to the entire package consisting of transmitter and receiver. 100 mA 6,000 Ω 4 Piece(s) Inputs/outputs selectable DC Typ. U _B / 0 ∨ DC high: ≥6V
Electrical data Protective circuit Performance data Supply voltage UB Residual ripple Open-circuit current Inputs/outputs selectable Output current, max. Input resistance Number of inputs/outputs selectable Type Voltage type, outputs Switching voltage, outputs Voltage type, inputs Switching voltage, inputs	Polarity reversal protection Short circuit protected Transient protection 18 30 ∨ , DC 0 15 % , From UB 0 15 % , From UB 0 165 mA , The specified values refer to the entire package con sisting of transmitter and receiver. 100 mA 6,000 Ω 4 Piece(s) Inputs/outputs selectable DC Typ. U _B / 0 ∨ DC high: ≥6V
Electrical data Protective circuit Performance data Supply voltage UB Residual ripple Open-circuit current Inputs/outputs selectable Output current, max. Input resistance Number of inputs/outputs selectable Type Voltage type, outputs Switching voltage, outputs Switching voltage, inputs Switching voltage, inputs Input/output 1	Polarity reversal protection Short circuit protected Transient protection 18 30 V , DC 0 15 % , From UB 0 15 mA , The specified values refer to the entire package con sisting of transmitter and receiver. 100 mA 6,000 Ω 4 Piece(s) Inputs/outputs selectable DC Typ. UB / 0 V DC high: ≥6V low: ≤4V
Electrical data Protective circuit Performance data Supply voltage UB Residual ripple Open-circuit current Inputs/outputs selectable Output current, max. Input resistance Number of inputs/outputs selectable Type Voltage type, outputs Switching voltage, outputs Switching voltage, inputs Switching voltage, inputs Input/output 1 Activation/disable delay	Polarity reversal protection Short circuit protected Transient protection 18 30 V , DC 0 15 % , From UB 0 155 mA , The specified values refer to the entire package con sisting of transmitter and receiver. 100 mA 6,000 Ω 4 Piece(s) Inputs/outputs selectable DC Typ. UB / 0 V DC high: ≥6V low: ≤4V
Electrical data Protective circuit Performance data Supply voltage UB Residual ripple Open-circuit current Inputs/outputs selectable Output current, max. Input resistance Number of inputs/outputs selectable Type Voltage type, outputs Switching voltage, outputs Switching voltage, inputs Switching voltage, inputs Input/output 1 Activation/disable delay	Polarity reversal protection Short circuit protected Transient protection 18 30 V , DC 0 15 % , From UB 0 155 mA , The specified values refer to the entire package consisting of transmitter and receiver. 100 mA 6,000 Ω 4 Piece(s) Inputs/outputs selectable DC Typ. UB / 0 V DC high: ≥6V low: ≤4V
Electrical data Protective circuit Performance data Supply voltage UB Residual ripple Open-circuit current Inputs/outputs selectable Output current, max. Input resistance Number of inputs/outputs selectable Type Voltage type, outputs Switching voltage, outputs Switching voltage, inputs Switching voltage, inputs Input/output 1 Activation/disable delay	Polarity reversal protection Short circuit protected Transient protection 1830 V , DC 015 % , From UB 0165 mA , The specified values refer to the entire package consisting of transmitter and receiver. 100 mA 6,000 Ω 4 Piece(s) Inputs/outputs selectable DC Typ. U _B / 0 V DC high: ≥6V low: ≤4V

Leuze electronic GmbH + Co. KG, In der Braike 1, 73277 Owen Phone: +49 7021 573-0, Fax: +49 7021 573-199 info@leuze.com • www.leuze.com We reserve the right to make technical changes • eng 2019-12-07 2 / 9

Part no.: 50119720 – CML720i-R05-480.A/L-M12 – Light curtain receiver

Interface				
	IO-Link			
Type	IO-LIIK			
COM mode	COM2			
Specification	V1.0.1			
Specification	V1.1			
Min. cycle time	COM2 = 2.3 ms			
Service interface				
Туре	IO-Link			
IO-Link				
Function	Configuration via software Service			
Connection				
Number of connections	2 Piece(s)			
Plug outlet	Axial			
Connection 1				
Function	Configuration interface Signal IN Signal OUT Voltage supply			
Type of connection	Connector			
Thread size	M12			
Туре	Male			
Material	Metal			
No. of pins	8 -pin			
Encoding	A-coded			
Connection 2				
Function	Connection to transmitter			
Type of connection	Connector			
Thread size	M12			
Туре	Female			
Material	Metal			
No. of pins	5 -pin			
Encoding	A-coded			
Mechanical data				
Design	Cubic			
Dimension (W x H x L)	29 mm x 35.4 mm x 555 mm			
Housing material	Metal , Aluminum			
Lens cover material	Plastic			
Net weight	700 g			
Housing color	Silver			
Type of fastening	Groove mounting Via optional mounting device			
Operation and display				
Type of display	LED OLED display			
Number of LEDs	2 Piece(s)			

Part no.: 50119720 – CML720i-R05-480.A/L-M12 – Light curtain receiver

Type of configuration	Software				
	Teach-in				
Operational controls	Membrane keyboard				
Environmental data					
Ambient temperature, operation	-30 60 °C				
Ambient temperature, storage	-40 70 °C				
Certifications					
Degree of protection	IP 65				
Protection class	III				
Certifications	c CSA US				
Standards applied	IEC 60947-5-2				
Classification					
Customs tariff number	90314990				
eCl@ss 8.0	27270910				
eCl@ss 9.0	27270910				
ETIM 5.0	EC002549	C002549			

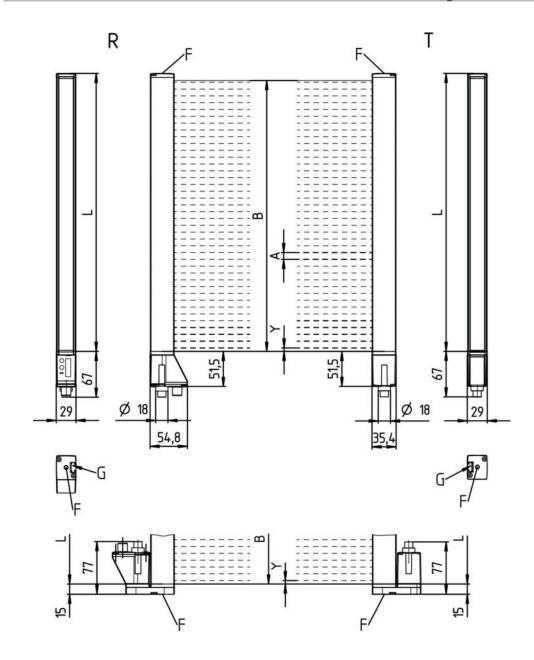
EC002549

Dimensioned drawings

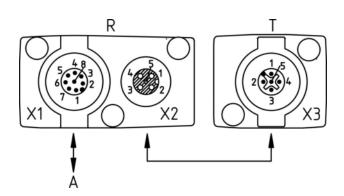
All dimensions in millimeters

ETIM 6.0

Part no.: 50119720 – CML720i-R05-480.A/L-M12 – Light curtain receiver



- A Beam spacing 5 mm B Measurement field length 480 mm
- F M6 thread
- G Fastening groove
- L Profile length 488 mm
- T Transmitter
- R Receiver
- Y 2.5 mm



Leuze electronic GmbH + Co. KG, In der Braike 1, 73277 Owen Phone: +49 7021 573-0, Fax: +49 7021 573-199

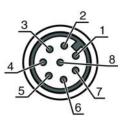
Part no.: 50119720 – CML720i-R05-480.A/L-M12 – Light curtain receiver

A PWR / SW IN/OUT

Electrical connection

Connection 1		
Function	Configuration interface Signal IN Signal OUT Voltage supply	
Type of connection	Connector	
Thread size	M12	
Туре	Male	
Material	Metal	
No. of pins	8 -pin	
Encoding	A-coded	

Pin	Pin assignment
1	V+
2	101
3	GND
4	IO-Link
5	102
6	103
7	IO4
8	GND



Connection 2	
Function	Connection to transmitter
Type of connection	Connector
Thread size	M12
Туре	Female
Material	Metal
No. of pins	5 -pin
Encoding	A-coded

Pin	Pin assignment			
1	FE/SHIELD			
2	V+			
3	GND			
4	RS 485 Tx+			
5	RS 485 Tx-			



Part no.: 50119720 – CML720i-R05-480.A/L-M12 – Light curtain receiver

Operation and display

LEDs

LED	Display	Meaning
1	Green, continuous light	Operational readiness
	Green, flashing	Teach / error
		Measurement frequency display
2	Yellow, continuous light	Light path free, with function reserve
	Yellow, flashing	No function reserve
	Off	Object detected

Suitable transmitters

Part no.	Designation	Article	Description
50119373	CML720i- T05-480.A-M12	Light curtain transmitter	Operating range: 0.1 3.5 m Connection: Connector, M12, Axial, 5 -pin

Part number code

Part designation: CML7XXi-YZZ-AAAA.BCCCDDD-EEEFFF

CML	Operating principle: Measuring light curtain
7XXi	Series: 720i: 720i series 730i: 730i series
Y	Device type: T: transmitter R: receiver
ZZ	Beam spacing: 05: 5 mm 10: 10 mm 20: 20 mm 40: 40 mm
AAAA	Measurement field length [mm], dependent on beam spacing
В	Equipment: A: connector outlet, axial R: rear connector outlet
CCC	Interface: L: IO-Link /CN: CANopen /PB: PROFIBUS /PN: PROFINET /CV: Analog current and voltage output /D3: RS 485 Modbus
DDD	Special equipment: -PS: Power Setting
EEE	Electrical connection: M12: M12 connector
FFF	-EX: Explosion protection:

Note

A list with all available device types can be found on the Leuze electronic website at www.leuze.com.

Part no.: 50119720 – CML720i-R05-480.A/L-M12 – Light curtain receiver

Notes

Observe intended use!

- This product is not a safety sensor and is not intended as personnel protection.
- The product may only be put into operation by competent persons.
- Only use the product in accordance with its intended use.

For UL applications:

• For UL applications, use is only permitted in Class 2 circuits in accordance with the NEC (National Electric Code).

 These proximity switches shall be used with UL Listed Cable assemblies rated 30V, 0.5A min, in the field installation, or equivalent (categories: CYJV/CYJV7 or PVVA/PVVA7)

Accessories

Connection technology - Connection cables

	Part no.	Designation	Article	Description
50		KD S-M12-8A- P1-050		Connection 1: Connector, M12, Axial, Female, A-coded, 8 -pin Connection 2: Open end Shielded: Yes Cable length: 5,000 mm Sheathing material: PUR

Connection technology - Interconnection cables

Part no.	Designation	Article	Description
	KDS DN-M12-5A- M12-5A-P3-050	cable	Suitable for interface: IO-Link, DeviceNet, CANopen Connection 1: Connector, M12, Axial, Female, A-coded, 5 -pin Connection 2: Connector, M12, Axial, Male, A-coded, 5 -pin Shielded: Yes Cable length: 5,000 mm Sheathing material: PUR

Mounting technology - Mounting brackets

Part no.	Designation	Article	Description
50142900	BT 700M.5-2SET	Mounting device set	Contains: 2x mounting brackets, 1 teach template, 4 M6 x 10 screws Design of mounting device: Bracket mounting Fastening, at system: Through-hole mounting, T slotted hole Mounting bracket, at device: Screw type, Sliding block Type of mounting device: Rigid Material: Steel

Part no.: 50119720 – CML720i-R05-480.A/L-M12 – Light curtain receiver

Mounting technology - Swivel mounts

	Part no.	Designation	Article	Description
ęł.	429046	BT-2R1	set	Contains: 2x BT-R swivel mount, 1 cylinder for mounting on the light curtain Fastening, at system: Through-hole mounting Mounting bracket, at device: Clampable Type of mounting device: Turning, 360° Material: Metal, Plastic

Part no.	Designation	Article	Description
50121098	SET MD12-US2-IL1.1 + Zub.		Interface: USB Connections: 2 Piece(s) Degree of protection: IP 20

Services

Part no.	Designation	Article	Description
S981001	CS10-S-110	Start-up support	Details: Performed at location of customer's choosing, duration: max. 10 hours. Conditions: Devices and connection cables are already mounted, price not including travel costs and, if applicable, accommodation expenses. Restrictions: No mechanical (mounting) and electrical (wiring) work performed, no changes (attachments, wiring, programming) to third-party components in the nearby environment.
S981005	CS10-T-110	Product training	Details: Location and content to be agreed upon, duration: max. 10 hours. Conditions: Price not including travel costs and, if applicable, accommodation expenses. Restrictions: Travel costs and accommodation expenses charged separately and according to expenditure.

Note

A list with all available accessories can be found on the Leuze electronic website in the Download tab of the article detailed page.