
Surface Mountable PTC Resettable Fuse 1206

multicomp

RoHS

Compliant



Applications

All high density boards.

Features

- Small Surface Mountable
- Solid State
- Faster Time to Trip
- Lower Resistance
- -40°C to 85°C Temperature Range
- Halogen Free

Electrical Characteristics

Part Number	Hold Current	Trip Current	Rated Voltage	Max. Current	Typical Power	Max. Time to Trip		Resistance	
Fait Number	Ін (А)	Іт (А)	V _{MAX} (V DC)	Імах. (А)	Pd (W)	Current (A)	Time (Sec)	Rmin. (Ω)	R1max. (Ω)
MC011013	0.5	1	8	100	0.4	8	0.1	0.15	0.7
MC011036	0.2	0.4	30	100	0.4	8	0.1	0.6	2.5
MC011037	0.35	0.75	16	100	0.4	8	0.1	0.3	1.2
MC011043	0.2	0.4	30	100	0.4	8	0.1	0.6	2.5

 I_H = Hold current-maximum current at which the device will not trip at 23°C still air.

 $\ensuremath{\mathsf{I}}\ensuremath{\mathsf{T}}$ = Trip current-minimum current at which the device will always trip at 23°C still air.

VMAX = Maximum voltage device can withstand without damage at it rated current.(IMAX.)

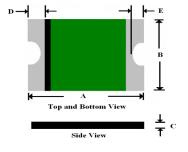
IMAX = Maximum fault current device can withstand without damage at rated voltage. (VMAX.)

Pd = Typical power dissipated-type amount of power dissipated by the device when in the tripped state in 23°C still air environment.

RMIN = Minimum device resistance at 23°C prior to tripping.

R1_{MAX} = Maximum device resistance at 23°C measured 1 hour after tripping or reflow soldering of 260°C for 20 seconds. Termination pad materials: Pure Tin

Dimensions



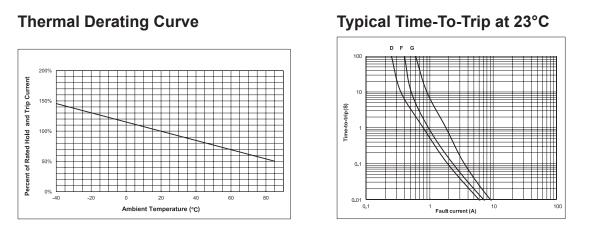
Part Number	А		В		С		D		E	
	Min.	Max.								
MC011013	3	3.5	1.5	1.8	0.25	0.55	0.1	0.75	0.1	0.45
MC011036	3	3.5	1.5	1.8	0.45	0.75	0.1	0.75	0.1	0.45
MC011037	3	3.5	1.5	1.8	0.3	0.75	0.1	0.75	0.1	0.45
MC011043	3	3.5	1.5	1.8	0.45	0.75	0.1	0.75	0.1	0.45

Dimensions : Millimetres

www.element14.com www.farnell.com www.newark.com







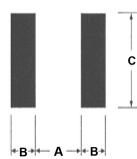
G = MC011013 D = MC011036 F = MC011037 D = MC011036

Material Specifications

- Terminal Pad Material: Pure Tin
- Soldering Characteristics: Meets EIA specifications RS 186-9E, ANSI/J-std-002 Category 3

Pad Layouts – Solder Reflow and Rework Recommendations

The dimension in the table below provide the recommended pad layout.



Pad Dimensions						
Α	В	С				
Nominal	Nominal	Nominal				
2mm	1mm	1.9mm				

Profile Feature	Pb-Free Assembly		
Average Ramp-Up Rate (Tsmax to Tp)	3°C / second max.		
Preheat: Temperature Min (Tsmin) Temperature Max (Tsmax) Time (tsmin to tsmax)	150°C 200°C 60 - 180 seconds		
Time Maintained Above: Temperature T(L) Time t(L)	217°C 60 - 150 seconds		
Peak/Classification Temperature (Tp):	260°C		
Time within 5°C of Actual Peak: Temperature (tp)	20 - 40 seconds		
Ramp-Down Rate:	6°C / second max.		
Time 25°C to Peak Temperature:	8 minutes max.		

Note: 1. All temperature refers to the package; measured on the package body surface.

www.element14.com www.farnell.com www.newark.com



Surface Mountable PTC Resettable Fuse 1206

multicomp

Solder Reflow:

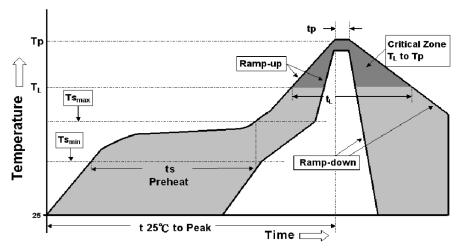
Due to "Lead Free" nature, Temperature and Dwelling time for the soldering zone is higher than those for Regular. This may cause damage to other components.

- 1. Recommended max past thickness > 0.25mm.
- 2. Devices can be cleaned using standard methods and aqueous solvent.
- 3. Rework use standard industry practices.
- 4. Storage Environment : < 30°C / 60%RH

Caution

- 1. If reflow temperatures exceed the recommended profile, devices may not meet the performance requirements.
- 2. Devices are not designed to be wave soldered to the bottom side of the board.

Reflow Profile



Part Number Table

Description	Part Number		
SMD PTC Resettable Fuse, 0.5A, 8V, 1206	MC011013		
SMD PTC Resettable Fuse, 0.2A, 30V, 1206	MC011036		
SMD PTC Resettable Fuse, 0.35A, 16V, 1206	MC011037		
SMD PTC Resettable Fuse, 0.2A, 30V, 1206	MC011043		

Important Notice : This data sheet and its contents (the "Information") belong to the members of the Premier Farnell group of companies (the "Group") or are licensed to it. No licence is granted for the use of it other than for information purposes in connection with the products to which it relates. No licence of any intellectual property rights is granted. The Information is subject to change without notice and replaces all data sheets previously supplied. The Information supplied is believed to be accurate but the Group assumes no responsibility for its accuracy or completeness, any error in or omission from it or for any use made of it. Users of this data sheet should check for themselves the Information and the suitability of the products for their purpose and not make any assumptions based on information included or omitted. Liability for loss or damage resulting from any reliance on the Information or use of it (including liability resulting from negligence or where the Group was aware of the possibility of such loss or damage arising) is excluded. This will not operate to limit or restrict the Group's liability for death or personal injury resulting from its negligence. Multicomp is the registered trademark of the Group. © Premier Farnell Limited 2016.

www.element14.com www.farnell.com www.newark.com

