

This range of panel mounting LED indicators consists of many different bezel styles, types of LED's and colours. The range has developed to meet the different needs of panel design including IP66 and IP67 environmentally sealed versions for use where a front panel seal is needed.


The vandal resistant LED indicators are designed to complement the vandal resistant switches (see the Switch Section), they have similar profiles with stainless steel bodies, sealing to IP66 & 68 and are built to withstand harsh environments.

345-346
347-351
352-358
359-360
361
362-364



## Vandal Resistant LED Indicators

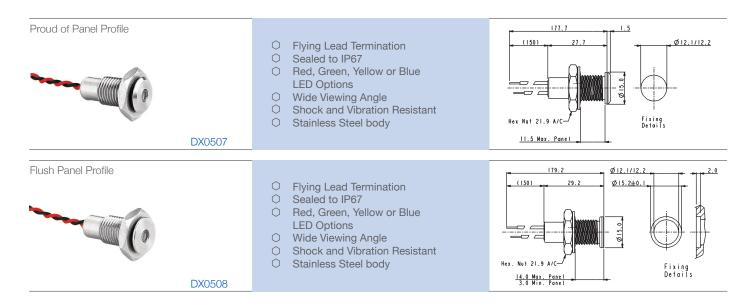




Specifications	DX0505/Col/Voltage	DX0506/Col/Voltage
Terminations: Forward Voltage:	Solder Tab/2.8mm Tab Red 1.85V, Green 2.2V, Yellow 2.0V, Blue 3.8V	Solder Tab/2.8mm Tab Red 1.85V, Green 2.2V, Yellow 2.0V, Blue 3.8V
Cont. Forward Current: (max)	Red 30mA, Green 25mA, Yellow 30mA, Blue 25mA	Red 30mA, Green 25mA, Yellow 30mA, Blue 25mA
Power Dissipation:	Red 100mW, Green 105mW, Yellow 125mW, Blue 120mW	Red 100mW, Green 105mW, Yellow 125mW, Blue 120mW
Reverse Current: (@Vr = 5V)	Red 10µA max., Green 10µA max., Yellow 10µA max., Blue 50µA max.	Red 10μA max., Green 10μA max., Yellow 10μA max., Blue 50μA max.
LED Luminous Intensity:	Red 2000mcd, Green 100mcd, Yellow 400mcd, Blue 1600mcd (typ)	Red 2000mcd, Green 100mcd, Yellow 400mcd, Blue 1600mcd (typ)
Operating Temp. Range:	-40°C to +80°C	-40°C to +80°C
Storage Temperature:	-40°C to +85°C	-40°C to +85°C
Sealing (Front of panel):	Protection Classification IP67 to EN60529:1992+A2:2013	Protection Classification IP67 to EN60529:1992+A2:2013
Materials Body: Lens: O Ring (external): (internal):	Stainless Steel Polycarbonate UL94V-0 Nitrile Silicone	Stainless Steel Polycarbonate UL94V-0 Nitrile Silicone
Tightening Torque	0.5Nm - 0.9Nm (4.4lbf.in 8.0lbf.in.)	0.5Nm - 0.9Nm (4.4lbf.in 8.0lbf.in.)
Thread Size:	M12 x 1.25-6g	M12 x 1.25-6g
LED Colours:	/RD (Red), /GN (Green), /YL (Yellow) /BL (Blue), with colour coded insulator	/RD (Red), /GN (Green), /YL (Yellow) /BL (Blue), with colour coded insulator
LED Voltage:	/12 (12V d.c.), /24 (24V d.c.) or /00 (no ballast resistor)	/12 (12V d.c.), /24 (24V d.c.) or /00 (no ballast resistor)
RoHS	Compliant	Compliant

## Vandal Resistant LED Indicators





Specifications	DX0507/Col/Voltage	DX0508/Col/Voltage
Terminations: Forward Voltage:	Flying Leads Red 1.85V, Green 2.2V, Yellow 2.0V, Blue 3.8V	Flying Leads Red 1.85V, Green 2.2V, Yellow 2.0V, Blue 3.8V
Cont. Forward Current: (max)	Red 30mA, Green 25mA, Yellow 30mA, Blue 25mA	Red 30mA, Green 25mA, Yellow 30mA, Blue 25mA
Power Dissipation:	Red 100mW, Green 105mW, Yellow 125mW, Blue 120mW	Red 100mW, Green 105mW, Yellow 125mW, Blue 120mW
Reverse Current: (@Vr = 5V)	Red 10µA max., Green 10µA max., Yellow 10µA max., Blue 50µA max.	Red 10µA max., Green 10µA max., Yellow 10µA max., Blue 50µA max.
LED Luminous Intensity:	Red 2000mcd, Green 100mcd, Yellow 400mcd, Blue 1600mcd (typ)	Red 2000mcd, Green 100mcd, Yellow 400mcd, Blue 1600mcd (typ)
Operating Temp. Range:	-40°C to +80°C	-40°C to +80°C
Storage Temperature:	-40°C to +85°C	-40°C to +85°C
Sealing (Front of panel):	Protection Classification IP67 to EN60529:1992+A2:2013	Protection Classification IP67 to EN60529:1992+A2:2013
Materials Body: Lens: O Ring (external): (internal):	Stainless Steel Polycarbonate UL94V-0 Nitrile Silicone	Stainless Steel Polycarbonate UL94V-0 Nitrile Silicone
Tightening Torque	0.5Nm - 0.9Nm (4.4lbf.in 8.0lbf.in.)	0.5Nm - 0.9Nm (4.4lbf.in 8.0lbf.in.)
Thread Size:	M12 x 1.25-6g	M12 x 1.25-6g
LED Colours:	/RD (Red), /GN (Green), /YL (Yellow) /BL (Blue), with colour coded insulator	/RD (Red), /GN (Green), /YL (Yellow) /BL (Blue), with colour coded insulator
LED Voltage:	/12 (12V d.c.), /24 (24V d.c.) or /00 (no ballast resistor)	/12 (12V d.c.), /24 (24V d.c.) or /00 (no ballast resistor)
RoHS	Compliant	Compliant

#### Indicators 5mm LED Indicators



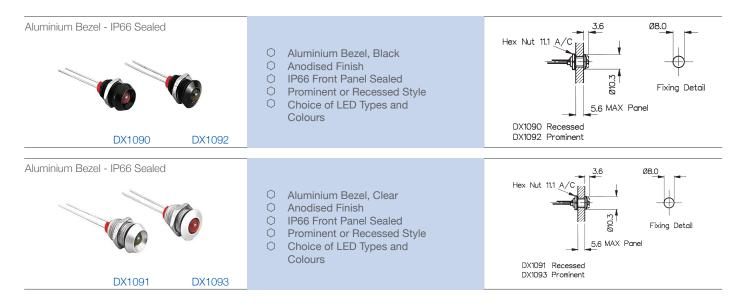


Specifications	DX0998 Colour/Options	DX1120, DX1121/Colour/Options
Bezel Material:	Brass, Chrome Plated	Glass Filled Nylon
Style:	Recessed (DX0998)	Recessed (DX1120) Prominent (DX1121)
Operating Temp. Range:	Dependent on LED used	Dependent on LED used
Storage Temperature:	Dependent on LED used	Dependent on LED used
LED Colours:	/RD (Red), /GN (Green), /YL (Yellow), /BL (Blue), /TR (Tri Colour), /D1 (Dual Colour - Red/Green), /D2 (Dual Colour - Red/Amber), /D3 (Dual Colour - Green/Amber)	/RD (Red), /GN (Green), /YL (Yellow), /BL (Blue), /TR (Tri Colour), /D1 (Dual Colour - Red/Green), /D2 (Dual Colour - Red/Amber), /D3 (Dual Colour - Green/Amber)
LED Options:	/02 (Flashing, Green or Red only)	/02 (Flashing, Green or Red only)
Thread Size:	0.312" x 32TPI	0.312" x 32TPI
RoHS	Compliant	Compliant

See Page 212 for LED options and specifications\*

#### Indicators 5mm LED Indicators





Specifications	DX1090, DX1092/Colour/Options	DX1091, DX1093/Colour/Options
Materials:	Aluminium - Black	Aluminium - Clear
Style:	Recessed (DX1090) Prominent (DX1092)	Recessed (DX1091) Prominent (DX1093)
Operating Temp. Range:	Dependent on LED used	Dependent on LED used
Storage Temperature:	Dependent on LED used	Dependent on LED used
Sealing (Front of panel):	Protection Classification IP66 to EN60529:1992+A2:2013	Protection Classification IP66 to EN60529:1992+A2:2013
Tightening Torque:	0.056Nm (8ozf.in.) min	0.056Nm (8ozf.in.) min
Lead Solder Time:	260°C for 5 seconds max.	260°C for 5 seconds max.
LED Colours:	/RD (Red), /GN (Green), /YL (Yellow), /BL (Blue), /TR (Tri Colour), /D1 (Dual Colour - Red/Green), /D2 (Dual Colour - Red/Amber), /D3 (Dual Colour - Green/Amber)	/RD (Red), /GN (Green), /YL (Yellow), /BL (Blue), /TR (Tri Colour), /D1 (Dual Colour - Red/Green), /D2 (Dual Colour - Red/Amber), /D3 (Dual Colour - Green/Amber)
Thread Size:	0.312" x 32TPI	0.312" x 32TPI
RoHS	Compliant	Compliant

See Page 212 for LED options and specifications

## Amm LED Indicators





Specifications	DX1116, DX1118/Colour	DX1117, DX1119/Colour
Bezel Materials:	Brass, Chrome Plated	Aluminium, Black Anodised
Style:	Recessed (DX1116) Prominent (DX1118)	Recessed (DX1117) Prominent (DX1119)
Operating Temp. Range:	Dependent on LED used	Dependent on LED used
Storage Temperature:	Dependent on LED used	Dependent on LED used
Lead Solder Time:	260°C for 5 seconds max.	260°C for 5 seconds max.
LED Colours:	/RD (Red), /GN (Green), /YL (Yellow), /BL (Blue)	/RD (Red), /GN (Green), /YL (Yellow), /BL (Blue)
RoHS	Compliant	Compliant

See Page 213 for LED specifications\*

### Indicators 5mm LED options



#### 5mm LEDs STANDARD

Specification	Red	Green	Yellow	Blue	
Luminous Intensity @20mA:	25mcd	20mcd	20mcd	21mcd	27 MIN
Forward voltage:	2.0V	2.0V	2.1V	3.5V	
Cont. Forward Current (max):	30mA	25mA	30mA	30mA	3 ANODE (+)
Power Dissipation:	105mW (i	max) @20°C A	mbient	120mW	
Reverse Current:	10µA	10µA	10µA	50µA	0.5
Reverse Voltage:	5V (max)	5V (max)	5V (max)	5V (max)	
Operating Temp:		10°C to +85°C		–20°C to +80°C	
Part No:	/RD	/GN	/YL	/BL	

#### 5mm LEDs FLASHING

Specification	Red	Green
Luminous Intensity @20mA: Forward voltage: Cont. Forward Current (max):	1.2mcd 2.0-15.0V 10-30mA	20mcd 2.0V 25mA
Power Dissipation: Flash Frequency @ 3V supply: Operating Temp:	2.2H	@ 20°C ambient z (typ) o +70°C
Part No:	/RD/02	/GN/02

#### 5mm LEDs TRI COLOUR

Specification	Red/Green/Amber	
Luminous Intensity @20mA: Forward voltage: Cont. Forward Current (max): Power Dissipation: Reverse Current: Reverse Voltage: Operating Temp: Part No:	2.5mcd 2.4V 30mA (max) 150mW (max) @ 20°C Ambient 100μA 5V (max) -40°C to +70°C /TR	CATHODE

#### 5mm LEDs DUAL COLOUR

Specifications	Red/Green	Red/Amber	Green/Amber	
Luminous Intensity: Forward voltage: Cont. Forward Current: Power Dissipation: Reverse Current: Reverse Voltage: Operating Temp: Part No:	4.5/5mcd 2.2V 30mA/30mA 100mW/100mW 100mA 5V (max) /D1	4.5/4mcd 2.2V 30mA/20mA 100mW/60mW 100mA 5V (max) -40°C to +85°C /D2	4/5mcd 2.2V 30mA/20mA 100mW/60mW 100mA 5V (max) /D3	L.O MIN 2 25.0 MIN RED RED RED RED VELLOW YELLOW COREN

# Amm LED Options



#### 4mm LEDs Standard

Specifications	Red	Green	Yellow	Blue	
Luminous Intensity @10mA: Forward voltage: Cont. Forward Current (max): Power Dissipation (max) @ 20°C Ambient: Reverse Current: Reverse Voltage: Part No:	2.5mcd 2.0V 30mA 100mW 10µA 5V (max) /RD	2.5mcd 2.1V 30mA 100mW 10µA 5V (max) /GN	2.5mcd 2.0V 20mA 85mW 10µA 5V (max) /YL	50mcd 3.8V 30mA 120mW 50μA 5V (max) /BL	ANODE CATHODE

#### Part No Breakdown

DXxxxx	/ xx /	XX	
Bezel Type	LED Colour RD = Red GN = Green YL = Yellow BL = Blue D1 = Dual Colour - 5mm (Red/ Green) D2 = Dual Colour - 5mm (Red/ Amber) D3 = Dual Colour - 5mm (Green/ Amber) TR = Tri Colour - 5mm (Red/ Green/Amber)	LED Options Blank = Standard 02 = Flashing - 5mm (Red or Green only)	

Example: DX1092/RD/02 = Black Aluminum IP66 Prominent Bezel, with Red flashing LED