



RoHS Compliant

Features:

- · High reliability with RU02 paste
- Miniature, high density packaging
- · Combination of different ohmic values are available

Specifications:

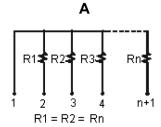
Temperature coefficient : 50Ω to $1M\Omega$: ± 200 PPM/°C $<50\Omega$ and $>1M\Omega$: ± 250 PPM/°C

 $\begin{tabular}{ll} Maximum short time overload & : <math>\pm (0.5\% \pm 0.1\Omega) \\ Minimum insulation resistance & : 10,000MΩ \\ \end{tabular}$

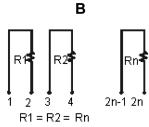
Dielectric withstanding voltage : No evidence of flashover, mechanical damage, arcing or insulation breakdown

 $\begin{array}{lll} \text{Maximum terminal strength} & : \pm (0.5\% + 0.1\Omega) \\ \text{Maximum resistance to soldering heat} & : \pm (0.5\% + 0.1\Omega) \\ \text{Minimum solderability} & : 95\% \text{ coverage} \\ \text{Maximum thermal shock} & : \pm (0.5\% + 0.1\Omega) \\ \text{Maximum temperature cycling} & : \pm (0.5\% + 0.1\Omega) \\ \text{Maximum load life in humidity} & : \pm (3\% + 0.1\Omega) \\ \text{Maximum load life} & : \pm (3\% + 0.1\Omega) \\ \end{array}$

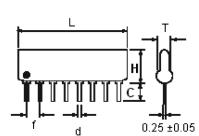
Single Common



Isolated



Dimension



Dimensions: Millimetres

						u	9 00					
	55°C	>				+	70°C	;	+	125'	°C	
100							A			H		
80	-		\vdash			\vdash	+ '	lacksquare	\vdash	H	\vdash	Н
60	<u> </u>						+					
40	<u>i</u>						1		1			
20	: -		\vdash			\vdash	H	\vdash	H			Н
-61	li	L 10 -2	20	-							<u> </u> 40 16	L 30 180
	80 60 40 20	80 60 40 20	80 60 40 20	80 60 40 20	100 80 60 40 20 -60 -40 -20 0 2	-55°C 100 80 60 40 20 -60 -40 -20 0 20 4	-55°C + 100	-55°C +70°C 100 80 60 40 20 -60 -40 -20 0 20 40 60 8	100 80 60 40 20 -60 -40 -20 0 20 40 60 80 1	-55°C +70°C + 100 80 60 40 20 -60 -40 -20 0 20 40 60 80 100 1	-55°C +70°C +125°	-55°C +70°C +125°C 100 80 60 40 20 -60 -40 -20 0 20 40 60 80 100 120 140 16

Derating Curve

Dual Value (R1 / R2) (Ω)					
160 / 240	330 / 390				
180 / 390	330 / 470				
220 / 270	1.5K / 3.3K				
220 / 330	3K / 6.2K				

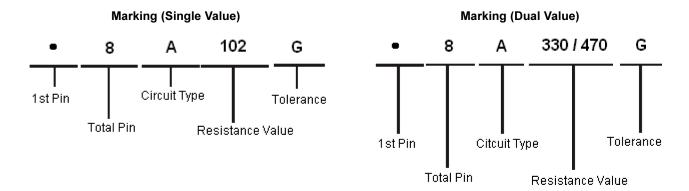
www.element14.com www.farnell.com www.newark.com





Туре	L (Maximum)	H (Maximum)	T (Maximum)	c +0.5 -0.3	d ±0.1	f ±0.2
5 pins	12.7					
6 pins	15.3					
8 pins	20.4	5.08	2.5	3.3	0.5	2.54
9 pins	22.9					
10 pins	25.4					

Dimensions: Millimetres



Туре	Power Rating at 70°C	Operating Temperature Range	Maximum Working Voltage	Maximum Overload Voltage	Dielectric Withstanding Voltage	Tolerance %	Resistance Range
В Туре	0.2W	-550°C to +125°C	100V	150V	200V	±2%	R-Type 100Ω to 10kΩ
Other	0.125W	-550 C t0 +125 C				±5%	Others: 10Ω to 1MΩ

Part Number Table

Description	Part Number			
Resistor, Network, 10k, 2%, 1/8W	MCRNLA05G0103B0E			
Resistor, Network, 100R, 2%, 1/8W	MCRNLA06G0101B0E			
Resistor, Network, 220R, 2%, 1/8W	MCRNLA06G0221B0E			
Resistor, Network, 1k, 2%, 1/8W	MCRNLA06G0102B0E			





Part Number Table

Description	Part Number
Resistor, Network, 4k7, 2%, 1/8W	MCRNLA06G0472B0E
Resistor, Network, 10k, 2%, 1/8W	MCRNLA06G0103B0E
Resistor, Network, 22k, 2%, 1/8W	MCRNLA06G0223B0E
Resistor, Network, 100k, 2%, 1/8W	MCRNLA06G0104B0E
Resistor, Network, 470k, 2%, 1/8W	MCRNLA06G0474B0E
Resistor, Network, 470R, 2%, 1/8W	MCRNLA08G0471B0E
Resistor, Network, 1k, 2%, 1/8W	MCRNLA08G0102B0E
Resistor, Network, 3.3k, 2%, 1/8W	MCRNLA08G0332B0E
Resistor, Network, 4.7k, 2%, 1/8W	MCRNLA08G0472B0E
Resistor, Network, 10k, 2%, 1/8W	MCRNLA08G0103B0E
Resistor, Network, 47k, 2%, 1/8W	MCRNLA08G0473B0E
Resistor, Network, 220k, 2%, 1/8W	MCRNLA08G0224B0E
Resistor, Network, 470k, 2%, 1/8W	MCRNLA08G0474B0E
Resistor, Network, 100R, 2%, 1/8W	MCRNLA09G0101B0E
Resistor, Network, 150R, 2%, 1/8W	MCRNLA09G0151B0E
Resistor, Network, 270R, 2%, 1/8W	MCRNLA09G0271B0E
Resistor, Network, 1k, 2%, 1/8W	MCRNLA09G0102B0E
Resistor, Network, 1k5, 2%, 1/8W	MCRNLA09G0152B0E
Resistor, Network, 4.7k, 2%, 1/8W	MCRNLA09G0472B0E
Resistor, Network, 10k, 2%, 1/8W	MCRNLA09G0103B0E
Resistor, Network, 15k, 2%, 1/8W	MCRNLA09G0153B0E
Resistor, Network, 220k, 2%, 1/8W	MCRNLA09G0224B0E
Resistor, Network, 470k, 2%, 1/8W	MCRNLA09G0474B0E
Resistor, Network, 1M, 2%, 1/8W	MCRNLA09G0105B0E
Resistor, Network, 100R, 2%, 1/8W	MCRNLA10G0101B0E
Resistor, Network, 150R, 2%, 1/8W	MCRNLA10G0151B0E
Resistor, Network, 470R, 2%, 1/8W	MCRNLA10G0471B0E
Resistor, Network, 1k, 2%, 1/8W	MCRNLA10G0102B0E
Resistor, Network, 2.2k, 2%, 1/8W	MCRNLA10G0222B0E
Resistor, Network, 3k3, 2%, 1/8W	MCRNLA10G0332B0E
Resistor, Network, 4.7k, 2%, 1/8W	MCRNLA10G0472B0E





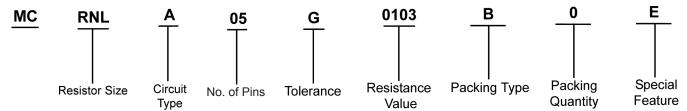
Part Number Table

Description	Part Number
Resistor, Network, 10k, 2%, 1/8W	MCRNLA10G0103B0E
Resistor, Network, 22k, 2%, 1/8W	MCRNLA10G0223B0E
Resistor, Network, 47k, 2%, 1/8W	MCRNLA10G0473B0E
Resistor, Network, 100k, 2%, 1/8W	MCRNLA10G0104B0E
Resistor, Network, 1M, 2%, 1/8W	MCRNLA10G0105B0E
Resistor, Network, 1k, 2%, 1/5W	MCRNLB06G0102B0E
Resistor, Network, 2k2, 2%, 1/5W	MCRNLB06G0222B0E
Resistor, Network, 10k, 2%, 1/5W	MCRNLB06G0103B0E
Resistor, Network, 100k, 2%, 1/5W	MCRNLB06G0104B0E
Resistor, Network, 10R, 2%, 1/5W	MCRNLB08G0100B0E
Resistor, Network, 82R, 2%, 1/5W	MCRNLB08G0820B0E
Resistor, Network, 150R, 2%, 1/5W	MCRNLB08G0151B0E
Resistor, Network, 100R, 2%, 1/5W	MCRNLB08G0101B0E
Resistor, Network, 220R, 2%, 1/5W	MCRNLB08G0221B0E
Resistor, Network, 270R, 2%, 1/5W	MCRNLB08G0271B0E
Resistor, Network, 330R, 2%, 1/5W	MCRNLB08G0331B0E
Resistor, Network, 470R, 2%, 1/5W	MCRNLB08G0471B0E
Resistor, Network, 680R, 2%, 1/5W	MCRNLB08G0681B0E
Resistor, Network, 1k5, 2%, 1/5W	MCRNLB08G0152B0E
Resistor, Network, 2k2, 2%, 1/5W	MCRNLB08G0222B0E
Resistor, Network, 3k3, 2%, 1/5W	MCRNLB08G0332B0E
Resistor, Network, 4k7, 2%, 1/5W	MCRNLB08G0472B0E
Resistor, Network, 22k, 2%, 1/5W	MCRNLB08G0223B0E
Resistor, Network, 47k, 2%, 1/5W	MCRNLB08G0473B0E
Resistor, Network, 100k, 2%, 1/5W	MCRNLB08G0104B0E
Resistor, Network, 470k, 2%, 1/5W	MCRNLB08G0474B0E
Resistor, Network, 1M, 2%, 1/5W	MCRNLB08G0105B0E
Resistor, Network, 33R, 2%, 1/5W	MCRNLB10G0330B0E
Resistor, Network, 220R, 2%, 1/5W	MCRNLB10G0221B0E
Resistor, Network, 1k, 2%, 1/5W	MCRNLB10G0102B0E
Resistor, Network, 4k7, 2%, 1/5W	MCRNLB10G0472B0E





Part Number Explanation:



Resistor Size : RNL = Resistors Network Low Profile Circuit Type : A = Single Common, B = Isolated

No. of Pins : 05 = 5 pins 06 = 6 pins 08 = 8 pins 09 = 9 pins

09 = 9 pins 10 = 10 pins : G = ±2% : E-24 series:

 $\begin{array}{ll} \textbf{Tolerance} & : G = \pm 2\% \\ \textbf{Resistance Value} & : E-24 \text{ series:} \\ & 1 \text{st digit is "0"} \end{array}$

2nd and 3rd digits are significant figures of the resistance

4th indicates the number of zeros "J" to 0.1, "K" to 0.01, "L" to 0.001 Ex. 012J to 1Ω 2, 226K to 2Ω 26

Packing Type : B = Bulk / Box

Packing Quantity : 0 = NIL

Special Feature : E = Lead (Pb) Free Plating Type

Important Notice: This data sheet and its contents (the "Information") belong to the members of the Premier Farnell group of companies (the "Group") or are licensed to it. No licence is granted for the use of it other than for information purposes in connection with the products to which it relates. No licence of any intellectual property rights is granted. The Information is subject to change without notice and replaces all data sheets previously supplied. The Information supplied is believed to be accurate but the Group assumes no responsibility for its accuracy or completeness, any error in or omission from it or for any use made of it. Users of this data sheet should check for themselves the Information and the suitability of the products for their purpose and not make any assumptions based on information included or omitted. Liability for loss or damage resulting from any reliance on the Information or use of it (including liability resulting from negligence or where the Group was aware of the possibility of such loss or damage arising) is excluded. This will not operate to limit or restrict the Group's liability for death or personal injury resulting from its negligence. Multicomp is the registered trademark of the Group. © Premier Farnell plc 2012.

