

Please be informed that the data shown in this PDF Document is generated from our Online Catalog. Please find the complete data in the user's documentation. Our General Terms of Use for Downloads are valid (http://phoenixcontact.com/download)

Flush-type connector, Power, 4-position, PlugLink:straightLink:M12, T power, PCB mounting, SMD



### Why buy this product

- $\ensuremath{\,^{\scriptsize \ensuremath{\mathbb{M}}}}$  For compact devices: transmit high power in a confined space
- Reduced mounting costs thanks to two-piece device connector
- Packaging available for automated pick and place assembly
- ☑ All common pin assignments and codings available

Easy device integration thanks to mechanical port screw connections with threaded attachment, press-in contour or direct integration in the front plate

Additional gasket for the device when not plugged in



## Key Commercial Data

Packing unit	60 STK
Minimum order quantity	60 STK
GTIN	4 046356 991605
GTIN	4046356991605
Weight per Piece (excluding packing)	4.760 g
Custom tariff number	85366990
Country of origin	Germany
Note	Made to Order (non-returnable)

# Technical data

#### Ambient conditions

Ambient temperature (operation)	-25 °C 105 °C (Plug / socket)
	-40 °C 105 °C (without mechanical actuation)
Degree of protection	IP67 (correctly plugged in and locked)

General



# Technical data

### General

Note	The electrical and mechanical data specified assume that the connector pair is correctly locked and mounted. If the connector is unlocked and if there is a danger of contamination, the connector must be sealed using a protective cap > IP54. Influences arising from litz wires, cables or PCB assembly must also be taken into consideration.
Rated current at 40°C	12 A
Rated voltage	63 V
Rated surge voltage	1.5 kV
Number of positions	4
Insulation resistance	$\geq$ 100 M $\Omega$
Coding	T power
Standards/regulations	M12 connector IEC 61076-2-111 In line with
Signal type/category	Power
Overvoltage category	III
Degree of pollution	3
Connection method	SMD
Insertion/withdrawal cycles	> 100
Mounting type	PCB mounting
Type of packaging	Тгау
Delivery state	with assembly pad

#### Material

Flammability rating according to UL 94	V0
Contact material	CuZn
Contact surface material	Au
Contact carrier material	РА
Sealing material	FKM

### Cable

Standards/specifications	M12 connector IEC 61076-2-111 In line with
--------------------------	--

## Standards and Regulations

Standard designation	M12 connector
Standards/regulations	IEC 61076-2-111
Flammability rating according to UL 94	V0

### **Environmental Product Compliance**

China RoHS	Environmentally Friendly Use Period = 50	
	For details about hazardous substances go to tab "Downloads", Category "Manufacturer's declaration"	

Drawings

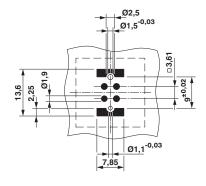


### Schematic diagram



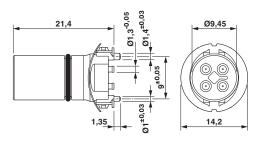
Connector pin assignment of M12 plug, 4-pos., T-coded, view of pin side

#### Drilling diagram

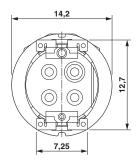


Soldering pad geometry

#### Dimensional drawing



**Dimensional drawing** 

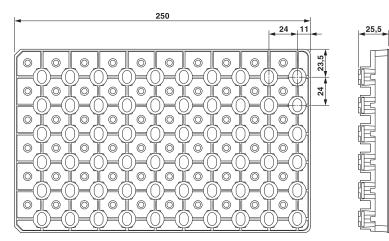


155

M12 male connector contact carrier

View of solder side

**Dimensional drawing** 



SMD tray packaging



٦

6

# Flush-type connector - SACC-CIP-M12MST-4P SMD SH T - 1411962

# Classifications

## eCl@ss

eCl@ss 5.1	27143423
eCl@ss 6.0	27143423
eCl@ss 8.0	27440103
eCl@ss 9.0	27440102

### ETIM

ETIM 5.0	EC002061
ETIM 6.0	EC002061

### UNSPSC

UNSPSC 13.2 39121413
----------------------

# Approvals

### Approvals

### Approvals

### UL Listed / cUL Listed / EAC / cULus Listed

Ex Approvals

Г

Γ

# Approval details

	UL Listed	ULISTED	http://database.ul.cor	n/cgi-bin/XYV/template/LISEXT/1FRAME/index.htm	FILE E 468743
Ν	Iominal current IN			10 A	
Ν	Iominal voltage UN			63 V	

	COL LISIED	cUL Listed	http://database.ul.cor	n/cgi-bin/XYV/template/LISEXT/1FRAME/index.htm	FILE E 468743
Nominal current IN 8 A	Nominal current IN	ninal current IN		8 A	
Nominal voltage UN 63 V	Nominal voltage UN	ninal voltage UN		63 V	

EAC	EAC	B.01742
		12/22/2016 Page 4



# Approvals

cULus Listed Accessories Accessories Contact insert Sample set - SACC-CIP-M12MST-4P SMD SH-SP - 1418644 Sample set, 4-position, PlugLink:straightLink:M12, T power, PCB mounting Panel mounting base Housing screw connection - SACC-BP-M-M12/M15-6-SMD - 1414000 Housing screw connection, PlugLink:M12, Rear mounting, M15 x 1 Housing screw connection - SACC-BP-M-M12/M15-6-SMD SCO - 1414002 Housing screw connection, PlugLink:M12-SPEEDCON, Rear mounting, M15 x 1 Housing screw connection - SACC-FP-M-M12/M14 SMD - 1412078 Housing screw connection, PlugLink:M12, Front mounting, M14 x 1

12/22/2016 Page 5 / 6



## Accessories

Housing screw connection - SACC-FP-M-M12/PRESS SMD - 1412080



Housing screw connection, pin, for the two-part M12 SMD connector, for press-in mounting.

Phoenix Contact 2016 © - all rights reserved http://www.phoenixcontact.com