NPN Bipolar Transistor multicomp PRO







Low noise tuned amplifiers

Absolute Maximum Ratings

Description	Symbol	Value	Unit
Collector-Base Voltage	Vсво	20	V
Collector-Emitter Voltage	VCEO	12	V
Emitter Base Voltage	VEBO	2.5	V
Collector Current	Ic	50	mA
Power Dissipation at T _A = 25°C at T _C = 25°C	Ptot -	200 300	mW
Operating and Storage Junction	ТJ, Tsтg	-65 to +200	°C
Junction to Case	Rth (j-c)	583	°C/W
Junction to Ambient	Rth (j-a)	875	°C/W

Electrical Characteristics (TA = 25°C Unless Otherwise Specified)

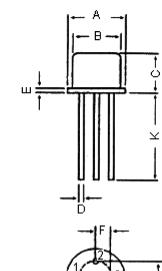
Description	Symbol	Test Condition	Min.	Max.	Unit			
Collector Cut off Current	Ісво	Vcb = 15V, IE = 0 TA = 150°C	-	20	nA			
Collector Cut on Current		V _{CB} = 15V, I _E = 0	-	1	uA			
Collector-Base Voltage	Vсво	Ic = 1μA, Iε = 0	20	-	V			
Collector-Emitter Voltage	VCEO(sus)	Ic = 3mA, I _B = 0	12	-	V			
Emitter Base Voltage	VEBO	Iε = 10μA, Ic = 0	2.5	-	V			
Collector Emitter Saturation Voltage	VCE(Sat)	Ic = 10mA, I _B = 1mA	-	0.4	V			
Base Emitter Saturation Voltage	V _{BE} (Sat)	Ic = 10mA, Iв = 1mA	-	1	V			
DC Current Gain	hFE	Ic = 3mA, Vce = 1V	25	250	-			
Dynamic Characteristics								
Forward Current Transfer Ratio	hfe	Ic = 2mA, VcE = 6V, f = 1kHz	25	300	-			
Forward Current Transfer Ratio	ft	Ic = 5mA, VcE = 6V, f = 100MHz	900	2,000	MHz			
Out-Put Capacitance	Cob	V _{CB} = 10V, I _E = 0, f = 1MHz	-	1	pF			
In-Put Capacitance	Cib	VEB = 0.5V, Ic = 0, f = 1MHz	-	2	pF			
Collector Base Time Constant	rbb' Cb' c	Ic = 2mA, Vce = V, f = 31.9MHz	3	14	ps			
Small-Signal Power Gain	Gp	Ic = 5mA, Vce = 12V, f = 200MHz	15	-	dB			
Common Emitter Oscillator Power Output	Po	IE = -12mA, VcB = 10V, f = >500MHz	20	-	mW			

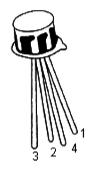
Newark.com/multicomp-pro Farnell.com/multicomp-pro Element14.com/multicomp-pro

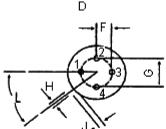


NPN Bipolar Transistor multicomp

TO-72 Metal Can Package







Pin Configuration

- 1. Emitter
- 2. Base
- 3. Collector
- 4. Case

Diameter	Min.	Max.
Α	5.24	5.84
В	4.52	4.95
С	4.31	5.33
D	0.4	0.53
Е	-	0.76
F	1.14	1.39
G	2.28	2.97
Н	0.91	1.17
J	0.71	1.22
K	12.7	-
L	12°	48°

Part Number Table

Description	Part Number	
NPN Bipolar Transistor, 12V, 900MHz, 20mW	2N5179-NRC	

Important Notice: This data sheet and its contents (the "Information") belong to the members of the AVNET group of companies (the "Group") or are licensed to it. No licence is granted for the use of it other than for information purposes in connection with the products to which it relates. No licence of any intellectual property rights is granted. The Information is subject to change without notice and replaces all data sheets previously supplied. The Information supplied is believed to be accurate but the Group assumes no responsibility for its accuracy or completeness, any error in or omission from it or for any use made of it. Users of this data sheet should check for themselves the Information and the suitability of the products for their purpose and not make any assumptions based on information included or omitted. Liability for loss or damage resulting from any reliance on the Information or use of it (including liability resulting from negligence or where the Group was aware of the possibility of such loss or damage arising) is excluded. This will not operate to limit or restrict the Group's liability for death or personal injury resulting from its negligence. Multicomp Pro is the registered trademark of Premier Farnell Limited 2019.

Newark.com/multicomp-pro Farnell.com/multicomp-pro Element14.com/multicomp-pro

