## **SIEMENS**

## Data sheet

## 3VA2140-8HL42-0AA0



CIRCUIT BREAKER 3VA2 IEC FRAME 160 BREAKING CAPACITY CLASS L ICU=150KA @ 415 V 4POLE, LINE PROTECTION ETU320, LI, IN=40A OVERLOAD PROTECTION IR=16A ...40A SHORT CIRCUIT PROTECTION II=12 X IN NEUTRAL PROTECTION ADJUSTABLE(OFF,100%) BUSBAR CONNECTION

Model		
product brand name		SENTRON
Product designation		Molded case circuit breaker
Design of the product		Line protection
Product variations		Selective Applications
Ground fault monitoring version		Without
Design of the auxiliary release		without auxiliaryrelease
Design of the auxiliary switch		Without
Design of the operating mechanism		toggle handle
Type of the driving mechanism / motor drive		No
Design of the overcurrent release		ETU320
General technical data		
Number of poles		4
Trip class / of the L-trip / with I2t characteristic / initial value		0.5
Trip class / of the L-trip / with I2t characteristic / Full- scale value		17
Electrical endurance (switching cycles)		
• at AC-1 / at 380/415 V / at 50/60 Hz		12 000
circuit-breaker / Design		3VA
Mechanical service life (switching cycles) / typical		20 000
Voltage		
Insulation voltage / Rated value	V	800
Protection class		

Protection class IP		IP40
Protection class IP / on the front	_	IP40
Protective function of the overcurrent release	-	LI
	_	
Switching capacity	_	1
Switching capacity class of the circuit breaker		L
Dissipation		
Active power loss		
● maximum	W	1.2
Electricity		
Continuous current / Rated value / maximum	А	160
Continuous current / Rated value	A	40
Adjustable response value current / of the	А	1.5
instantaneous short-circuit release / initial value		
Main circuit		
Operating voltage		
• with AC / at 50/60 Hz / Rated value	V	690
Operating current		
• at 40 °C / Rated value	А	40
● at 50 °C / Rated value	А	40
● at 60 °C / Rated value	А	40
● at 65 °C / Rated value	А	40
● at 70 °C / Rated value	А	40
Auxiliary circuit		
Number of NC contacts / for auxiliary contacts		0
Number of NO contacts / for auxiliary contacts		0
-	_	
Suitability		
Suitability for use		system protection
Adjustable parameters	_	
Adjustable response value current		
<ul> <li>of I-trip / Full-scale value</li> </ul>	A	12
Adjustable response value current / of the current-	A	0.4
dependent overload release / initial value		
Product details		
Product component		
Trip indicator		No
• display		No
<ul> <li>undervoltage release</li> </ul>		No
Product property		

<ul> <li>for neutral conductors / upgradeable/retrofittable / Short-circuit and overload proof</li> </ul>		No
Product expansion / optional / motor drive		Yes
Product function		
Product function		
<ul> <li>Intrinsic device protection</li> </ul>		Yes
<ul> <li>communication function</li> </ul>		No
<ul> <li>Phase failure detection</li> </ul>		No
<ul> <li>other measurement function</li> </ul>		No
Accessories		
Manufacturer article number / of the supplied basic switch		<u>3VA2140-8HL42-0AA0</u>
Short circuit		
Operational short-circuit current breaking capacity		
(lcs)		
• at 240 V / Rated value	kA	200
• at 415 V / Rated value	kA	150
• at 440 V / Rated value	kA	150
• at 500 V / Rated value	kA	100
• at 690 V / Rated value	kA	18
Maximum short-circuit current breaking capacity (Icu)		
• at 240 V / Rated value	kA	200
• at 415 V / Rated value	kA	150
• at 440 V / Rated value	kA	150
• at 500 V / Rated value	kA	100
• at 690 V / Rated value	kA	24
Short-circuit current making capacity (Icm)		
• at 240 V / Rated value	kA	440
● at 415 V / Rated value	kA	330
• at 440 V / Rated value	kA	330
• at 500 V / Rated value	kA	220
• at 690 V / Rated value	kA	48
Connections		
Arrangement of electrical connectors / for main current circuit		Front terminal
Type of connectable conductor cross-section		
<ul> <li>for flat-bar terminal connection / minimum</li> </ul>		13 x 1 mm
<ul> <li>for flat-bar terminal connection / maximum</li> </ul>		25 x 8.5
Type of electrical connection / for main current circuit		Lug terminal
Mechanical Design		

Vidth	mm	140		
Depth	mm	107		
Nounting type		fixed mou	nting	
nvironmental conditions				
Ambient temperature				
<ul> <li>during operation / minimum</li> </ul>	°C	-25		
<ul> <li>during operation / maximum</li> </ul>	°C	70		
<ul> <li>during storage / minimum</li> </ul>	°C	-40		
<ul> <li>during storage / maximum</li> </ul>	°C	80		
ertificates	_	_		_
quipment marking	_			
• acc. to DIN EN 61346-2		Q		
• acc. to DIN EN 81346-2		Q		
General Product Approval		EMC	Declaration of	Shipping
			Conformity	Approval
	<b>6</b> F	other		ቶ &
$(\mathbf{u}) \neq \mathbf{D}^{v} \in \mathbf{V}$	HI			
CCC VDE			EG-Konf.	DNV DNV

Shipping Approval	other
GL®	other
GL	

## Further information

Information- and Downloadcenter (Catalogs, Brochures,...) http://www.siemens.com/lowvoltage/catalogs

Industry Mall (Online ordering system) https://eb.automation.siemens.com/mall/en/WW/Catalog/Product/3VA21408HL420AA0

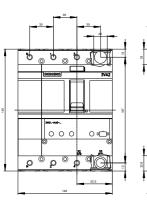
Service&Support (Manuals, Certificates, Characteristics, FAQs,...) http://support.automation.siemens.com/WW/view/en/3VA21408HL420AA0/all

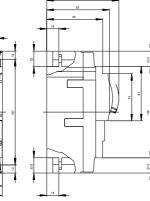
Image database (product images, 2D dimension drawings, 3D models, device circuit diagrams, ...) http://www.automation.siemens.com/bilddb/cax\_en.aspx?mlfb=3VA21408HL420AA0

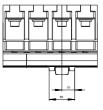
CAx-Online-Generator

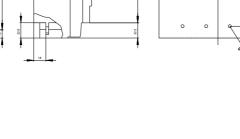
http://www.siemens.com/cax

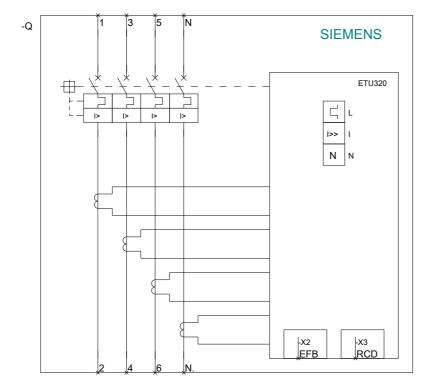
Tender specifications http://ausschreibungstexte.siemens.com/tiplv











last modified:

11.03.2015