

Chip beads For general signal line Low DC resistance type **MMZ-H series**









MMZ1005-H type















FEATURES

- Noise reduction solution for general signal line.
- O This product is a low resistance than the standard "-C" series.
- Olt's possible to reduce power loss of a circuit.
- Operating temperature range: -55 to +125°C

APPLICATION

- O Noise removal for mobile devices such as smartphones and tablet terminals, and various modules.
- O Noise removal for PCs and recorders, household appliances such as STBs, smart grids, and industrial equipment.

■ PART NUMBER CONSTRUCTION

M۱	ΛZ	1005	S	601	Н	Т	000
Series	name	L×W×T dimensions	Material name	Impedance (Ω) at 100MHz	Characteristic type	Packaging style	Internal code

CHARACTERISTICS SPECIFICATION TABLE

Impedance		DC resistance	Rated current	Part No.
[100MHz]				
(Ω)	Tolerance	(Ω)max.	(mA)max.	
80	±25%	0.10	800	MMZ1005S800HT000
120	±25%	0.13	700	MMZ1005S121HT000
240	±25%	0.18	600	MMZ1005S241HT000
600	±25%	0.34	440	MMZ1005S601HT000
1000	±25%	0.49	360	MMZ1005S102HT000

Measurement equipment

Measurement item	Product No.	Manufacturer
Impedance	E4991A+16192A	Keysight Technologies
DC resistance	Type-7556	Yokogawa

^{*} Equivalent measurement equipment may be used.

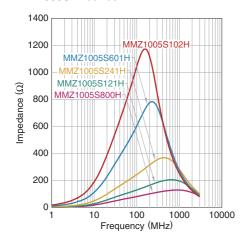




MMZ1005-H type

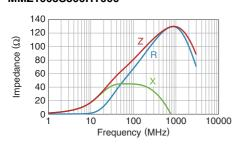
Z VS. FREQUENCY CHARACTERISTICS (BY SERIES)

MMZ1005S-H series

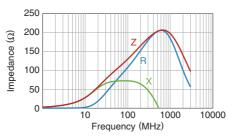


Z, X, R VS. FREQUENCY CHARACTERISTICS

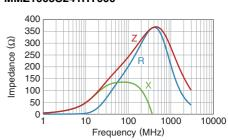
MMZ1005S800HT000



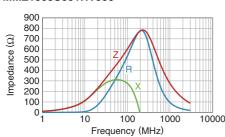
MMZ1005S121HT000



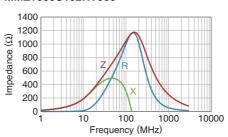
MMZ1005S241HT000



MMZ1005S601HT000



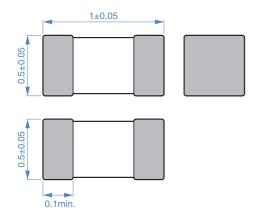
MMZ1005S102HT000





MMZ1005-H type

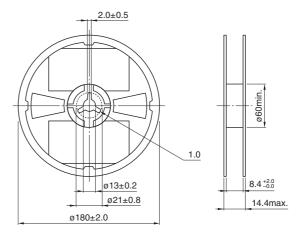
SHAPE & DIMENSIONS



Dimensions in mm

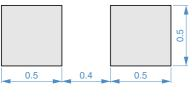
■ PACKAGING STYLE

REEL DIMENSIONS



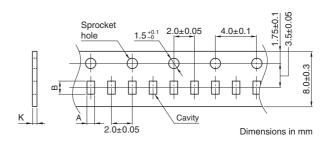
Dimensions in mm

■ RECOMMENDED LAND PATTERN



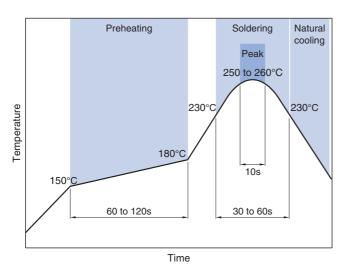
Dimensions in mm

TAPE DIMENSIONS



Туре	Α	В	K
MMZ1005-H	0.65±0.1	1.15±0.1	0.8max.

■ RECOMMENDED REFLOW PROFILE



160min.	Taping	200min.	
Drawing dir	ection		300min.

Dimensions in mm

□PACKAGE QUANTITY

Package quantity	10,000 pcs/reel

■TEMPERATURE RANGE, INDIVIDUAL WEIGHT

Operating temperature range	Storage temperature range*	Individual weight
−55 to +125°C	−55 to +125°C	1 mg

^{*} The storage temperature range is for after the assembly.

REMINDERS FOR USING THESE PRODUCTS

Before using these products, be sure to request the delivery specifications.

SAFETY REMINDERS

Please pay sufficient attention to the warnings for safe designing when using this products.

⚠ REMINDERS
The storage period is within 12 months. Be sure to follow the storage conditions (temperature: 5 to 40°C, humidity: 10 to 75% RH o less). If the storage period elapses, the soldering of the terminal electrodes may deteriorate.
○ Do not use or store in locations where there are conditions such as gas corrosion (salt, acid, alkali, etc.).
 Before soldering, be sure to preheat components. The preheating temperature should be set so that the temperature difference between the solder temperature and chip temperature does not exceed 150°C.
 Soldering corrections after mounting should be within the range of the conditions determined in the specifications. If overheated, a short circuit, performance deterioration, or lifespan shortening may occur.
When embedding a printed circuit board where a chip is mounted to a set, be sure that residual stress is not given to the chip due to the overall distortion of the printed circuit board and partial distortion such as at screw tightening portions.
 Self heating (temperature increase) occurs when the power is turned ON, so the tolerance should be sufficient for the set thermadesign.
 Carefully lay out the coil for the circuit board design of the non-magnetic shield type. A malfunction may occur due to magnetic interference.
Use a wrist band to discharge static electricity in your body through the grounding wire.
On not expose the products to magnets or magnetic fields.
On not use for a purpose outside of the contents regulated in the delivery specifications.
The products listed on this catalog are intended for use in general electronic equipment (AV equipment, telecommunications equipment, home appliances, amusement equipment, computer equipment, personal equipment, office equipment, measurement equipment, industrial robots) under a normal operation and use condition. The products are not designed or warranted to meet the requirements of the applications listed below, whose performance and/or qual ity require a more stringent level of safety or reliability, or whose failure, malfunction or trouble could cause serious damage to society

- (1) Aerospace/aviation equipment
- $\hbox{(2) Transportation equipment (cars, electric trains, ships, etc.)}\\$
- (3) Medical equipment

person or property.

(4) Power-generation control equipment

set forth in the each catalog, please contact us.

- (5) Atomic energy-related equipment
- (6) Seabed equipment
- (7) Transportation control equipment

- (8) Public information-processing equipment
- (9) Military equipment
- (10) Electric heating apparatus, burning equipment
- (11) Disaster prevention/crime prevention equipment
- (12) Safety equipment
- (13) Other applications that are not considered general-purpose applications

When designing your equipment even for general-purpose applications, you are kindly requested to take into consideration securing protection circuit/device or providing backup circuits in your equipment.

If you intend to use the products in the applications listed below or if you have special requirements exceeding the range or conditions