SMART SENSOR BUSINESS

Leuze electronic

the sensor people





Part no.: 50141120 DDLS 538 120.3 L H S2 Optical data transmission



Figure can vary

Contents

- Technical data
- · Dimensioned drawings
- Electrical connection
- · Operation and display
- Suitable transmitters
- Part number code
- Notes
- Accessories

Part no.: 50141120 – DDLS 538 120.3 L H S2 – Optical data transmission

Technical data

Basic data				
Series	DDLS 500			
A				
Special design				
Special design	Heating Integrated laser alignment aid Not influenced by reflective surfaces Operation of parallel light axes			
Optical data				
Working range	100 120,000 mm			
Light source	Laser			
Usable opening angle transmitter	1 °			
Electrical data				
Performance data				
Supply voltage UB	18 30 V , DC			
Inputs				
Number of digital switching inputs	1 Piece(s)			
Outputs				
Number of digital switching outputs	1 Piece(s)			
Interface				
Туре	EtherCAT			
EtherCAT				
Transmission speed	100 Mbit/s			
Connection				
Number of connections	2 Piece(s)			
Connection 1				
Type of connection	Connector			
Designation on device	POWER			
Thread size	M12			
Туре	Male			
No. of pins	5 -pin			
Encoding	A-coded			
Connection 2				
Type of connection	Connector			
Designation on device	BUS			
Thread size	M12			
Туре	Female			
No. of pins	4 -pin			
Encoding	D-coded			
Machanical data				
Mechanical data	100 mm x 156 mm x 99.5 mm			
Dimension (W x H x L)				
Housing material	Metal			
Net weight	1,185 g			

Part no.: 50141120 – DDLS 538 120.3 L H S2 – Optical data transmission

Bar graph LED			
-35 50 °C			
-35 70 °C			
IP 65			
c UL US			
EN 1000-6-4 EN 61000-6-2			
EN 60068-2-64			
EN 60068-2-6			
EN 60068-2-27			
85365019			
19179090			
19179090			

EC000515

EC000515

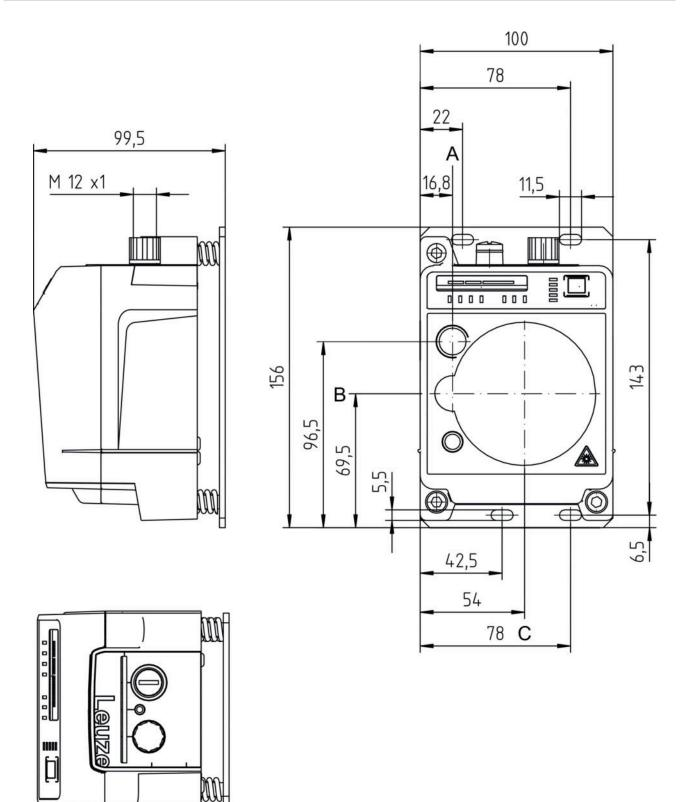
Dimensioned drawings

All dimensions in millimeters

ETIM 5.0

ETIM 6.0

Part no.: 50141120 – DDLS 538 120.3 L H S2 – Optical data transmission



A Center axis of transmitter and alignment laser B Center axis of transmitter and receiver

Ψ

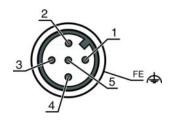
C Center axis of receiver

Part no.: 50141120 – DDLS 538 120.3 L H S2 – Optical data transmission

Electrical connection

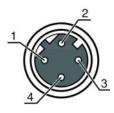
Connection 1	POWER	
Function	Signal IN Signal OUT Voltage supply	
Type of connection	Connector	
Thread size	M12	
Туре	Male	
Material	Metal	
No. of pins	5 -pin	
Encoding	A-coded	

Pin	Pin assignment	
1	VIN	
2	IO1	
3	GND	
4	102	
5	FE/SHIELD	



Connection 2	BUS
Function	BUS IN
Type of connection	Connector
Thread size	M12
Туре	Female
Material	Metal
No. of pins	4 -pin
Encoding	D-coded

Pin	Pin assignment	
1	TD+	
2	RD+	
3	TD-	
4	RD-	



Operation and display

LEDs

LI	ED	Display	Meaning
1	AUT	Off	Operating mode not active
		Green, continuous light	Operating mode 'Automatic'
2	MAN	IAN Off Operating mode not active	
		Green, continuous light	Operating mode 'Manual'
3	ADJ	Off	Operating mode not active
		Green, continuous light	Operating mode 'Adjust'
4 LAS Off Operating mode not active		Off	Operating mode not active
	Green, continuous light		Operating mode 'Alignment-laser mounting support'

Part no.: 50141120 – DDLS 538 120.3 L H S2 – Optical data transmission

LE	ED	Display	Meaning	
5	LLC	Off	Operating mode not active	
		Green, continuous light	LLC without interruption	
		Red, continuous light	LLC interrupted at least once	
6	PWR	Off	No supply voltage	
		Green, flashing	Device ok, initialization phase	
		Green, continuous light	Data transmission active	
		Red, flashing	Data transmission interrupted	
		Red, continuous light	Device error	
7	TMP	Off	Operating temperature OK	
		Orange, continuous light	Operating temperature critical	
		Red, continuous light	Operating temperature exceeded or not met	
8	LSR	Off	With function reserve	
		Orange, continuous light	Device OK, warning set	
9	MAS	Off	Installation on slave side	
		Green, continuous light	Installation on master side	
10	OLK	Off	Fault	
		Green, continuous light	No data transmission	
		Orange, continuous light	Data transmission active	
11	ERL	Off	Link OK	
		Orange, continuous light	Missing link (Ethernet cable connection) on the second device	
		Red, continuous light	No cable-connected link to the connected device	
12	LINK	Off	No cable-connected link to the connected device	
		Green, continuous light	Link OK	
		Orange, continuous light	Data transmission active	
13	3 SIGNAL QUALITY 2 red, 2 orange and 4 green		Received signal level	

Suitable transmitters

Part no.	Designation	Article	Description
50141121	DDLS 538 120.4 L H S2	transmission	Working range: 100 120,000 mm Interface: Ethernet Connection: Connector, M12 Special design: Integrated laser alignment aid, Heating, Not influenced by reflective surfaces, Operation of parallel light axes

Part number code

Part designation: DDLS 5XXX YYY.Z A B CC

DDLS	Optical transceiver for digital data transmission	
5XXX	Series: 508i: without integrated web server for remote diagnostics 508i: with integrated web server for remote diagnostics 538: without integrated web server for remote diagnostics (EtherCAT) 548i: with integrated web server for remote diagnostics	
YYY	Range for data transmission in m	
Z	Frequency of the transmitter: 0: Frequency F0 1: Frequency F1 2: Frequency F2 3: Frequency F3 4: Frequency F4	

Part no.: 50141120 – DDLS 538 120.3 L H S2 – Optical data transmission

A	Option: L: integrated laser alignment aid (for transmitter/receiver) n/a: standard	
В	Special equipment: H: with heating n/a: no special equipment	
СС	Special equipment: S2: Optimized for EtherCAT transmission n/a: no special equipment	

Note

A list with all available device types can be found on the Leuze electronic website at www.leuze.com.

Notes

Observe intended use!

- This product is not a safety sensor and is not intended as personnel protection.
- The product may only be put into operation by competent persons.
- Only use the product in accordance with its intended use.

For UL applications:

• For UL applications, use is only permitted in Class 2 circuits in accordance with the NEC (National Electric Code).

WARNING! LASER RADIATION – CLASS 1 LASER PRODUCT (alignment laser)

The device satisfies the requirements of IEC 60825-1:2007 (EN 60825-1:2007) safety regulations for a product of **laser class 1** as well as the U.S. 21 CFR 1040.10 regulations with deviations corresponding to "Laser Notice No. 50" from June 24, 2007.

- The device satisfies the requirements of IEC 60825-1:2007 (EN 60825-1:2007) safety regulations for a product of **laser class 1** as well as the U.S. 21 CFR 1040.10 regulations with deviations corresponding to "Laser Notice No. 50" from June 24, 2007.
- Observe the applicable statutory and local laser protection regulations.

Accessories

Connection technology - Connection cables

Part no.	Designation	Article	Description
50132079	KD U-M12-5A- V1-050		Connection 1: Connector, M12, Axial, Female, A-coded, 5 -pin Connection 2: Open end Shielded: No Cable length: 5,000 mm Sheathing material: PVC

Part no.: 50141120 – DDLS 538 120.3 L H S2 – Optical data transmission

Part no.	Designation	Article	Description
50135074	KS ET-M12-4A- P7-050	Connection cable	Suitable for interface: Ethernet Connection 1: Connector, M12, Axial, Male, D-coded, 4 -pin Connection 2: Open end Shielded: Yes Cable length: 5,000 mm Sheathing material: PUR

Connection technology - Interconnection cables

	Part no.	Designation	Article	Description
	50137078	KSS ET-M12-4A- M12-4A-P7-050	Interconnection cable	Suitable for interface: Ethernet Connection 1: Connector, M12, Axial, Male, D-coded, 4 -pin Connection 2: Connector, M12, Axial, Male, D-coded, 4 -pin Shielded: Yes Cable length: 1,000 mm Sheathing material: PUR
	50135081	KSS ET-M12-4A- RJ45-A-P7-050	Interconnection cable	Suitable for interface: Ethernet Connection 1: Connector, M12, Axial, Male, D-coded, 4 -pin Connection 2: RJ45 Shielded: Yes Cable length: 5,000 mm Sheathing material: PUR

Connection technology - Connectors

	Part no.	Designation	Article	Description
-	50020501	KD 095-5A	Connector	Connection: Connector with screw terminals, M12, Axial, Female, A-coded, 5 -pin
	50112155	S-M12A-ET	Connector	Suitable for interface: Ethernet Connection: Connector, M12, Axial, Male, D-coded, 4 -pin

Services

Part no.	Designation	Article	Description
S981001	CS10-S-110	Start-up support	Details: Performed at location of customer's choosing, duration: max. 10 hours. Conditions: Devices and connection cables are already mounted, price not including travel costs and, if applicable, accommodation expenses. Restrictions: No mechanical (mounting) and electrical (wiring) work performed, no changes (attachments, wiring, programming) to third-party components in the nearby environment.
S981005	CS10-T-110	Product training	Details: Location and content to be agreed upon, duration: max. 10 hours. Conditions: Price not including travel costs and, if applicable, accommodation expenses. Restrictions: Travel costs and accommodation expenses charged separately and according to expenditure.

Part no.: 50141120 – DDLS 538 120.3 L H S2 – Optical data transmission

Note

A list with all available accessories can be found on the Leuze electronic website in the Download tab of the article detailed page.