

#### 3.2x1.6mm SMD CHIP LED LAMP

Part Number: KPTD-3216QBC-D Blue



**ATTENTION** OBSERVE PRECAUTIONS FOR HANDLING **ELECTROSTATIC** DISCHARGE SENSITIVE

**DEVICES** 

#### **Features**

- 3.2mmX1.6mm SMT LED, 1.8mm thickness.
- Low power consumption.
- Ideal for backlight and indicator.
- Various colors and lens types available.
- Package: 2000pcs / reel .
- Moisture sensitivity level : level 3.
- RoHS compliant.

#### Description

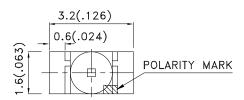
The Blue source color devices are made with InGaN Light Emitting Diode.

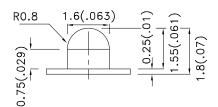
Static electricity and surge damage the LEDS.

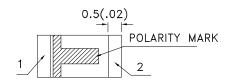
It is recommended to use a wrist band or anti-electrostatic glove when handling the LEDs.

All devices, equipment and machinery must be electrically grounded.

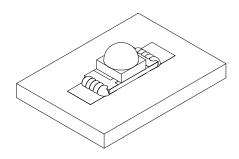
### **Package Dimensions**











SPEC NO: DSAA7009

APPROVED: WYNEC

- 1. All dimensions are in millimeters (inches).
- 2. Tolerance is  $\pm 0.2 (0.008")$  unless otherwise noted.
- The specifications, characteristics and technical data described in the datasheet are subject to change without prior notice.
   The device has a single mounting surface. The device must be mounted according to the specifications.

**REV NO: V.14 DATE: DEC/17/2010** PAGE: 1 OF 5 CHECKED: Allen Liu DRAWN: D.M.Su ERP: 1203002260

### **Selection Guide**

Part No.	Dice	Iv (mcd) [2]   Dice   Lens Type   @ 20mA		,	Viewing Angle [1]
		,,	Min.	Тур.	201/2
KPTD-3216QBC-D	Blue (InGaN)	Water Clear	380	700	40°

- 1. θ1/2 is the angle from optical centerline where the luminous intensity is 1/2 of the optical peak value. 2. Luminous intensity/ luminous Flux: +/-15%.

### Electrical / Optical Characteristics at TA=25°C

Symbol	Parameter	Device	Тур.	Max.	Units	Test Conditions
λpeak	Peak Wavelength	Blue	468		nm	I=20mA
λD [1]	Dominant Wavelength	Blue	470		nm	I=20mA
Δλ1/2	Spectral Line Half-width	Blue	25		nm	IF=20mA
С	Capacitance	Blue	100		pF	VF=0V;f=1MHz
VF [2]	Forward Voltage	Blue	3.3	4	V	I=20mA
lR	Reverse Current	Blue		50	uA	V <sub>R</sub> =5V

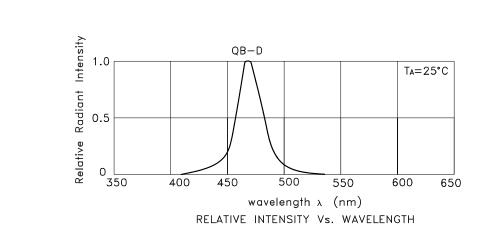
- 1.Wavelength: +/-1nm. 2. Forward Voltage: +/-0.1V.

### Absolute Maximum Ratings at TA=25°C

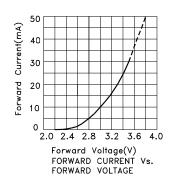
Parameter	Blue	Units	
Power dissipation	120	mW	
DC Forward Current	30	mA	
Peak Forward Current [1]	150	mA	
Reverse Voltage	5	V	
Operating Temperature	-40°C To +85°C		
Storage Temperature	-40°C To +85°C		

1. 1/10 Duty Cycle, 0.1ms Pulse Width.

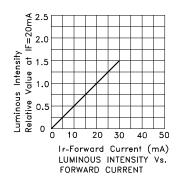
SPEC NO: DSAA7009 **REV NO: V.14** DATE: DEC/17/2010 PAGE: 2 OF 5 APPROVED: WYNEC **CHECKED: Allen Liu** DRAWN: D.M.Su ERP: 1203002260

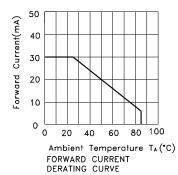


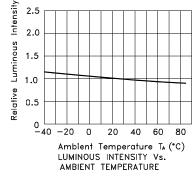
Blue

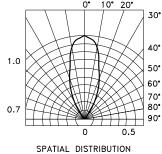


KPTD-3216QBC-D









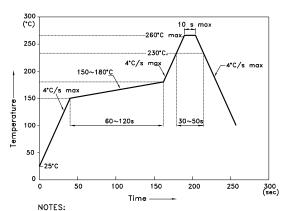
 SPEC NO: DSAA7009
 REV NO: V.14
 DATE: DEC/17/2010
 PAGE: 3 OF 5

 APPROVED: WYNEC
 CHECKED: Allen Liu
 DRAWN: D.M.Su
 ERP: 1203002260

#### KPTD-3216QBC-D

Reflow soldering is recommended and the soldering profile is shown below. Other soldering methods are not recommended as they might cause damage to the product.

Reflow Soldering Profile For Lead-free SMT Process.



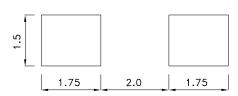
- NOTES:

  1.We recommend the reflow temperature 245°C(+/-5°C). The maximum soldering temperature should be limited to 260°C.

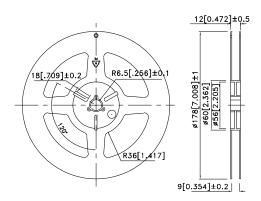
  2.Don't cause stress to the epoxy resin while it is exposed to high temperature.

  3.Number of reflow process shall be 2 times or less.

**Recommended Soldering Pattern** (Units: mm; Tolerance: ± 0.1)

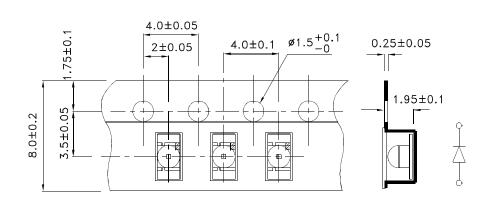


### **Reel Dimension**



**Tape Dimensions** (Units : mm)

TAPE



SPEC NO: DSAA7009 APPROVED: WYNEC

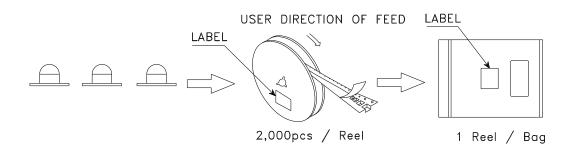
**REV NO: V.14 CHECKED: Allen Liu** 

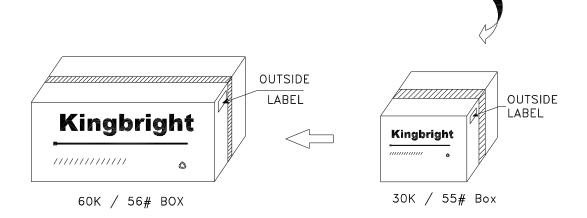
**DATE: DEC/17/2010** DRAWN: D.M.Su

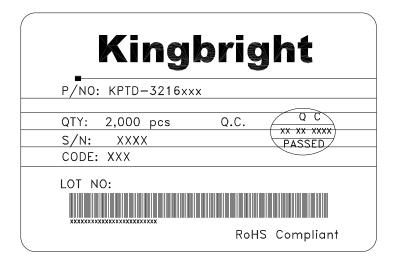
PAGE: 4 OF 5 ERP: 1203002260

## PACKING & LABEL SPECIFICATIONS

#### KPTD-3216QBC-D







SPEC NO: DSAA7009 APPROVED: WYNEC REV NO: V.14 CHECKED: Allen Liu DATE: DEC/17/2010 DRAWN: D.M.Su PAGE: 5 OF 5 ERP: 1203002260