

3.2x1.6mm SMD CHIP LED LAMP

Part Number: KPTL-3216CGCK

Green

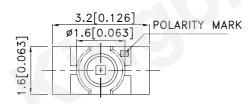
Features

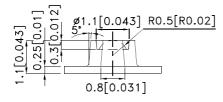
- 3.2mmx1.6mm SMD LED, 1.1mm thickness.
- Low power consumption.
- Ideal for backlight and indicator.
- Package : 2000pcs / reel.
- Moisture sensitivity level : level 3.
- RoHS compliant.

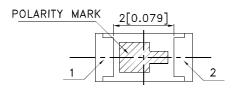
Description

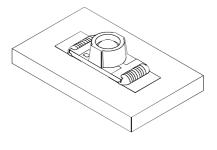
The Green source color devices are made with AlGalnP on GaAs substrate Light Emitting Diode.

Package Dimensions









SPEC NO: DSAF5744

APPROVED: Wynec

- 1. All dimensions are in millimeters (inches).
- 2. Tolerance is ±0.1(0.004") unless otherwise noted.
- 3.The specifications, characteristics and technical data described in the datasheet are subject to change without prior notice.

 4.The device has a single mounting surface. The device must be mounted according to the specifications.

REV NO: V.8B

CHECKED: Allen Liu

DATE: JUL/14/2015 PAGE: 1 OF 5 DRAWN: M.Liu ERP: 1203004562

Selection Guide

Part No.	Emitting Color (Material)	Lens Type	lv (mcd) [2] @ 20mA		Viewing Angle [1]
			Min.	Тур.	201/2
KPTL-3216CGCK	Green (AlGaInP)	Water Clear	55	100	70°

Notes:

- 1. θ 1/2 is the angle from optical centerline where the luminous intensity is 1/2 of the optical peak value.
- 2. Luminous intensity / luminous Flux: +/-15%.
- 3. Luminous intensity value is traceable to the CIE127-2007 compliant national standards.

Electrical / Optical Characteristics at TA=25°C

Symbol	Parameter	Emitting Color	Тур.	Max.	Units	Test Conditions
λpeak	Peak Wavelength	Green	574		nm	IF=20mA
λD [1]	Dominant Wavelength	Green	570		nm	IF=20mA
Δλ1/2	Spectral Line Half-width	Green	20		nm	IF=20mA
С	Capacitance	Green	15		pF	VF=0V;f=1MHz
VF [2]	Forward Voltage	Green	2.1	2.5	V	IF=20mA
lr	Reverse Current	Green		10	uA	V _R =5V

Notes:

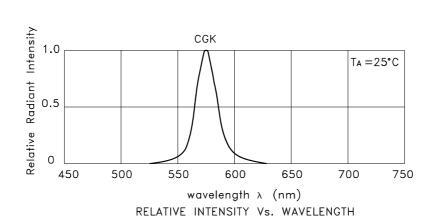
- Wavelength: +/-1nm.
 Forward Voltage: +/-0.1V.
- 3. Wavelength value is traceable to the CIE127-2007 compliant national standards.
- 4. Excess driving current and / or operating temperature higher than recommended conditions may result in severe light degradation or premature failure.

Absolute Maximum Ratings at TA=25°C

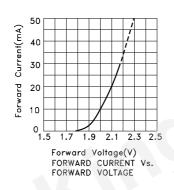
Parameter	Values	Units	
Power dissipation	75	mW	
DC Forward Current	30	mA	
Peak Forward Current [1]	150	mA	
Reverse Voltage	5	V	
Operating Temperature	-40°C To +85°C		
Storage Temperature	-40°C To +85°C		

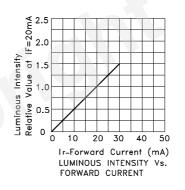
Note: 1. 1/10 Duty Cycle, 0.1ms Pulse Width.

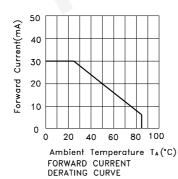
SPEC NO: DSAF5744 **REV NO: V.8B** DATE: JUL/14/2015 PAGE: 2 OF 5 APPROVED: Wynec DRAWN: M.Liu ERP: 1203004562 **CHECKED: Allen Liu**

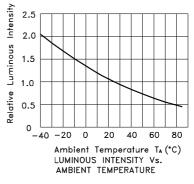


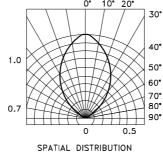
Green KPTL-3216CGCK











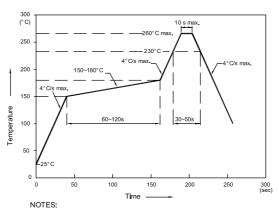
 SPEC NO: DSAF5744
 REV NO: V.8B
 DATE: JUL/14/2015
 PAGE: 3 OF 5

 APPROVED: Wynec
 CHECKED: Allen Liu
 DRAWN: M.Liu
 ERP: 1203004562

KPTL-3216CGCK

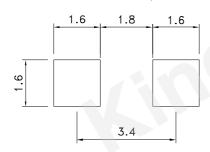
Reflow soldering is recommended and the soldering profile is shown below. Other soldering methods are not recommended as they might cause damage to the product.

Reflow Soldering Profile For Lead-free SMT Process.



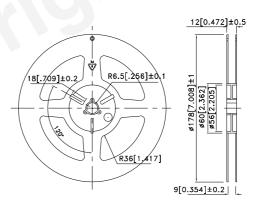
- 1.We recommend the reflow temperature 245°C(+/-5°C).The maximum soldering temperature should be limited to 260°C.
- 2.Don't cause stress to the epoxy resin while it is exposed
- to high temperature.
 3.Number of reflow process shall be 2 times or less.

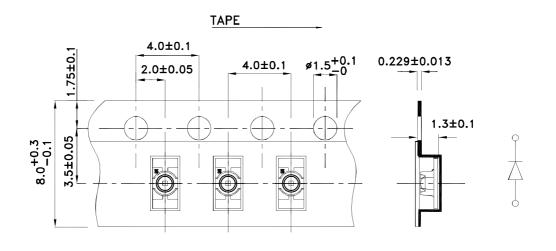
Recommended Soldering Pattern (Units: mm; Tolerance: ± 0.1)



Tape Dimensions (Units : mm)

Reel Dimension



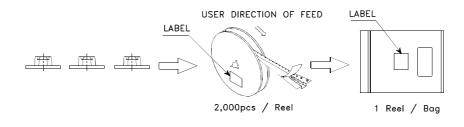


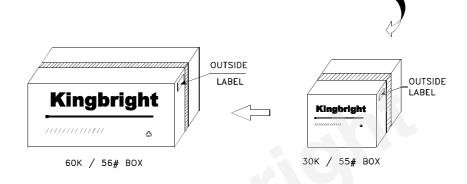
SPEC NO: DSAF5744 REV NO: V.8B DATE: JUL/14/
APPROVED: Wynec CHECKED: Allen Liu DRAWN: M.Liu


DATE: JUL/14/2015 PAGE: 4 OF 5
DRAWN: M.Liu ERP: 1203004562

PACKING & LABEL SPECIFICATIONS

KPTL-3216CGCK







Terms and conditions for the usage of this document

- 1. The information included in this document reflects representative usage scenarios and is intended for technical reference only.
- 2. The part number, type, and specifications mentioned in this document are subject to future change and improvement without notice. Before production usage customer should refer to the latest datasheet for the updated specifications.
- 3. When using the products referenced in this document, please make sure the product is being operated within the environmental and electrical limits specified in the datasheet. If customer usage exceeds the specified limits, Kingbright will not be responsible for any subsequent issues.
- 4. The information in this document applies to typical usage in consumer electronics applications. If customer's application has special reliability requirements or have life-threatening liabilities, such as automotive or medical usage, please consult with Kingbright representative for further assistance.
- 5. The contents and information of this document may not be reproduced or re-transmitted without permission by Kingbright.
- 6. All design applications should refer to Kingbright application notes available at http://www.kingbright.com/application_notes

 SPEC NO: DSAF5744
 REV NO: V.8B
 DATE: JUL/14/2015
 PAGE: 5 OF 5

 APPROVED: Wynec
 CHECKED: Allen Liu
 DRAWN: M.Liu
 ERP: 1203004562