

# 514 SERIES PANEL INDICATOR LED



#### **FEATURES**

- Ø12.7mm (1/2") mounting
- · Nickel plated brass housing
- Sealed to IP67 weatherproof
- Coloured diffused lens
- Internal potting
- · Reverse protection diode fitted in all voltage models
- · Range of LED colour options
- · Range of voltage options

#### **BENEFITS**

- · Standard industrial mounting size
- · Suitable for industrial applications
- · Suitable for external applications
- · Diffused lens gives wide viewing angle
- Suitable for high vibration applications
- · Protects against wrong polarity installation (voltage models)
- · Suitable for status panel indication
- · Manufactured with internal resistor
- · Outstanding reliability
- Vandal resistant

Marl Part Number	LED Colour	Typical Voltage Vopr	Typical Current DC lopr	Max. Reverse Voltage	Typical LED Luminous Intensity	Typical LED Wavelength λp	Operating Temp Topr *	Storage Temp Tstg
514-102-04	Red 660nm	1.85 **	20	5	500	660	-40 to +85	-40 to +85
514-102-21	Red 660nm	12	20	1000	500	660	-40 to +85	-40 to +85
514-105-21	Red 625nm	12	19	1000	95	625	-40 to +85	-40 to +85
514-111-21	Yellow	12	19	1000	45	590	-40 to +85	-40 to +85
514-114-21	Green	12	19	1000	45	565	-40 to +85	-40 to +85
514-102-23	Red 660nm	24-28	16-20	1000	400-500	660	-40 to +85	-40 to +85
514-105-23	Red 625nm	24-28	14-17	1000	60-80	625	-40 to +85	-40 to +85
514-111-23	Yellow	24-28	17-21	1000	35-50	590	-40 to +85	-40 to +85
514-114-23	Green	24-28	16-19	1000	35-40	565	-40 to +85	-40 to +85
		Vdc	mA	Vdc	mcd	nm	°C	°C

#### OPTIONAL FLYING LEAD TERMINATORS

Marl Part No Suffix	Wire Length	Wire Colour	No/Diameter of Conductors	Diameter of Insulation	Wire Specification
514-501-04 <b>-15</b>	150mm	Red - Anode	19/0.16mm	1.2mm	Type 44, 22 Gauge High Performance Wire
514-501-04 <b>-19</b>	1000mm	Black - Cathode			

# NOTES

Additional LED Colours, Voltage Options and Flying Lead lengths available for semi-custom projects. Please contact our Sales Team. All LED components are supplied in anti-static packaging.

To order please contact us on +44 (0) 1229 582 430

F +44 (0) 1229 585 155 | E sales@marl.co.uk | www.leds.co.uk









<sup>\*</sup> For operating temperature derating graphs, please refer to sheet 2.

<sup>\*\*</sup> These are Current models and the voltage shown is Vf at 20mA, not Vopr. Additionally, there is no reverse protection diode in Current models.



# 514 SERIES PANEL INDICATOR LED

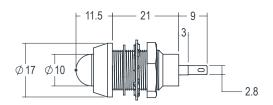
#### **TECHNICAL CHARACTERISTICS**

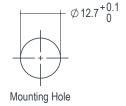
Series	Max. Power Dissipation	Panel Cutout	Nut Mounting Torque	Min. Mounting Centres	Min Max. Panel Thickness
514	1000	12.7	1.0	19.5	1.5 - 8.0
	mW	mm	Nm	mm	mm

#### **TECHNICAL DRAWING**

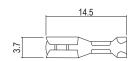
#### Weight (g): 22.2

Dimensions in mm (typical). Not to scale. Mounting hole to be clean and burr free. Anode termination denoted by red sleeve.



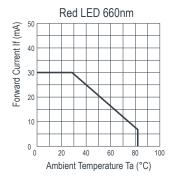


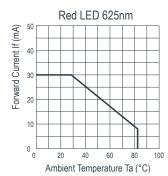
# **PUSH ON CONNECTOR**

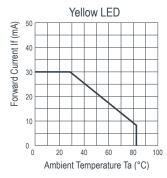


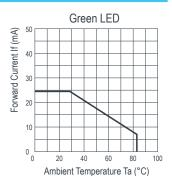
925-000-00 is brass tin plated - for use with 514 series lamps. Dimensions in mm (typical). Not to scale.

#### **DE-RATING GRAPHS**









#### **MATERIALS**

Body Nickel Plated Brass Nickel Plated Brass Nut Panel Seal Viton Lens Polycarbonate Black Polyurethane Encapsulation Lock Washer Spring Steel

Termination Silver Flash Coated Brass

# **DESIGN CONSIDERATIONS**

#### Electro-Static Discharge (ESD)

Build up of electro-static discharge occurs in many situations involving people moving and handling products. The range of possible situations is very diverse but voltage levels as high as several thousand volts can and do arise in many individual situations. When an operator charged up to these levels handles a static sensitive device, there is a very probable likelihood that the device will be irreversibly damaged. It is essential that precautions are taken at all stages during manufacture and assembly of these products. Although LEDs were never considered to be static sensitive

devices, changes in manufacturing technology and materials used to produce higher intensity products over a large range of the wavelength spectrum have changed this. Marl has an approved system of ESD control from goods in, through production and into final packing and despatch. Marl recommend all users of LED based products follow the guidelines of BS 100015.

# Voltage, Current and Temperature

The forward voltage / current value of an LED is dependent upon the ambient temperature of the environment in which it is operated. Therefore, care must be taken to operate the LED at the correct voltage / current values, depending upon the ambient temperature.

Marl should be contacted if the device is to be operated outside the temperature range specified. Marl accept no liability for any product that is operated outside the stated voltage or temperature range.

To order please contact us on +44 (0) 1229 582 430 F +44 (0) 1229 585 155 | E sales@marl.co.uk | www.leds.co.uk

0.05480



