SIEMENS

Data sheet

3RT2018-1AH02



CONTACTOR, AC-3, 7.5KW/400V, 1NC, AC 48V, 50/60 HZ, 3-POLE, SZ S00 SCREW TERMINAL

product brand name	_	SIRIUS
Product designation		3RT2 contactor
General technical data:		
Insulation voltage		
Rated value	V	690
Degree of pollution		3
Surge voltage resistance Rated value	kV	6
Mechanical service life (switching cycles)		
 of the contactor typical 		30 000 000
 of the contactor with added electronics- 		5 000 000
compatible auxiliary switch block typical		
 of the contactor with added auxiliary switch 		10 000 000
block typical		
Thermal short-time current restricted to 10 s	А	128
Protection class IP		
• on the front		IP20
• of the terminal		IP20
Equipment marking		
• acc. to DIN EN 61346-2		Q
• acc. to DIN EN 81346-2		Q
Main circuit:		
Number of poles for main current circuit		3
Number of NC contacts for main contacts		0
Number of NO contacts for main contacts		3
Operating voltage		

 at AC-3 Rated value maximum 	V	690
Operating current		
• at AC-1		
— at 400 V at ambient temperature 40 °C Rated value	А	22
— up to 690 V at ambient temperature 40 °C Rated value	А	22
— up to 690 V at ambient temperature 60 °C Rated value	А	20
at AC-2 at 400 V Rated value	А	16
• at AC-3	~	
— at 400 V Rated value	А	16
— at 500 V Rated value	A	12.4
— at 690 V Rated value	A	8.9
at AC-4 at 400 V Rated value	A	11.5
Operating current with 1 current path		
• at DC-1		
— at 24 V Rated value	А	20
— at 110 V Rated value	А	2.1
— at 220 V Rated value	А	0.8
— at 440 V Rated value	А	0.6
— at 600 V Rated value	А	0.6
• at DC-3 at DC-5		
— at 24 V Rated value	А	20
— at 110 V Rated value	А	0.1
Operating current with 2 current paths in series		
• at DC-1		
— at 24 V Rated value	А	20
— at 110 V Rated value	А	12
— at 220 V Rated value	А	1.6
— at 440 V Rated value	А	0.8
— at 600 V Rated value	А	0.7
● at DC-3 at DC-5		
— at 110 V Rated value	А	0.35
— at 24 V Rated value	А	20
Operating current with 3 current paths in series		
• at DC-1		
— at 24 V Rated value	А	20
— at 110 V Rated value	А	20
— at 220 V Rated value	А	20
— at 440 V Rated value	А	1.3
— at 600 V Rated value	А	1

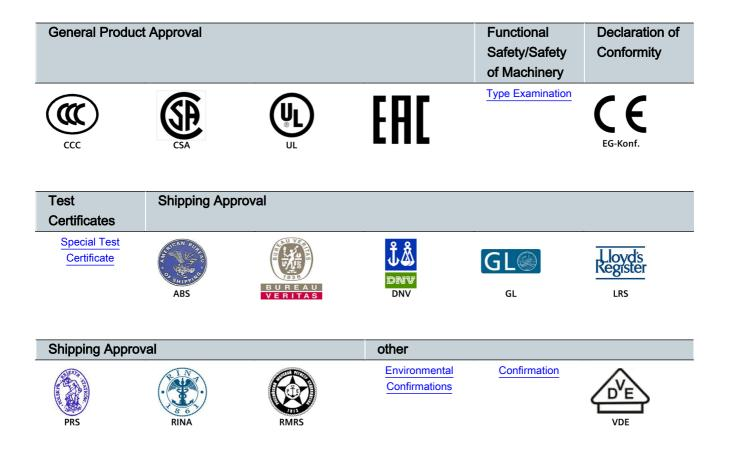
• at DC-3 at DC-5		
— at 110 V Rated value	А	20
— at 220 V Rated value	А	1.5
— at 24 V Rated value	А	20
— at 440 V Rated value	А	0.2
— at 600 V Rated value	А	0.2
Operating power		
 at AC-1 at 400 V Rated value 	kW	13
 at AC-2 at 400 V Rated value 	kW	7.5
• at AC-4 at 400 V Rated value	kW	5.5
Operating power		
• at AC-1		
— at 230 V at 60 °C Rated value	kW	7.5
— at 230 V Rated value	kW	7.5
— at 400 V at 60 °C Rated value	kW	13
— at 690 V at 60 °C Rated value	kW	22
— at 690 V Rated value	kW	22
• at AC-3		
— at 230 V Rated value	kW	4
— at 400 V Rated value	kW	7.5
— at 690 V Rated value	kW	7.5
Operating power for \geq 200000 operating cycles at AC-4	_	
• at 400 V Rated value	kW	2.5
• at 690 V Rated value	kW	3.5
Operating frequency	-	
• at AC-3 maximum	1/h	750
Control circuit/ Control:		
Type of voltage of the control supply voltage		AC
Control supply voltage with AC		49
• at 50 Hz Rated value	V	48
• at 60 Hz Rated value	V	48
Operating range factor control supply voltage rated value of the magnet coil with AC		
• at 50 Hz		0.8 1.1
• at 60 Hz		0.85 1.1
- al 00112		0.00 1.1
Auxiliary circuit:		
Number of NC contacts		
 for auxiliary contacts 		
— instantaneous contact		1
Number of NO contacts		

 for auxiliary contacts 		
— instantaneous contact		0
Product expansion Auxiliary switch	_	Yes
Operating current at AC-15	-	
• at 230 V Rated value	А	10
• at 400 V Rated value	А	3
• at 690 V Rated value	А	1
Operating current		
• at DC-12 at 125 V Rated value	А	2
• at DC-12 at 220 V Rated value	А	1
• at DC-12 at 600 V Rated value	А	0.15
• at DC-13 at 125 V Rated value	А	0.9
• at DC-13 at 220 V Rated value	А	0.3
• at DC-13 at 600 V Rated value	А	0.1
Operating current		
• at DC-12		
— at 60 V Rated value	А	6
— at 110 V Rated value	А	3
• at DC-13		
— at 24 V Rated value	А	10
— at 60 V Rated value	А	2
— at 110 V Rated value	А	1
Contact reliability of the auxiliary contacts	_	1 faulty switching per 100 million (17 V, 1 mA)
L/CSA ratings:		
Full-load current (FLA) for three-phase AC motor		
• at 480 V Rated value	А	14
• at 600 V Rated value	А	11
yielded mechanical performance [hp]		
 for single-phase AC motor at 110/120 V Rated value 	metric hp	1
 for single-phase AC motor at 230 V Rated value 	metric hp	2
 for three-phase AC motor at 200/208 V Rated value 	metric hp	3
 for three-phase AC motor at 220/230 V Rated value 	metric hp	5
 for three-phase AC motor at 460/480 V Rated value 	metric hp	10
 for three-phase AC motor at 575/600 V Rated value 	metric hp	10
Value		

Short-circuit:

Design of the fuse link		
 for short-circuit protection of the main circuit 		
— with type of assignment 1 required		gL/gG LV HRC 3NA, DIAZED 5SB, NEOZED 5SE: 35 A
— with type of assignment 2 required		gL/gG LV HRC 3NA, DIAZED 5SB, NEOZED 5SE: 20 A
 for short-circuit protection of the auxiliary switch required 		fuse gL/gG: 10 A
nstallation/ mounting/ dimensions:		
mounting position		+/-180° rotation possible on vertical mounting surface; can be tilted forward and backward by +/- 22.5° on vertical mounting surface
Mounting type	_	screw and snap-on mounting onto 35 mm standard mounting rail according to DIN EN 50022
Side-by-side mounting		Yes
Height	mm	57.5
Width	mm	45
Depth	mm	73
Required spacing		
 with side-by-side mounting 		
— forwards	mm	0
— Backwards	mm	0
— upwards	mm	0
— downwards	mm	0
— at the side	mm	0
 for grounded parts 		
— forwards	mm	0
— Backwards	mm	0
— upwards	mm	0
— at the side	mm	6
— downwards	mm	0
• for live parts		
— forwards	mm	0
— Backwards	mm	0
— upwards	mm	0
— downwards	mm	0
— at the side	mm	6
Connections/ Terminals:		
Type of electrical connection		screw type terminals
for main current circuit		screw-type terminals
 for auxiliary and control current circuit 		screw-type terminals

	2x (0,5 1,5 mm²), 2x (0,75 2,5 mm²), 2x 4 mm²
	2x (0.5 1.5 mm²), 2x (0.75 2.5 mm²)
	2x (20 16), 2x (18 14), 2x 12
	2x (0,5 1,5 mm²), 2x (0,75 2,5 mm²), 2x 4 mm²
	2x (0.5 1.5 mm²), 2x (0.75 2.5 mm²)
	2x (20 16), 2x (18 14), 2x 12
-	
V·A	37
V·A	43
	1 000 000
%	40
%	73
FIT	100
	Yes
У	20
	finger-safe
	S00
m	2 000
	-25 +60
°C	-55 +80
	V·A % % FIT y



Further information

Information- and Downloadcenter (Catalogs, Brochures,...) http://www.siemens.com/industrial-controls/catalogs

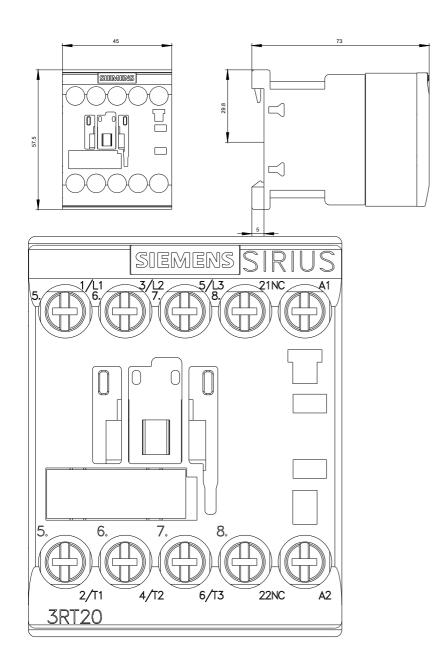
Industry Mall (Online ordering system) http://www.siemens.com/industrymall

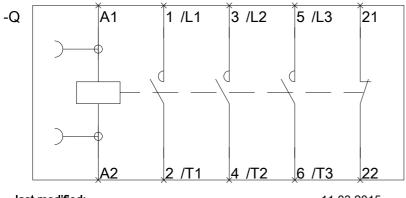
Cax online generator

http://support.automation.siemens.com/WW/CAXorder/default.aspx?lang=en&mlfb=3RT20181AH02

Service&Support (Manuals, Certificates, Characteristics, FAQs,...) http://support.automation.siemens.com/WW/view/en/3RT20181AH02/all

Image database (product images, 2D dimension drawings, 3D models, device circuit diagrams, EPLAN macros, ...) http://www.automation.siemens.com/bilddb/cax_de.aspx?mlfb=3RT20181AH02&lang=en





last modified:

11.03.2015