[CZ] Montážní návod [DE] Montageanleitung [DK] Monteringsvejledning

[EE] Paigaldusjuhend [FI] Asennusohje

[FR] Notice de montage [HU] Szerelési útmutató

[IT] Istuzioni di montaggio

[LT] Montavimo Instrukcijos[LV] Instalacijas instrukcija

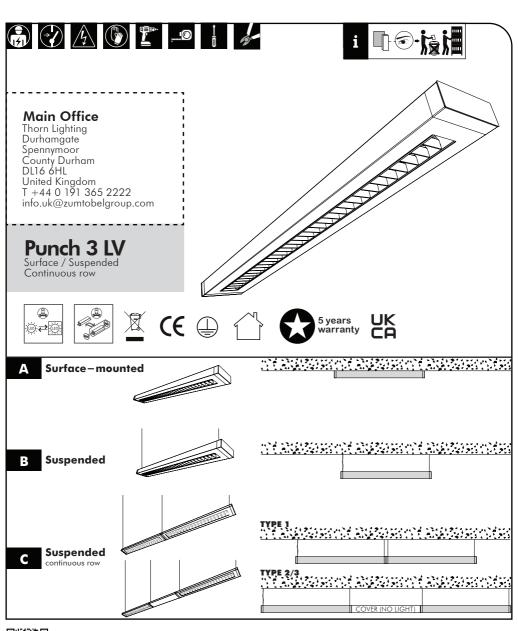
[NO] Monteringsanvisning [PL] Instrukcja montażu

Инструкция по монтажу

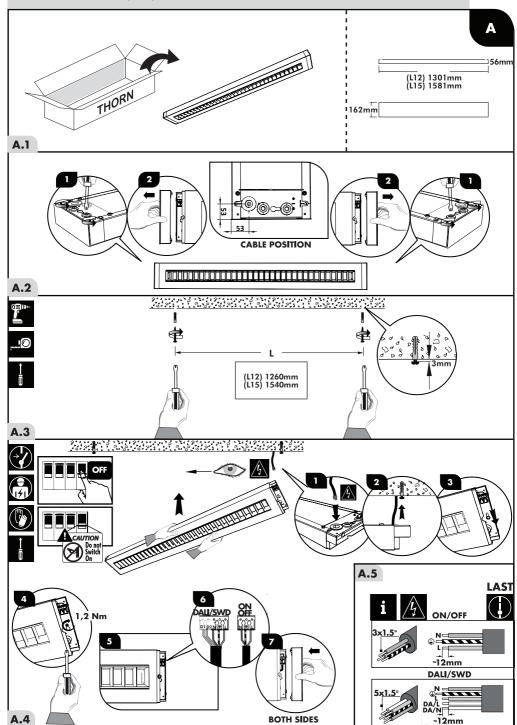
[SE] Installationsanvisning [UK] Installation Instructions

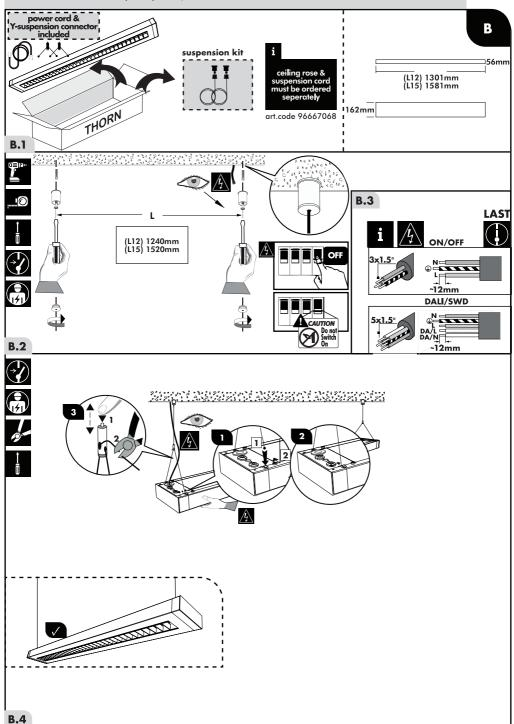
[RU]

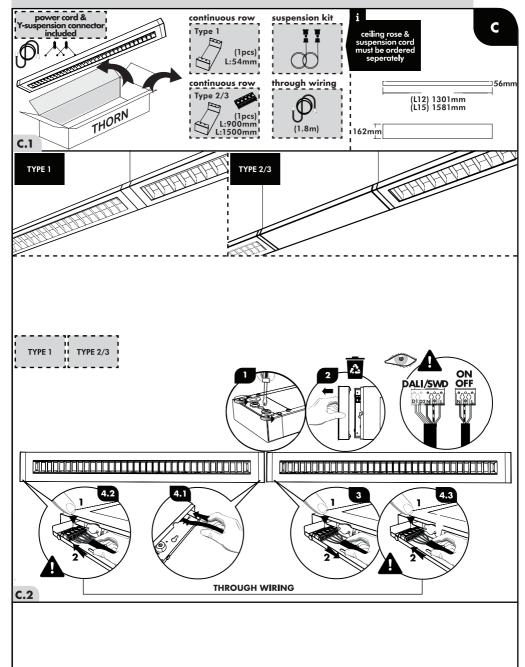
THORN

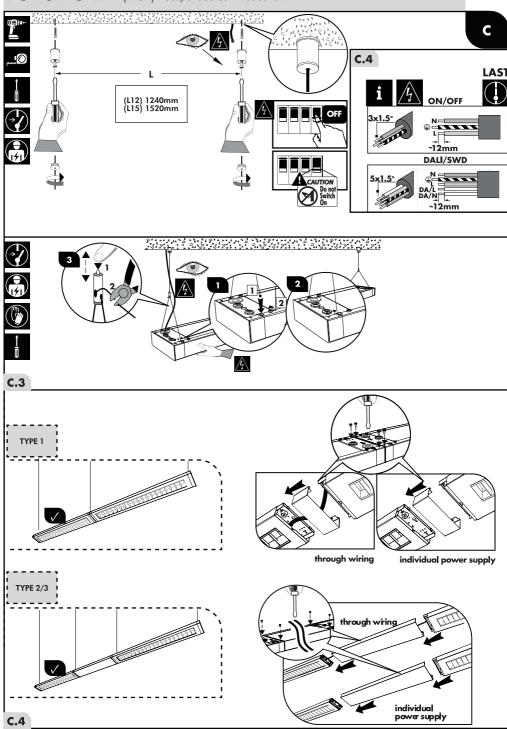






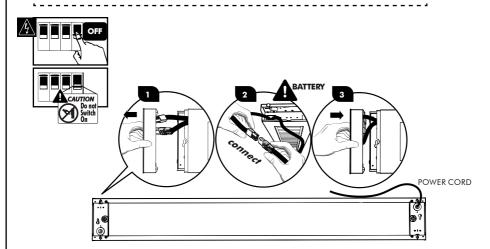


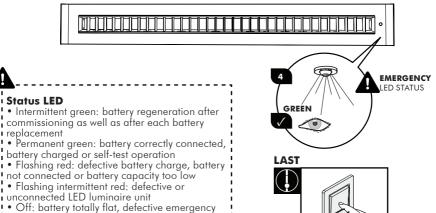






After the installation steps and commissioning of the luminaire according your mounting type (MSC) or (MSP), the steps below are only for version with Emergency kit





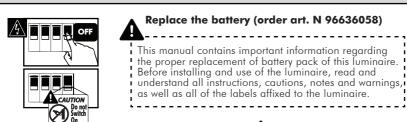


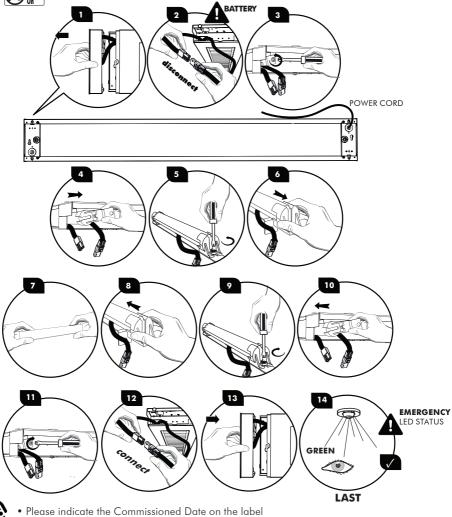
• Please indicate the Commissioned Date on the label

lighting unit or in emergency operation

ver01rev3/35012023







High Temp. LFP Battery Installation date:

1 2 3 4 5 6 7 8 9 10 11 12 2021 2022 2023 2024 2025 2026 2027



LiFePO4 3.2V - 4.5 Ah - 14.4Wh